



WE ARE COFFEE





### **Brewing Happiness Together**

Our mission is to provide a one-stop shop for all the Brewing needs by providing utmost significance to Quality Products & exemplary Customer Service

Headquartered out of Dubai, Brewing Gadgets had the humble beginning in 2011. We have strived to offer the finest coffee brewing gadgets to extract that perfect shot of coffee. Our solutions encompass a wide range of products and brands – espresso machines, grinders, barista tools, brewing contraptions and other accessories.

### **Early Days**

Our founder, fourth generation of a family in the Coffee business started his career as a Barista and went on to win the India Barista Championship in 2006. In the later years, he served as a Jury in the esteemed UAE and India Barista Championships. With technical and practical knowledge of day-to-day Café business operations, he soon realized the need for a centralized solution to help customers experience the third wave in the Coffee world. That was our Aha!! moment and the birth of Brewing Gadgets.

#### Our Business Model

In three words, Brewing Gadgets is "Big On Service". We pride ourselves in being one of the most innovative companies in the Middle East and Asia Pacific world of Coffee. All this with a hallmark of excellence in quality and customer service.

- When it comes to quality, we treat our products like "Rocket Science" and deliver only the best. Our suppliers too believe and contribute equally to this motto
- As the distributors of most renowned brands in the market, we have a competitive edge in providing the latest models and the best pricing to our customers
- Our consultants come with rich industry expertise to facilitate the unique requirements of every customer
  - We strive to provide our customers with a commendable service both pre and post-sales
    - We partially apportion our revenue for several charitable works

It is this attention to details and pool of knowledge that has seen our existing clients coming back to us for more and with a growing list of new customers coming into our fold.

#### A Big Thanks

We have grown our team with the addition of our new office in India and will continue to serve the community with utmost care and honesty. We thank our customers and partners for their continued trust and business with us. Last but not the least, a big shout out to the BG team for all their hard work and dedication.

We are just a call away for all your Brewing needs. Happy Brewing!!

### **Brewing Gadgets Team**





### TABLE OF CONTENT



Brand Names	Page No.
Animo	2
Baratza	3
Blendtec	4
Blupura	5
Bohara	6
Brood	7
BWT	8-10
Cino	11
Compak	12
Conti	
Eureka 1920	14-15
Eureka ORO	16
Eversys	
Faema	
Flair Espresso	
Hey Café	
Johny	
Krome	
La Marzocco	
Lightells	
Mahlkonig	
Marco	
Moccamaster	
Modbar	
Morning	
Okka	
Scotsman	
Nuova Simonelli	
Profitec	
Puqpress	
ROEST	46
Sinar	
Slayer	48-49
Victoria Arduino	
Vitrifigo	53
Waring	54
WPM	55
Xylem	56
9Barista	57
Able Brewing	58
Acaia	59-60
Acme	61
Aeropress	62
Agratronix	
Arab Dalla	
Barista Hustle	65
Barista Space	
Bellman	
Bialetti	

Brand Names	Page No.
Bonavita	-
Brewista	
Cafelat	
Cafetto	
CDN	
Chemex	
Comandate	
Cuptimo	
Difluid	
Duralex	
Ecotact	
Espazzola	
Espresso parts	
Fellow	
Filtropa	
Gene Café	
Goat Story	
Handy Brew	
Hanna	
Hario	
IMS	
iSi	
Kalita	
Kamel	
Kruve	
Le Du Café	
Libbey	
MHW 3 Bomber	
Notneutral	
Nucleus	
Origami	
Palo	
Peak Water	
Precise	
Pullman	
Rekrow	
Rhino Coffee Gear	
SCA	
Sibarist	
Soy	
STC	
Subminimal	
The Force Tamper	
Timemore	
Toddy	
Tricolate	
VST	
Yama	
1 at 11 a	14/



### VNIWO





### ANIMO CB 1X10 WITH WATER-R

#### ID: 1005403

Type: Round filter
Type of coffee: Filter coffee
Water connection: Yes
Capacity per hour: 60 liters /
480 cups
Number of containers: 1
Container capacity: 10 liter

Weight: 30,00 kg



### ANIMO CB 1X10 WITH WATER-L

#### ID: 1005404

Type: Round filter
Type of coffee: Filter coffee
Water connection: Yes
Capacity per hour: 60 liters /
480 cups
Number of containers: 1
Container capacity: 10 liter
Weight: 30,00 kg



### ANIMO CB 2X10 WITH WATER

#### ID: 1005402

Boiler content: 5.6 I
Connection value: 3 N ~ 380-415V\
n 6275 W, 50-60 Hz
Dimensions (WxD (xD1) x H):
980×470 (330) x790
Tap height: 185 mm
Storage temperature:
approx. 80-85 ° C



### **ANIMO**

# COFFEE MACHINES CNE-BEVERAGE CONTAINER 10E

### ID: 1005365

Weight: 7.3 kg Capacity: 10 liter Dimensions (WxDxH mm): 307 x 307 x 427 Voltage: 230 V Wattage: 100 W



### **ANIMO**

# BASKET FILTER PAPER FOR CB10 - 500 SHEETS

#### ID: 1116

Size: 152/457 mm
Sheets: 500
Animo supplies basket filter and round filter paper for all its coffee machines. Environmentally friendly filter paper ensures an aroma-rich coffee.



## BARATZA





# BARATZA ENCORE ESP BLACK & WHITE

BLACK ID: 495-ESP-BLACK WHITE ID: 495-ESP-WHITE

Dimensions (cm): 13W x 15D x 34H
Power: 220-240VAC 50/60Hz 0.5A
Speed to Grind: 1.3g/sec (Setting
10) – 2.2g/sec (Setting 30)
No Load Burr Speed: 550RPM
Bean Hopper Capacity:
300g (10.6oz)

Grounds Bin Capacity: 120g (4.2oz) Burrs: 40mm Conical Steel (M2)



BARATZA FORTE BG

#### ID: 1086-230V

54mm: Flat Steel
Dimensions (cm): 13Wx36Hx18D
Weight: 13 lbs. (6 kg)
Bean Hopper Capacity: 10 oz (300400 g), depending on size & density
of bean

Grounds Bin Capacity: 6 oz. (170 g) Power Rating: 220-240VAC 50/60 Hz, 130W, class I Designed & Engineered Seattle WA



### BARATZA FORTE AP

ID: 1085-230V

Speed To Grind : Espresso 2g/sec— Press 3.5 to 3.7g/sec Burrs : 54 mm ceramic burrs by Ditting

Bean Hopper Capacity: 10 oz (300-

400 g)

Grounds Bin Capacity: 6 oz. (170 g)
Weight: 13 lbs. (6 kg)
Dimensions(cm): 13Wx36Hx18D
Power Rating: 220-240VAC 50/60
Hz, 130W, class I
No Load Burr Speed: 1950 RPM



### BARATZA SETTE 270WI

ID: 11270Wi-230V

Speed To Grind: Espresso 3.5g/ sec—Manual Brewing 5.5g/sec Burrs: 40 mm Steel by Etzinger Bean Hopper Capacity: 10 oz (300-400 g)

Grounds Bin Capacity : 5.5 oz (160g) Weight : 7lbs (3.2 kg) Dimensions(cm) : 13W x 40H x 24D

Power Rating : 220-240VAC 50/60Hz 0.5A



### **Oblendtec**.









### **BLENDTEC**

### CONNOISSEUR PKG 825

#### ID: MBT10000

MOTOR: 3.8 peak horsepower, 220V available

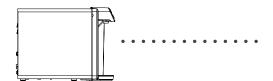
INTERFACE: LCD display, push-button controls

SOUND ENCLOSURE: Reduces noise for quieter blending

PROGRAM CYCLES: 30 preprogrammed cycles, New for 2018 - USB port for added programmability, create custom or update included blend cycles via Blendtec's Blend WizardTM online

USAGE: Recommended daily blends: 150+

DIMENSIONS: H: 18.7" (47.5 cm) D: 9.0" (22.9 cm) W: 9.0" (22.9 cm) WEIGHT: 16.8 lbs (7.6 kg)









### **BLUPURA**

### REBEL SUPER HOT 30 FIZZ

BLACK ID: MM-730-BLK-UK WHITE ID: MM-730-WHT-UK

Capacity: 30LPH Cold, 8LPH Hot Dimension (mm): 264Wx576Dx430H

Weight: 24.8 kg

Dispensing area: 305 mm Portion control : NA

Temperature of hot water: 960C+/-2% Temperature of cold water: 50C – 120C Water Type: Ambient, hot, cold &

sparkling

Cooling Technology: Ice Bank - Single

stainless steel coil Cooling: Forced Ventilation Refrigerant Gas: R290

Professional carbonation pump:

Membrane

Power supply: 230V-50Hz Power consumption: 1,320W Max. absorption: 6A

### **BLUPURA**

### **REBEL 30 FIZZ**

BLACK ID: MD-630-BLK-G WHITE ID: MD-630-WHT-G

Capacity: 30LPH Cold
Dimension (mm): 264W x 576D x 430H
Weight: 21.8 kg
Dispensing area: 305 mm
Portion control: Optional
Temperature of cold water: 50C – 120C
Water Type: Ambient, cold, medium
sparkling & sparkling
Cooling Technology: Ice Bank – Single
stainless-steel coil
Cooling: Forced Ventilation
Refrigerant Gas: R290
Professional carbonation pump:

Membrane Power supply: 230V-50Hz Power consumption: 320W Max. absorption: 1.70A











### **BOHARA**

### ELECTRIC CATERING URN 10L

#### ID: 6202/24/10

Power @230v: 3000W Immediate Draw Off:10L Dimensions(WxDxHmm): 310 x 250 x 475 Tap To Counter(mm): 100 Packed Net Weight(Kgs): 3.8 Rigid Side Handles Riveted Silicone Covered Lid Handle Auto Dry Boil Cut-Off with Manual Reset Heavy Duty Tap Indicator Lamps Thermostat Control Fast Heating Element

### **BOHARA**

### ELECTRIC CATERING URN 20L

### ID: 6202/30/20

Power @230v: 3000W
Immediate Draw Off: 20L
Dimensions(WxDxHmm): 370 x 310 x 555
Tap To Counter(mm): 100
Packed Net Weight(Kgs): 4.9
Rigid Side Handles
Riveted Silicone Covered Lid Handle
Auto Dry Boil Cut-Off with Manual Reset
Heavy Duty Tap
Indicator Lamps
Thermostat Control
Fast Heating Element





### **BOHARA**

### ELECTRIC CATERING URN 30L

### ID: 6202/30/30

Power @230v: 3000W Immediate Draw Off: 30L

Dimensions(WxDxHmm): 370 x 310 x 700

Tap To Counter(mm): 100 Packed Net Weight(Kgs): 5.4 Rigid Side Handles

Riveted Silicone Covered Lid Handle Auto Dry Boil Cut-Off with Manual Reset

Heavy Duty Tap Indicator Lamps Thermostat Control Fast Heating Element









### BROOD DRNX DUO - NITRO DISPENSER DOUBLE TAP

### ID: NV2PXDRNX FUNCTION: COLD NITRO & COLD STILL

POWER SUPPLY: 200 240 V / 50 HZ
PHASE: 1
AMPS: 1.8A
DIMENSIONS W/H/D: 11.75 / 14.75 / 19 IN
WEIGHT: 36.74 Kg
DISPENSING CAPACITY: 62 L/HOUR
COFFEE TEMPERATURE AT TAP: 36°F +/- 3°F
INTERNAL TUBING CAPACITY: 20 OZ
PRESSURE AT TAP: 34 PSI

Meet the world's fastest nitro infusion system. Engineered with the same advanced cooling technology as our tankless DRNX machine, DRNX DUO is outfitted with two taps instead of one to cut your service time in half.









### **BWT**

### BESTAQUA 16 ROC COFFEE

#### ID: 125255111

High permeate capacity of 120 - 180 l/h (depending on the model). High salt retaining rate of > 97%. High permeate yield of up to 50%. Adjustable and monitored output quality avoids corrosion risk. Very compact and service-friendly. Simple filter replacement without using tools.



### **BWT**

### BESTAQUA 14 ROC COFFEE

#### ID: RS82M01A00

Innovation of the Year 2019, sets completely new standards for optimising drinking water for the production of coffee, coffee specialities and other hot drinks.



#### **BWT**

### BESTPROTECT M SET & CARTRIDGE

#### Bestprotect M Cartridge ID: 125501405 + HEAD

The BWT bestprotect filtration solution, using BWT's advanced technology, provides excellent protection for the equipment used to produce hot drinks in the food service sector



### **BWT**

### BESTPROTECT XL SET & CARTRIDGE

#### Bestprotect XL Cartridge ID: FS28N00A00 + HEAD

It is specially designed to achieve an optimum pH value and an excellent water mineral balance – both crucial factors in great-tasting coffee and espresso. BWT bestprotect is extremely effective against limescale and gypsum residues.



### **BWT**

### BESTMAX PREMIUM XL SET & CARTRIDGE

### Bestmax Premium XL Cartridge ID: FS2AP00A00 + HEAD

PREMIUM taste in cup and mug Well-balanced mineralisation in favour of magnesium Highest efficiency with 5-way filtration

Including filtration of the bypass water



### **BWT**

### BESTMIN M SET & CARTRIDGE

### Bestmin Cartridge ID: FS24M10A00 + HEAD

The balanced combination of natural minerals in the BWT bestmin filter adds the correct level of minerals to the water used in the food service sector, achieving an optimum brewing and full-taste experience for hot and cold drinks.









### **BWT**

### BESTTASTE 10 SET & CARTRIDGE

### Besttaste 10 Cartridge ID: 125501409 + HEAD

Clear, pleasant-tasting water is essential in the gastronomy and vending sectors. Even if the local mains water contains low levels of calcium or minerals, professionally calibrated water optimisation is both required and essential for filtering out solids and removing any extraneous odours and tastes.



#### **BWT**

### BESTTASTE 15 SET & CARTRIDGE

#### Besttaste 15 Cartridge ID: 125501410 + HEAD

Activated carbon filter system with integrated high-performance prefiltration

Particularly well suited to mains water containing heavy concentrations of solids

and where demand for water is high Perfect for optimising water for use in the gastronomy



#### **BWT**

### BESTTASTE 20 SET & CARTRIDGE

### Besttaste 20 Cartridge ID: 125252022 + HEAD

Integrated high-performance
prefiltration of solids
High filter capacity
High-quality activated carbon
Activated carbon polypropylene
fleece for consistently crystal-clear
water



### **BWT**

### BESTCLEAR SET & CARTRIDGE

### Bestclear Cartridge ID: FS30U00A00 + HEAD

BWT bestclear is a special filter solution designed to achieve outstanding dishwashing results. Today's restaurant and catering guests have high expectations. They attach great importance to quality, service and perfection down to the last detail.



### **BWT**

### BESTCLEAR EXTRA SET & CARTRIDGE

#### Bestclear Extra Cartridge ID: FS30U10A00 + HEAD

BWT bestclear EXTRA filter solutions serve to optimise water for dishwashing technology. Dining guests today attach great importance to quality and service. Restauranteurs and caterers who want to succeed in business must offer perfection down to the last detail.



### **BWT**

### LIMESCALE PAD -BESTSAVE L

### ID: KS12100A00

Usable in all compact coffee and vending machines with built-in water tanks.

Easy to use and reliable.

The very best quality drinks, consistently, every time Safe and effective protection against limescale Less maintenance and descaling required.









### **BWT**

### **BESTHEAD FLEX**

#### ID: FS00Z20A00

Filter head with innovative FLEX connector technology. Fits all BWT water+more filter cartridges. With integrated venting valve For installation anywhere, particularly where space is tight. Extensive FLEX connector technology available, in a range of dimensions.

### **BWT**

### **LIMESCALE PAD**

#### ID: KS12100A00

Simplicity: no installation needed in the water tank All materials used are of foodgrade quality Hygienic protection against bacterial growth Removal of unwanted tastes and smells (e.g. chlorine)





### **BWT**

### **PROTECTOR MINI** 30 µm C/R 1/2"

#### ID: FS00Y89A00

Size(cm): 19.4H x 13.3L

Type: 10000 L

Connection widths: 4 30°C Flow rate: 2 8 Bar Filter grade: 30 µm Nominal pressure: 16 bar Operation pressure 1.5: 16 bar Water temperature 5: 30 °C Ambient temperature 5: 40  $^{\circ}\text{C}$ 









### CINCO PINTA CAPSULE COFFEE MACHINE

**ID: 8150** Power: 1200-1400W

anywhere saving valuable counterspace.

Voltage: 220-240V
Pump: 20Bar
Tank: 650ml
Capsule box: 7pcs
Dimension(mm): 33.7L x 102W x 220H
This compact capsule coffee machine is
effortlessly portable and features a sleek design
and modern smooth lines, allowing it to fit into



### **COMPAK**









WHITE ID: KSD6DM24GSI000000101

### **COMPAK**

### E8 OD GRINDER – 83MM, WITH RED SPEED BURRS

Height: 321 mm Width: 128 mm Depth: 260 mm Weight: 7.2 kg

ELR System (Extremely Low Retention): the perfect inclination of the grinding chamber (15°), combined with dedicated technical solutions, ensures retention close to zero.

New Single Dose hopper with branded wooden lid and revolving metal tab (45 g), designed to best satisfy your unique coffee moments.

Dosing cup, made of stainless steel (45 g), it helps you to easily transfer ground coffee right to your portafilter, all while keeping your workspace.







### **CONTI MONACO**

### NL EVO 1G

The NL EVO is our simple, yet effective model designed for low to mid volume environments when something bespoke and unique is required.

Built around the fundamentals of our CC100 range, the NL EVO is technology packed, built to lastand oers the perfect solution for those special multi-site projects.





### **CONTI MONACO**

### NL EVO 2G

Color available: Black Coffee groups automatic cleaning (after 50 coffees) Power save mode (when not used) 4 programmable doses and 1 continuous does per group Pre-infusion possible on the espresso buttons (1 and 2 cups) Removable basin 2 versions: Espresso (Height under spout: 80 mm) and Tall cup (Height under spout : 148 mm) Copper boiler manufactured under CE regulations Boiler auto refill and protection of the heating element Stainless steel and aluminium body 1 hot water outlet 2 articulated steam outlets (stainless steal)











### **EUREKA 1920**

### MIGNON SPECIALITA 55MM

White ID: EME55B24G20T00000101 Black ID: EME55B24G20T00N00001

Silent Technology
ACE System
Espresso & Brew
All-Purpose Adjustable "Hands-Free"
Fork
Stepless Micrometric Regulation

System (patented by Eureka)



### **EUREKA 1920**

### **ATOM SPECIALTY 65**

#### ID: EAT65E24G70E00000001

Ultra-fast Grind Speed
Prosumer or Commercial Use
Timed Dosing
Anti-static and Anti-clumping
Burrs: 65mm Flat Hardened Steel
Dimensions: H 504mm, W 220mm,
D 227mm
1.2 kg hopper capacity
1310 RPM, 510W Power





### **EUREKA 1920**

### **ATOM SPECIALTY 75**

#### White ID: EAT75E24G40E00000101 Black ID: EAT75E24G40E00000001

Ultra-fast Grind Speed
Prosumer or Commercial Use
Timed Dosing
Anti-static and Anti-clumping
Burrs: 75mm Flat Hardened Steel
Dimensions: H 570mm, W 185mm,
D 227mm
1.4 kg hopper capacity
1400 RPM, 800W Power



### **EUREKA 1920**

### ZENITH 65 E HS BEAN HOPPER

#### ID: 5207.0000

The Eureka Zenith Bean Hopper is also equipped with a plastic closing gate and may effortlessly be unscrewed from the Zenith so you can switch beans each time you want to.

BLOW-UP SYSTEM:

"The mechanism" eliminating the retention with a blow.



### **EUREKA 1920**

### ATOM 75 BEAN HOPPER WITH BLOW-UP SYSTEM

#### BEAN HOPPER ID: 5207.0000 WITH BLOW UP ID: 5207.0000+BLOW

Zero Retention – Designed for specialty coffee, the mechanism action generates an air flow able to keep clean the chamber of grinding, while grinding all the coffee beans, without waste, for a perfect coffee taste.

Fits on the below list: Atom 65, MDX-S, Olympus 75 Neo, Zenith 75 Neo



### **EUREKA 1920**

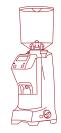
### OLYMPUS 75 E HS BEAN HOPPER

### ID: 5207

Capacity: 1.6 Kg
Material: Plastic
Weight: 455g (approx.)
This Eureka Olympus Hopper is
well geared up to support excessive
volume coffee grinding. This is
likewise the default hopper that
many Eureka commercial grinders
come with.









### EUREKA 1920 SHORT BEAN HOPPER & BLOW-UP SYSTEM

#### SHORT HOPPER ID: 85215.0000 WITH BLOW UP ID: 85215.0000+BLOW

A full 12.7cm shorter than its fullsize counterpart, this hopper shrinks the size of the Olympus 75 down to 48.26cm base to top. Holds 544gm of beans.

### BLOW-UP SYSTEM:

"The mechanism" eliminating the retention with a blow.



### EUREKA 1920 ATOM SPECIALTY 65

#### ID: 5211

A little shorter than the tall hopper.

A little taller than the short hopper.

If you're trying to balance storage capacity and counter clearance, this hopper might be precisely what you're looking for.



### **EUREKA 1920**

### MIGNON SINGLE DOSE HOPPER

#### ID: 2316.1000PLR00

Material: Tritan Hopper with metal revolving tab Capacity: 45 g



### **EUREKA 1920**

### TITANIUM BURR 65MM

#### ID: MAC64ITA-TI CP

Diameter external: 65 mm Thickness: 9 mm Rotation: Right Three holes.



### **EUREKA 1920**

### TITANIUM BURR 75MM

#### ID: MACMYTHOSLOWCP

Diameter external: 75 mm Diameter internal: 37.5 mm Thickness: 9 mm Rotation: Right Three holes













WHITE ID: KSD6DM24GSI000000101

### **EUREKA ORO**

### MIGNON SINGLE DOSE BLACK: "INCLINED" TO ZERO

Height: 321 mm Width: 128 mm Depth: 260 mm Weight: 7.2 kg

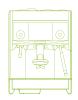
ELR System (Extremely Low Retention): the perfect inclination of the grinding chamber (15°), combined with dedicated technical solutions, ensures retention close to zero.

New Single Dose hopper with branded wooden lid and revolving metal tab (45 g), designed to best

satisfy your unique coffee moments.

Dosing cup, made of stainless steel (45 g), it helps you to easily transfer ground coffee right to your portafilter, all while keeping your workspace.

www.brewinggadgets.com 16



### **E**VERSYS





**EVERSYS** 

### LEGACY L'2M - 1 GRINDER

ID:

1 Grinders (1x1.2kg) Hot Water Espresso Nozzle 1 Milk Type Cold Foam L'line 1PH 230V, 50/60Hz, 10A - UK Socket



**EVERSYS** 

### LEGACY L'2M / CLASSIC

ID: L2-2022

2 Grinders (2x1.2kg)
1.5-Step
Hot Water Left
Double Coffee Outlet
Espresso Nozzle
1 Milk Type
Cold Foam L'line
1PH 230V, 50/60Hz, 10A - UK
Socket



**EVERSYS** 

### CAMEO -C'2S/CORE

ID:

Color -Tempest / Grey Steam wand Hot Water - NA Nozzle - Espresso Power - 230v, 50-60Hz, 16A, 1 Phase



**EVERSYS** 

### CAMEO -C'2MS CORE

ID: C2M

Color -Tempest Milk - 1 Type Nozzle - Espresso Steam wand - N/A Hot water - N/A Power - 230v, 50-60Hz, 16A, 1 Phase



### **EVERSYS**

### CAMEO -C'2S/ CLASSIC

ID: C'2s

Color -Earth
Steam wand – Right Side With
Everfoam
Hot water - Left Side
Nozzle - Espresso
Power – 230v, 50-60Hz, 16A, 1
Phase. 5.6Kw with Power Plus



**EVERSYS** 

### CAMEO -C'2MS/ CLASSIC

ID: C2ms

Color -Earth
Steam wand – Right Side with
Everfoam
Hot water - Left Side
Nozzle - Espresso
Milk - 1 Type
Power – 230v, 50-60Hz, 25A, 1
Phase. 5.6Kw with Power Plus



### **E**VERSYS





### **EVERSYS**

### SHOTMASTER "S" CLASSIC

ID:

Color -Earth
2 X Steam wand with Everfoam
Hot water
Nozzle - Crema
Power – 230v, 50-60Hz, 25A, 1
Phase



### **EVERSYS**

### SHOTMASTER MS CLASSIC

ID:

Color -Earth
Single Steam wand with Everfoam
Double 1.5 Step
Hot water
Milk - 1 Type
Nozzle - Crema
Power – 230v, 50-60Hz, 25A, 1
Phase



### **EVERSYS**

### SHOTMASTER S/ST

ID:

Color - Charcoal 2 x Steam wand Everfoam Hot water Nozzle - Espresso Power – 230v, 50-60Hz, 25A, 1 Phase



### **EVERSYS**

### SHOTMASTER MS / ST

ID: C2M

Color -Tempest
Milk - 1 Type
Nozzle - Espresso
Single Steam wand
Double 1.5 Step
Hot water
Nozzle - EspressoPower - 230v,
5060Hz, 16A, 1 Phase



### **EVERSYS**

### SHOTMASTER S PRO/ST

ID: C'2s

Color -Earth
Steam wand – Right Side With
Everfoam
Hot water - Left Side
Nozzle - Espresso
Power – 230v, 50-60Hz, 16A, 1
Phase. 5.6Kw with Power Plus



### **EVERSYS**

### ENIGMA E'2 S CLASSIC

ID: C2ms

Color -Earth
Steam wand with ever form Hot
Water
Nozzle - Espresso
Power – 230v, 50-60Hz, 25A, 1
Phase



### **E**VERSYS





#### **EVERSYS**

### ENIGMA E'2 MS CLASSIC

ID:

Color -Earth Steam wand with ever form Hot water Nozzle - Espresso Milk - 1 Type

Power - 230v, 50-60Hz, 16A, 1

Phase



### **EVERSYS**

### ENIGMA E'4S CLASSIC

ID:

Color -Earth
2 X Steam wand with ever form
Hot Water
Nozzle - Espresso
Power - 230v, 50-60Hz, 25A, 1
Phase



### **EVERSYS**

### ENIGMA E'4 MS CLASSIC

ID:

Color -Earth
Steam wand with ever form Hot
water
Nozzle - Espresso
Milk - 1 Type
Power – 230v, 50-60Hz, 25A, 1
Phase



### **EVERSYS**

### CLEANING BALLS, 62PCS

ID: 5500101448

Cleaning balls for Eversys Coffee Machines.

Those balls are filled in the hopper between the two bean hoppers.

They care for an automatic and hygienic cleaning of the coffee brewing units.



### **EVERSYS**

### SHOTMASTER S PRO/ST

ID: 5500103013

Milk cleaning liquid for Eversys
Coffee Machines.
The special formula ensures a
hygienic state of the milk system.
They care for an automatic and
hygienic cleaning of the milk
foaming unit.



### **EVERSYS**

### DOSING PUMP (25ML)

ID: 5500102452

Dosing dispenser: 25ml
Material: Plastic
Eversys dosing pump with 25
ml is ideal for easy dosing of
various liquids or screwing on any
bottles e.g. drink concentrate, oil,
shampoo, soap, cleaning products
and many more.







### **FAEMA**

### X15 CS10 FULLY AUTOMATIC MACHINES

The new X15, smart and versatile fully automatic machine, is designed to guarantee a wide menu of beverages even more customizable, as well as a superior capacity of its boiler. User-friendly and professional, X15 is the perfect ally for office environments or other locations that require mediumlow daily performance. Bi-directional telemetry on board.



# CPARMA CONTRACTOR OF THE PARMA

### **FAEMA**

### X20 CS10 FULLY AUTOMATIC ESPRESSO MACHINES

Developed by drawing knowledge and expertise about traditional machines, **FAEMA** X20 enhances the FAEMA superautomatic range with a perfect solution for locations that produce around 200 cups a day. Thanks to its built-in soluble hot chocolate system, you can also offer a wide and varied drinks menu, and with the metal coffee group this coffee machine always guarantee the highest quality

### **FAEMA**

### X30 CS10 FULLY AUTOMATIC ESPRESSO MACHINES

Specifically designed for reliability, premium coffee quality and ease of use, the FAEMA X30 delivers a large selection of beverages. Integrated Wi-Fi monitors consumables, output levels, cleaning status and maintenance requirements. Its intuitive 10.4" touchscreen also allows customization of graphics, screen savers, drink icons and branding.











### **FLAIR ESPRESSO**

### NEO FLEX WITH CARRYING CASE

#### ID: 0F116061B

Weight: 3.18kg
Assembled Dimensions (Lx WxH cm): 29.2 x 19.05 x 26.67
Dose: 12-18 grams
Input Water Capacity: 60ml
Yield: Up to 45ml



### **FLAIR ESPRESSO**

### 58 PLUS WITH HARD CASE

#### ID: 05113923B

Dimensions(Lx WxH cm):

44.45 × 33.02 × 16.51

Weight: 5.44kg

Assembled Dimensions(cm):

34.3 × 19.05 × 27.94

Dose: 16-20 grams (expandable with different baskets)

Input Water Capacity: 90ml

Yield: Up to 55ml



### **FLAIR ESPRESSO**

### PRO 3 BLACK & WHITE

#### ID: 0P116269B

Weight: 3.18kg
Case Dimensions (Lx WxH cm):
32cm x 29cm x 11cm
Assembled Dimensions (Lx WxH cm): 32 x 16 x 25.4
Dose: 16-24 grams
Input Water Capacity: 70ml
Yield: Up to 56ml



### **FLAIR ESPRESSO**

### 58 PORTAFILTER DISPERSION SCREEN

#### ID: 608816210318

Diameter: 58.55 mm
Hole diameter: 0.4 mm
Thickness: 0.5 mm
Black PVD coating
Laser Logo
Magnetic for easy removal
Material: Stainless steel 304 (Martensitic)









### **HEY CAFE**

### BUDDY PROFESSIONAL ON DEMAND ESPRESSO GRINDER

BLACK ID: 704835 WHITE ID: 704844

Voltage: 220-240 V /50 Hz Burr diameter: 64 mm Burr type: Flat Burr material: Hardened steel Grind speed\*: 2.5 – 3.0 g/s Bean hopper capacity: 1.5 kg Power: 350 W

Dimensions (mm): 350L x 210W x 610H Net weight: 13.0 kg Gross weight: 14.5 kg Color options: Black, white









**JOHNY COFFEE MACHINE** AK/8-1

ID: ID: AK/8-1

A heating element of 1500W cast in aluminum for constant temperature and adequate heat transfer for the coffee brewing.

Adequate insulation to prevent heat transfer on the surface of the appliance.

Thermostat 500 C - 3000 C for the regulation of the heating element's temperature.

Safety switch 3700 C for the protection of the appliance.



**JOHNY COFFEE MACHINE** AK/8-3N

ID: AK/8-3N

Traditional coffee machine for brewing coffee in the sand ("hovoli"), for professional use. The "hovoli" machine adjusts a traditional technique to the needs of the modern professional and provides:

Exceptional coffee quality, due to stable operating temperature maintained by the hot sand

Rapid coffee preparation Attractive appearance with impeccable design



**JOHNY CEZVE SMALL** 

ID: AK/8-22

Traditionally made using brass Distributes heat evenly



### **CEZVE MEDIUM**

ID: ID: AK/8-21

Traditionally made using brass Distributes heat evenly



### **JOHNY**

SPOON

ID: AK/8-34

Coffee dispenser spoon made of brass



STIRING WHISK

ID: AK/8-25

Coffee Stirring Whisk made of brass









### **KROME**

### COMMERCIAL BAR BLENDER PRO

#### ID: C4300

Voltage: 110V-240V Capacity: 1.5L Speed: 26000RPM

Body Material: ABS MATERIAL Control Type: TOUCH PAD Suitable for : Restaurant, Cafe,

Bakery, Hotels, Bars

An electric Commercial blender with Touch Panel single jar of 1.5 litres capacity, and ABS body. A high quality blender for quick results.

### **KROME**

### NITRO COFFEE KEGERATOR WITH DOUBLE STOUT

#### ID: C2006

Size(cm): 119.38H  $\times$  61.60D  $\times$  60.96W Height includes tower w/o handle.

Easy Setup -"Just Plug n Play".
Smooth heavy duty Castors.
Brushed Stainless Steel Finish Door.
Food Grade NSF approved
Front mount electronic temperature
control with LED display
Plastic Drip Tray
Chrome Plated Top Guard Rail.
Auto Defrost
Accommodates up to 50litres coffee kegs





### **KROME**

### WOODEN COUNTER TOP KNOCK BOX

### ID: C881

Material: Wood Weight: 1.23 KG Height: 12.90 cm Length: 18.59cm

Width: 17.39 cm Type: Knock Box with Removable

Bar

Standard Packing: 10









KROME

### **CENTER RINSER TRAY**

ID: C466

Material: Stainless Steel 304 Finish: Brushed Size: 38.1 x 17.78 x 19.812(cm)



### **KROME**

### **SIDE RINSER TRAY**

ID: C359

Material: Stainless Steel 304 Finish: Brushed Size: 50.8 x 17.78 x 19.81(cm)



### **KROME**

### DOUBLE SIDE SPRAY RINSER DRIP TRAY

ID: C359

Material: Stainless Steel 304 Finish: Brushed Size: 50.8 x 17.78 x 19.81(cm)



### **KROME**

### CENTER PITCHER RINSER DRIP TRAY

ID: C4008

40cm x 17.78cm Center Spray Rinser Brushed Stainless finish Rinse milk steaming jar after ever

Rinse milk steaming jar after every use. Cools the jar down before the next batch



### **KROME**

### IN COUNTER RINSER TDC335

ID: C335

Inner Dimension: 15.24 x 13.97 x 6.35(cm)

Water Inlet is 3/8 John Guest and drain is a 1/2" drain.

Rinser Material: Chrome plated

brass Material: Stainless Steel 304



### **KROME**

### COUNTER TOP RINSER TDC334

ID: C334

Inner Dimension:15.24 x 13.97 x 5.08(cm)

Water Inlet is 3/8 John Guest and drain is a 1/2" drain. Base Material: Stainless Steel

Material: Stainless Steel 304



### **KROME**

### BLENDER CONTAINER RINSER

ID: C895

Material: Stainless Steel 304 Finish: Brushed Stainless Length: 25.4cm Width: 15.24cm Height: 12.90cm



### **KROME**

### GLASS RINSER DRIP TRAY

ID: C360

Brushed heavy duty stainless steel Approx 11.25 inch H, 6.375 inch W, 5 inch D Mounts 5 inch x 6.375 inch under



### **KROME**

### RECESSED / OVER COUNTER DRIP TRAY

ID: C064

Without Drain Material: Stainless Steel 304 Length: 20.32cm Width: 17.78cm

counter









### **KROME**

### PITCHER RINSER SPRAY ASSEMBLY

ID: C334.13X1

Designed to rinse out a pitcher on your counter top



### **KROME**

### 3GAL BALL LOCK KEG - STEEL HANDLE - NSF CERTIFIED

ID: C2363

Material: Stainless Steel 304 Total Height: 16.5" I.D: 8.5" Max. Working Pressure: 130 Psi Test Pressure: 195 Psi Relief Pressure: 100-130 Psi



### **KROME**

### 5GAL BALL LOCK KEG - STEEL HANDLE - NSF CERTIFIED

ID: C2364

Material: Stainless Steel 304 Total Height: 63.5cm I.D: 21.59cm Max. Working Pressure: 130 Psi Test Pressure: 195 Psi Relief Pressure: 100-130 Psi



### **KROME**

### LARGE SS DOUBLE JIGGER

ID: C552

Made of Commercial Grade Stainless Steel. Professional Quality. Dual measurements Versatile accessory for mixed drinks



### **KROME**

### **LATTE ART PEN**

ID: C3541

Latte Art Pen with spoon and Spike Made from solid food grade aluminum



### **KROME**

### BROWN MICROFIBER TOWELS

ID: C3547

This 16 inch by 16 inch Brown Café Microfiber Cloth can clean all that shiny chrome and painted surfaces in your cafe without the fear of scratching or marring.



#### **KROME**

### RINSER REPLACEMENT SPRAY DISK

ID: C4016

Material: Stainless Steel 304 22.90mm (0.90 inches) Diameter



### **KROME**

### UNIVERSAL RUBBER BLANKING DISC

ID: C2287X1

Size: 49mm
Use in backflushing espresso machine
Designed to fit most standard
portafilters



### **KROME**

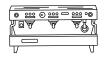
### COFFEE COCOA SHAKER FINE

ID: C2289

Durable stainless steel body Stainless steel screw top lid Used to sprinkle evenly the coffee with coco powder or cinnamon powder to enhance flavor.









### LA MARZOCCO

### **LINEA MINI**











Colors: Black, Blue, Yellow, White, Red, Silver & Stainless Steel With New Prosteam & IOT

Technology Height: 38.1cm Width: 35.56cm Depth: 45.72cm Weight: 29.93kg Voltage: 220V

Amperage: 14 (220V) Element Wattage (W): 1620 (220V) Steam Boiler (liters): 3 Water Reservoir (liters): 2.5



### LA MARZOCCO

### GS3 AV







Colors: Black, White & Stainless Steel

Height: 35.5cm Width: 40cm Depth: 53cm Weight: 34.5cm

Voltage (VAC): 220V Single Phase Wattage Elements: 2120(220V) Coffee Boiler Capacity (liters): 1.5 Steam Boiler Capacity (liters): 3.5



### LA MARZOCCO

### GS3 MP



Color: Steelux Height: 35.5cm Width: 40cm Depth: 53cm Weight: 34.5kg

Voltage (VAC): 220V Single Phase Wattage Elements: 2120(220V) Coffee Boiler Capacity (liters): 1.5 Steam Boiler Capacity (liters): 3.5



### LA MARZOCCO

### STRADA X 1G

Height: 50cm Width: 53cm Depth: 69cm Weight: 66kg

Voltage (VAC): 220V Single Phase Wattage (min): 2037 Wattage (max): 2220 Coffee Boiler Capacity (liters): 1.3 Steam Boiler Capacity (liters): 3.5



### LA MARZOCCO

### **LINEA CLASSIC 2G**

Height: 44.5cm Width: 69cm Depth: 58.5cm Weight: 59kg Voltage (VAC): 220V Single Phase Wattage (min): 3350 Wattage (max): 5670 Coffee Boiler Capacity (liters): 3.4 Steam Boiler Capacity (liters): 7



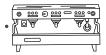
### LA MARZOCCO

### **LINEA CLASSIC 3G**

Height: 44.5cm Width: 93cm Depth: 58.5cm Weight: 73kg Voltage (VAC): 220V Single Phase Wattage (min): 4930 Wattage (max): 7790 Coffee Boiler Capacity (liters): 5 Steam Boiler Capacity (liters): 11









### LA MARZOCCO LINEA PB 2G

Height: 53.3cm
Width: 71cm
Depth: 59cm
Weight: 61kg
Voltage (VAC):220 single
Standard watts (W): 4600
Coffee Boiler Capacity (liters): 3.4
Steam Boiler Capacity (liters): 7



### LA MARZOCCO

### **LINEA PB 3G**

Height: 53.3cm
Width: 95cm
Depth: 59cm
Weight: 77kg
Voltage (VAC): 220 single
Standard watts (W): 6100
Coffee Boiler Capacity (liters): 5
Steam Boiler Capacity (liters): 11



### LA MARZOCCO

### **LINEA GB5 S 2G**

Height: 47cm
Width: 77cm
Depth: 64cm
Weight: 70kg
Voltage: 220V Single
Wattage (min): 3730
Wattage (max): 5445
Coffee Boiler Capacity (liters): 7.



### LA MARZOCCO

### LINEA GB5 S 3G

Height: 47kg
Width: 97kg
Depth: 64kg
Weight: 91kg
Voltage: 220V Single
Wattage (min): 4930
Wattage (max): 7240
Coffee Boiler Capacity (liters): 5
Steam Boiler Capacity (liters): 11



### LA MARZOCCO

### KB90 2G

Heigh: 45cm
Width: 81cm
Depth: 62cm
Weight: 77kg
Voltage: 200V Single
Wattage Elements:
5700 (220/380V)
Coffee Boiler Capacity (liters):
2 x 1.3
Steam Boiler Capacity (liters): 7



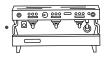
### LA MARZOCCO

### KB90 3G

Height: 45cm
Width: 105cm
Depth: 62cm
Weight: 101cm
Voltage: 200V Single
Wattage Elements:
7800 (220/380V)
Coffee Boiler Capacity (liters):
3 x 1.3
Steam Boiler Capacity (liters): 11









### LA MARZOCCO STRADA S 2G

Height: 50cm
Width: 83cm
Depth: 69cm
Weight: 77kg
Voltage (VAC): 220 single
Wattage (min): 4330
Wattage (max): 5666
Coffee Boiler Capacity (liters): 2.6
Steam Boiler Capacity (liters): 8.2



### LA MARZOCCO

### STRADA S 3G

Height: 50cm
Width: 103cm
Depth: 69cm
Weight: 94kg
Voltage (VAC): 220 single
Wattage (min): 5830
Wattage (max): 7783
Coffee Boiler Capacity (liters): 3.9
Steam Boiler Capacity (liters): 11.8



### LA MARZOCCO

### STRADA X 2G

Height: 50cm
Width: 83cm
Depth: 69cm
Weight: 94kg
Voltage (VAC): 220 single
Wattage (min): 4800
Wattage (max): 5666
Coffee Boiler Capacity (liters): 2.6
Steam Boiler Capacity (liters): 8.2



### LA MARZOCCO

### STRADA X 3G

Height: 50cm
Width: 103cm
Depth: 69cm
Weight: 101kg
Voltage (VAC): 220 single
Wattage (min): 6730
Wattage (max): 7783
Coffee Boiler Capacity (liters): 3.9
Steam Boiler Capacity (liters): 11.8









### **LIGHTTELLS**

### CM-100 PLUS COFFEE ROAST ANALYSER

#### ID: CM-100+

CM-100plus, the BEST portable coffee roast analyzer, is a high accuracy and stable meter which helps you to classify roasting degree or the delta between whole bean and ground to get better understanding of the roasting curve and roasting result for better quality control.



### LIGHTTELLS

### CM-200 - COFFEE ROAST DEGREE ANALYZER

#### ID: CM-200

The CM-200 portable Coffee Roast Degree/Uniformity/ Ground-Size Analyzer is designed to measure the roast degree, roast uniformity for both whole bean and ground bean, and it can also analyze the distribution of ground size. It is a useful portable tool with its user-friendly interface, accurate performance and reliable quality.



### LIGHTTELLS

### CAFFEINE & CGA ANALYZER

#### ID: CA-700

The CA-700 portable Coffee Caffeine/Chlorogenic Acid (CGA) Analyzer is an accurate instrument for measuring the caffeine and CGA of coffee with its advanced mobility, accuracy, easy-to-operate feature, you can get the Caffeine and CGA value displayed on your smart phone app within 1 minute.



### **LIGHTTELLS**

### CA-700 COFFEE MEASURING REACTION LIQUID TESTING PACK

#### **ID: REAGENT**

The testing pack is for Single-Use only, reuse IS NOT RECOMMENDED

For stable accurate result, it is not recommended charging while testing.

Please stay the CA-700 on a stable plane



### LIGHTTELLS

### AW-600 WATER ACTIVITY ANALYZER

#### ID: AW-600

The AW-600 portable Water Activity Analyzer is designed to measure the vapor pressure of free water escaped from samples to the air in the test chamber to predict the condition of growth of bacteria, there are two measurement mode: Quick Mode and Equilibrium Mode. The AW-600 is a compact, portable, easy to use, reliable and robust designed product.



### LIGHTTELLS

### MD-500 MOISTURE-DENSITY ANALYZER

#### ID: MD-500

The Lighttells MD-500 is a capacitance based Moisture and Density Analyzer. It supports cherry, parchment, green beans and roasted beans measurement. Compact form factor design allows you to carry it everywhere you need for measuring moisture and density.









MAHLKONIG EK OMNIA ALLROUND GRINDER

The EK Omnia with new technological innovation of Library Mode allows users to save their favorite grinding recipes, including notes for the bean name and target coffee grams. In combination with the Pre-Dosing Unit (PDU), a volumetric hopper\*, EK Omnia automatically adjusts to the exact burr distance in microns and grind time, according to the recipe.



MAHLKONIG EK43T - BLACK / WHITE COLOR

Special burrs for grinding Greek-Turkish coffee
Suitable for different grinding coffees and different finenesses as e.g. Turkish, espresso and filter coffee



MAHLKONIG EK43ST - BLACK / WHITE COLOR

The performance and grinding results of the established EK43 within a smaller space-saving corpu Outstanding particle size spreads feature high extraction rates and the best possible taste



**MAHLKONIG** 

### E65S ESPRESSO GRINDER

The E65S is the perfect synergy of proven premium espresso grinding technology and pioneering features, designed to meet the modern demands of coffee professionals around the globe. "The King of Grinders" has equipped the new model with a multifunctional push turn button, an innovative icon menu and presets for up to 6 individually programmable recipes.



**MAHLKONIG** 

### E65S GBW ESPRESSO GRINDER

The E65S GbW is the next espresso grinding revolution. It is the first espresso grinder ever, that features Grind-by-Weight technology for real-time scale controlled dosing as well as Mahlkönig's pioneering patented Disc Distance Detection that lets you set the degree of fineness based on the actual distance between the burrs.



**MAHLKONIG** 

### E80W GRIND-BY-SYNC ESPRESSO GRINDER

The E80W Grind-by-Sync is our first espresso grinder featuring the groundbreaking technology of The Sync System. The E80W Grind-by-Sync\* is a significant evolution of the E80S Grind-by-Weight, showcasing remarkable new features and delivering the ultimate innovation in efficient workflows and consistent coffee quality.









### **MAHLKONIG**

### X54 ALLROUND HOME GRINDER

The X54 Allround Home Grinder is the home barista's gateway to pro-level grinding and more delicious coffee. Drawing from a century of innovation and passion for professional grinders, we built the X54 to bring the cutting-edge technology and burrs that made us known by baristas around the world to your home kitchen.





### **MAHLKONIG**

### EK43 & EK43T BURR SET

EK43 BURR SET ID: 303931 EK43T BURR SET ID: 303939

Set of burrs for coffee or spice grinding fitting EK43 and EK43T grinders



### **MAHLKONIG**

BEAN HOPPER 0.25 KG, E65S / E80S

Complete short bean hopper with 250 gram capacity for E65S, E65S GbW, E80S and E80S GbW espresso grinders



### **MAHLKONIG**

### **SHORT HOPPER**

#### ID: 101388

Short hopper fits Mahlkonig's EK43, EKK43, K30 Vario and K30 Air, and even the Mahlkonig Tanzania grinders. It holds about 500 grams of beans, and stands just about 6 inches tall. If you're into singledosing your EK43, or you just want a more diminutive hopper, this is the option for you.



### **MAHLKONIG**

### EK43 MINI-HOPPER, BLACK

#### ID: 701553

The EK43 mini-hopper is the perfect accessory for streamlining your EK43 or EK43S for espresso workflow

Includes a spring loaded closing device that will automatically close upon release

The closure can also remain in the open position when you need full access for grinding

The hopper has a total capacity of roughly 250 grams of coffee









**MARCO** 

### **MILKPAL**

ID: 1000090

Deliver Cold Foam, Hot Foam, Cold Milk and Hot Milk



### **MARCO**

### **BRU F45M**

ID: 1000900

Energy efficient pour and serve coffee machine.



### **MARCO**

### **BRU F60M**

ID: 1000902

Approximate brewing time (for 2.2 litre coffee) after water is filled: 3-5 minutes. Requires 2.2L server/ airpot (sold separately.)



### **MARCO**

### MARCO 2.2LTR

ID: 1700179

Airpot to store and serve coffee



### **MARCO**

### **BRU FILTER PAPER**

ID: 8000200

Filter Paper P & S Gemini Auto



### **MARCO**

### **JET URN 6.0L**

ID: 1700204

Portable 6 litre urn. Coffee delivered directly into the unit by JET brewer.



### **MARCO**

### **JET6 2.8 KW BREWER**

ID: 1000851

Delivers coffee directly into portable urn. Operator sets recipes and batch volume requirements. Basket safety lock during brewing. Automated, intelligent grinder.



### **MARCO**

### FILTER PAPER JET 380-152 (52GSM)

ID: 8000151

Use in backflushing espresso machine Designed to fit most standard portafilters



### **MARCO**

### **SP9 SINGLE**

WHITE ID: 1000832W BLACK ID: 1000832B

Taking pourover coffee to the next level with an under-counter boiler that takes up minimal counter space and an eye-catching brew head.









### **MARCO**

### **SP9 TWIN**

WHITE ID: 1000833W BLACK ID: 1000833

Single serve precision brewer for by-the-cup service.

Contains two heads and undercounter 6L boiler, does not include brewing devices or filters.



### **MARCO**

### WMT5 5 LTR WALL MOUNTED

T10 ID: 1000671

Water boiler with high quality no drip taps and tap or push button dispense capable of 24 Litres per hour.



### **MARCO**

### ECOBOILER T5, T10, T20 & T30

T5 ID: 1000660, T10 ID: 1000661 T20: 1000662, T30: 1000663

5L, 10L, 20L & 30L Tap dispense atmospheric water boiler



### **MARCO**

### **MIX T8**

MIX T8 ID: 1000871

Hot Water Dispensers



### **MARCO**

### MT8 WITH FILTER

ID: 1000763

Stainless-steel casing with minimal countertop footprint. Insulated tank for energy-efficiency.



### **MARCO**

### MT DOUBLE-TAP

ID: 1000764

The MT Dual-Tap commercial water boiler.

Dispenses hot and ambient water from the same system.



### **MARCO**

### MIX PB3 & PB8

MIX PB3 ID: 1000870 MIX PB8 ID: 1000875

An innovation in water boilers: three temperatures, three volumes on demand. Vacuum insulated tank allows for up to 70% more energy-efficiency.



### **MARCO**

### **TUBULAR FONT**

ID: 1000585

Single dispense tubular font with built in drip tray. Compatible with all Marco undercounter water boilers. Up to 3 fonts from a single boiler (45L-75L models)



### **MARCO**

### **UBER FONT**

ID: 1000811

Dual dispense font with built in drip tray. Two in tile buttons can be fed by two boilers of separate temperatures. Compatible with all Marco undercounter water boilers (sold separately.)









### **MARCO**

### MIX UC3 & UC8

MIX UC3 ID: 1000880 MIX UC8 ID: 1000887

An innovation in commercial water boilers: three temperatures, three volumes on demand. Vacuum insulated tank allows for up to 70% more energy-efficiency.



### **MARCO**

### MIX FONTS

UNA FONT 1 BUTTON ID: 1000859 MIX FONT 3 BUTTON ID: 1000879

The sleek, stylish 3 button MIX font dispenses water at three different volumes and three different temperatures on demand.



### **MARCO**

### **MIX DRIP TRAY**

ID: 2300268

Compatible with MIX 1 or 3 button font and FRIIA fonts.



### **MARCO**

### **FRIIA HCS**

ID: 1000865

FRIIA HCS is a hot/cold/sparkling undercounter water delivery system with 3L immediate draw off hotwater.





### **MARCO**

### FRIIA HCS PLUS

ID: 1000867

FRIIA HCS Plus is a hot/cold/sparkling undercounter water delivery system with 8L immediate draw off hot-water.



### **MARCO**

### FRIIA C

ID: 5000863

Marco FRIIA C is an undercounter cold water dispenser.



### **MARCO**

ECOSMART UNDERCOUNTER

ID: 1000750

The Ecosmart UC4 is versatile, modular framework available with Ecoboiler or Ecosmart options.









**MARCO** 

### FRIIA CS - SET

### ID: 5000865

FRIIA CS is an under-counter cold and sparkling water dispenser system.



### **MARCO**

### FRIIA LITE CS - SET

### ID: 5000206

FRIIA Lite Cold/Sparkling is an under-counter cold and sparkling water delivery system, perfect for smaller volume sites such as small offices or coffee shops.



### **MARCO**

### FRIIA LITE HC - SET

### ID: 5000204

FRIIA Lite Hot/Cold is an undercounter hot and cold water delivery system, perfect for smaller volume sites such as small offices or coffee shops.



### **MARCO**

### FRIIA LITE HCS - SET

### ID: 5000203

FRIIA Lite HCS is a hot/cold/ sparkling under-counter water delivery system. Designed with award-winning technology, the system contains our award-winning MIX UC3 water boiler, an undercounter chiller and a sleek, stylish countertop font.







HANDMADE



### **MOCCAMASTER**

### **KBGT**

POLISHED SILVER CREAM RED ID: 79320 ID: 79326 ID: 79325 ID: 79327

> Every Moccamaster Coffee Brewer is handmade and individually tested in the Netherlands using only quality European materials. Dimensions -7.1 x 12.2 x 15.4 inches.



### **MOCCAMASTER**

### **KBGT THERMOS 1.25L**

ID: 59861

The Technivorm 1.25 L Thermal Carafe for KBT, KBGT, and CDGT Brewers is an authentic replacement part to be used only with compatible Technivorm products. Made in the Netherlands.



### **MOCCAMASTER**

KBG









ID: 53814 ID: 53823 ID: 53808 ID: 53802 ID: 53820 ID: 53807

Fast: a full jug of coffee in 6 minutes Hot coffee: perfect brewing temperature of 92-96°C Ingenious: selector switch for optimum taste with a full or half-full pot of coffee



### **MOCCAMASTER**

### **GLASS JUG 1.25L**

ID: 89830

Moccamaster KBG kettle can hold up to 1.25L, and the early morning routine starts with a delicious cup of coffee.



### modbar







### **MODBAR**

### **ESPRESSO AV**

The product of years of collaborative R&D between Modbar and La Marzocco, and based on R&D from the Linea PB and Linea Mini, Modbar Espresso AV comes with the same level of reliability, performance and temperature stability that made the Linea PB an industry icon.

One under-counter module can support two espresso taps

No additional power required to support two taps

Ideal for high-volume environments Precise temperature stability, the same as the Linea PB

Simple controls and multi-position programmable lever

Dose by volume, weight or continuously

Auto back-flush and rinse programs Adaptable drip tray comes with or without a built-in scale

### **MODBAR**

### **STEAM**

Recreate a traditional espresso machine with two Steam systems next to your Modbar Espresso, or set up distinct service areas to suit your workflow. We've even seen cafes add Steam (rather than purchasing a second espresso machine) to boost throughput. Double wall pro touch stainless steel wand to prevent burns Ergonomic handle designed to match Espresso AV Two steam tips included Simple on/off switch controlled by solenoid in the module Minimal purge required with no steam valve rebuilds Omnidirectional ball fitting for ambidextrous use Right-hand side connections for easy service access













### THE MORNING

### CAPSULE COFFEE MAKER

BLACK ID: MM-730-BLK-UK WHITE ID: MM-730-WHT-UK

The Morning Machine is the new standard in the home coffee experience. With precision-controls that maximises flavour of each cup. Connected for convenience to deliver the perfect cup of coffee at the touch of a dial.

Designed to make the perfect brew Delightfully simple to use Choose from 10 default brew modes Customize coffee the way how you like it Thoughtfully designed Smart alert for better brewing Works with Nespresso capsules

### THE MORNING

### **DREAM**

BLACK ID: MD-630-BLK-G WHITE ID: MD-630-WHT-G

The ultimate stand-alone milk steaming device. No matter what type of milk you're using, or what type of drink you're making, our state-of-the-art technology ensures precise control over every aspect of the steaming process, resulting in the smoothest and creamiest milk you've ever had at home.

Size & Weight(mm):
320L x 130W x 350H, 6.5kg
Usage Environment:
Intended for indoor use.
Ambient Temperature Range:
5°C to 40°C

Steam Power Output Range: Adjustable in 5% ticks between 50% to 100%

Milk Steaming Temperature Range: Adjustable in 1°C ticks between 55°C to 75°C











### **ARZUM OKKA**

### TURKISH COFFEE MACHINE

#### ID: 281-2801-001735

Coffee machine with its Direct to Cup feature The machine distributes the foam evenly and with its slow cooking feature It gives you the pleasure of the Turkish coffee slowly brewed on ember Machines offers selection of three different cup sizes and self cleaning feature on the touch of a button Automatic Turkish Coffee Machine Direct To Cup Ideal Taste With Foam Slow Brewing Feature For Extra Pleasure Self Cleaning One Or 2 Cups Option 3- Level Cup Size Selection

Auto Boiling Altitude Detection









System



### **ARZUM OKKA**

### MINION

BLACK & COPPER ID: OKOO4-BACK & CHROME ID: OKOO4-K BLACK & RED ID: OKOO4-N

Okka Minio is a state-of-the-art, award-winning Turkish/Greek Coffee Machine that brews Turkish/Greek coffee in a matter of minutes. Your coffee is automatically brewed at the push of a button after its brewing pot is placed into the machine with coffee and water. Minio can be used with any Turkish/Greek coffee available in the market and thanks to the advanced technology used, its brewing pot can be washed.

### FEATURES:

1-4 cups capacity Smart overflow prevention system Washable pot Ideal brewing at low heat Sound alert system









### **SCOTSMAN**

### ECM106 SELF CONTAINED ICE MACHINE 50KG

### ID: 10500UK

Condensing System: Air cooled; Water cooled

Cube Size: Medium

Maximum Daily Production: 50kg Voltage V/Hz/ph: 230/50/1 Internal Bin Capacity: 23kg

Dimension: Width – 531 mm Depth – 600 mm

Height with legs – 930 mm Height without legs – 840 mm

Net weight: 49kg

### **SCOTSMAN**

### ECM86 SELF CONTAINED ICE MACHINE 38KG

### ID: 10700UK

Condensing System: Air cooled; Water cooled

Cube Size: Medium

Maximum Daily Production: 38kg Voltage V/Hz/ph: 230/50/1 Internal Bin Capacity: 19kg

Dimension:

Width – 531 mm Depth – 600 mm

Height with legs – 825 mm Height without legs – 785 mm

Net weight: 49kg





### **SCOTSMAN**

### ECM56 SELF CONTAINED ICE MACHINE 32KG

### ID: P1065

Condensing System: Air cooled;

Water cooled

Cube Size: Medium

Maximum Daily Production: 32kg Voltage V/Hz/ph: 230/50/1

Internal Bin Capacity: 12kg

Dimension:

Width - 386 mm

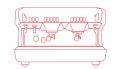
Depth - 600 mm

Height with legs – 828 mm Height without legs – 695 mm

Net weight: 49kg









### NUOVA SIMONELLI

APPIA LIFE 1G VOLUMETRIC, BLACK

Appia Life is created based on the success of the Appia. With its high productivity and high performance, this machine is appreciated by thousands of baristas worldwide.

Simple and innovative.



### NUOVA SIMONELLI

APPIA LIFE 2G COMPACT VOLUMETRIC BLACK

Appia life stands out, not only for its proven reliability but also for the modern style that makes it unique. It is the perfect coffee machine for large companies, coffee shop chains or wherever there is a need to prepare an abundance of great



### NUOVA SIMONELLI

APPIA LIFE VOLUMETRIC 2G, BLACK

Appia Life is able to prepare up to 250 cappuccinos (2 groups version) on daily basis. The machine consisteny is based on two technologies: SIS system, allowing a consistent result, and Easycream that grant a quick and automatic making of dense and velvety milk cream.



### NUOVA SIMONELLI

APPIA LIFE VOLUMETRIC 3G, BLACK

Appia Life has DRYTEX THERMICAL technology insulation that reduces 13% of energy consumption compared to the Appia II. Thanks to its new thermal system, new materials, and general optimization of the mechanical components, Appia Life has 20% less environmental impact compared to the Appia II.



### NUOVA SIMONELLI

APPIA LIFE XT 3G VOLUMETRIC, BLACK

The XT is a new Appia Life version with TFT dispLay that grants a better user experience showing the most important data about dose program, counters, cleaning, setting and buttons and display brightness.



### NUOVA SIMONELLI

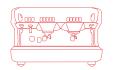
APPIA LIFE VOLUMETRIC TIMER 2G, MATT BLACK

Dimension(mm): 784W x 545D x 500H

Weight(NET/GROS KG): 54/66 Voltage: 220-240V 50-60Hz Maximum Power: 3150 Boiler Capacity: 11lt









NUOVA SIMONELLI

### **OSCAR II WITH OPV**

Oscar II is a new generation of the coffee machine launched in the late nineties, which has conquered coffee lovers around the world. Oscar II is the professional espresso coffee machine which fits in all demands: from the domestic use for tasting good coffee or cappuccino till professional use.

Suitable for: homes, offices, small coffee locations.



### NUOVA SIMONELLI

### **PRONTOBAR TOUCH**

Net Weight : 40 Kg Dimensions(cm) : 33 × 52 × 60 Colors : Black

Bodywork Materials : Stainless Steel + ABS

Boiler Capacity : 1.5+0.8 Lt Boiler Materials : Stainless Steel Power : 2700 W Voltage : 230 V



### NUOVA SIMONELLI

### PRONTOFRIGO FRIDGE

Dimension (mm): 343W x 413.5H

x 341D Weight: 17 kg Gross capacity: 7 lt Voltage: 230 V Power: 75 W

Cooling system : Compressor



NUOVA SIMONELLI

### MDXS COFFEE GRINDER

Width(mm):212
Height(mm):601
Depth(mm):290
Weight (kg):10
Power(W):350W(230V)
Bean Hopper Capacity(kg):1.6



### NUOVA SIMONELLI

### MDJ COFFEE GRINDER

Width:215mm
Height: 605mm
Depth: 290mm
Weight: 15kg
Power(W): 800W(230V)/900W(115V
Bean Hopper Capacity:1.6kg



### **PROFITEC**





### **PROFITEC**

### GO SINGLE BOILER

BLACK

BLUE

REI



The GO is a compact single boiler machine with a ring brew group. 1,2, 3...GO: After a very short heating phase, the machine is ready to make your espresso.



### **PROFITEC**

### PRO 400

The PRO 400 is a compact and powerful heat exchanger machine that is footprint saving. The included different colored valve disclets allow you to change the look of the machine in no time.



### **PROFITEC**

### DRIVE

DUAL BOILER WITH FLOW PROFIL VALVE AND ROTARY PUMP
The DRIVE offers you maximum performance and convenience:
To get your machine up and running faster, you can activate the Fast Heat-Up mode. Regardless of this, you have the option to program automatic switch-on and switch-off times.



### **PROFITEC**

### PRO 800

HAND LEVER DIPPING SYSTEM WITH PID CONTROL

The new version of our PRO 800 hand-lever machine has a stylish, elegant look. The PRO 800 makes the hearts of connoisseurs and hand-lever espresso machines enthusiasts beat faster.





Precision Coffee Tamper







### **PUQPRESS**

#### MINI

### BLACK ID: 7-000-0300-1 WHITE ID: 7-000-0310-1

Net weight: 3.8KG
Dimensions(cm):
19.5D×14.1W×28.6H
Input: 110-240Vac 50-60Hz
Power: 72 W
Plug type: UK
Tamp profiles: Speedy – Precision
– Hulk – Soft – Single
Tamper diameter: 58.3mm
(Optional Sizes: 53,54,58mm)
Portafilter: Works with all types of portafilters.
Bottomless, Single spout and double spout.





### **PUQPRESS**

### **Q2 GEN 5**

#### BLACK ID: 1-000-1310-2-G5 WHITE ID: 1-000-1320-2-G5

Net weight: 3.4KG
Dimensions(cm):
19.5D×14.1W×28.6H
Input: 110-240Vac 50-60Hz
Power: 72 W
Plug type: UK
Cycle duration: 1.3s
Tamper diameter: 58.3mm
(Optional Sizes: 53,54,58mm)
Suitable for: Works with all types of portafilters.
Bottomless, Single spout and

double spout.





### **PUQPRESS**

#### **M2**

#### BLACK ID: 3-000-0300-1 WHITE ID: 1-000-1320-2-G5

Net weight: 6.3KG
Dimensions(cm): 38D×18.5Wx17H
Input: 110-240Vac 50-60Hz
Power: 72 W
Plug type: UK
Cycle duration: 1.3s
Tamper diameter: 58.3mm
(Optional Sizes: 53,54,58mm)
Suitable for: All types of
portafilters. Bottomless, Single
spout and double spout.





### **PUQPRESS**

### **M3**

#### BLACK ID: 4-000-0301-1 WHITE ID: 4-000-0310-1

Net weight: 4.6KG
Dimensions(cm):
28.3D×19.4W×14.7H
Input: 110-240Vac 50-60Hz
Power: 76 W
Plug type: All
Cycle duration: 1.3s
Tamper diameter: 53.0 – 58.3mm
Suitable for: All types of
portafilters. Bottomless, Single
spout and double spout.





### **PUQPRESS**

#### **M5**

### BLACK ID: 6-000-0301-1 WHITE ID: 6-000-0310-1

Net weight: 5.5KG
Dimensions (cm):
33.8D×23.3Wx14H
Input: 110-240Vac 50-60Hz
Power: 76 W
Plug type: All
Cycle duration: 1.3s
Tamper diameter: 53.0 – 58.3mm
Suitable for: All types of
portafilters. Bottomless, Single
spout and double spout.





### **PUQPRESS**

#### M6

#### BLACK ID: 8-000-0301-1 WHITE ID: 8-000-0310-1

Net weight: 5,2 KG
Dimensions(cm):
37.5D×19.5W×13.8H
Input: 110-240Vac 50-60Hz
Power: 76 W
Plug type: All
Cycle duration: 1.3s
Tamper diameter: 53.0 – 58.3mm
Suitable for: All types of
portafilters. Bottomless, Single
spout and double spout.



## ROEST



### **ROEST**

### S100 PLUS PROFESSIONAL SAMPLE ROASTER STANDARD PACKAGE

#### ID: S230V

Power: 1670W Voltage: 230V Frequency: 50/60 Hz Dimensions(mm): W 260 X D 370 X H 370

Options:
Gross Weight: 14 Kg
Capacity: 50 - 120g / Batch
LED Light Window
First Crack Detection
Environmental Temperature Probe
Bean Temperature Probe
Inlet Temperature Probe
With Pelican Air Case





### **ROEST**

### L100 PLUS PROFESSIONAL SAMPLE ROASTER FULL PACKAGE

### ID: S230V

Power: 1670W Voltage: 230V Frequency: 50/60 Hz

Dimensions(mm): W 260 X D 370 X H

370

Gross Weight: 18 Kg Capacity: 50 - 120g / Batch

#### Options: LED Light Window

First Crack Detection
Environmental Temperature Probe
Bean Temperature Probe
Drum Temperature Probe
Exhaust Temperature Probe
Proximity Sensor
Inlet Temperature Probe
With Pelican Air Case









### **SINAR**

### BEANPRO 6070 MOISTURE ANALYSER

### ID: 6070-BEANPRO

Accuracy: Typically 0.3 STD for %mc and 1.0 g/l STD for density

Repeatability: 0.05 to 0.15 STD for %mc Measurement Range: 1 to 35% mc dependant on application

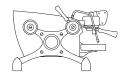
Operating Environment: 0 to 55 °C Dimensions: 325mm x 164mm x 120 mm

Weight: 2.2 kg

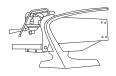
Power Supply: 4 x C size 1.5V Alkaline Batteries Sample Cell: 290ml Volume, 50 – 240g Printer Output: RS232C, 300 or 4800 baud Processor: Intel 8DC31 microprocessor Memory: 35K EPROM, 32K RAM

47

www.brewinggadgets.com



### **こ** ア V ⅄ 広 ム





### SLAYER

### **STEAM 1 GROUP**

Width: 45.7 cm
Depth: 57.1 cm
Height: 36.8 cm
Weight: 38 kg
Single-Phase Power 220V:
220—240V, 50/60 Hz, 2.1—2.4kW



### **SLAYER**

### **ESPRESSO 1 GROUP**

Dimension(WxDxH): 47x58x33 cm Weight: 50 kg Brew Tank: 1.1 liters, 600 watts Steam Tank: 3.3 L, 1,300 W OR 2,000 W

Single-Phase Power: 220-240 V, 50/60 Hz; 9 A; 2.1 – 2.4 kW



### **SLAYER**

### **LP MIRROR 2G**

Dimension(WxDxH):
89x71x43.2 cm
Weight: 100 kg
Brew Tanks: 1.7 L, 600 W (x2)
Steam Tanks: 7.4 L / 3,500 W
Single-Phase Power: 220-240 V,
50/60 Hz, 26 A, 4.7—5.6 kW
Three-Phase Power: 380-415 V3N,
50/60 Hz, 17 A, 4.9—5.7 kW



### **SLAYER**

### LP MIRROR 3 G

Dimension(WxDxH): 113x71x43.2 cm Weight: 139 kg Brew Tanks: 1.7 L, 600 W (x3) Steam Tanks: 12 L / 4,500 W Single-Phase Power: 220-240 V, 50/60 Hz; 35 A; 6.3—7.5 kW Three-Phase Power: 380-415 V3N, 50/60 Hz; 22 A; 5.8—6.5 kW



### **SLAYER**

### LP BONE BEIGE 2G

Dimension(WxDxH):
89x71x43.2 cm
Weight: 100 kg
Brew Tanks: 1.7 L, 600 W (x2)
Steam Tanks: 7.4 L / 3,500 W
Single-Phase Power: 220-240 V,
50/60 Hz, 26 A, 4.7—5.6 kW
Three-Phase Power: 380-415 V3N,
50/60 Hz, 17 A, 4.9—5.7 kW



### **SLAYER**

### LP BONE BEIGE 3G

Dimension(WxDxH): 113x71x43.2 cm Weight: 139 kg Brew Tanks: 1.7 L, 600 W (x3) Steam Tanks: 12 L / 4,500 W Single-Phase Power: 220-240 V, 50/60 Hz; 35 A; 6.3—7.5 kW Three-Phase Power: 380-415 V3N, 50/60 Hz; 22 A; 5.8—6.5 kW



### **SLAYER**

### LP BLACK 2G

Dimension(WxDxH): 89x71x43.2 cm Weight: 100 kg Brew Tanks: 1.7 L, 600 W (x2) Steam Tanks: 7.4 L / 3,500 W Single-Phase Power: 220-240 V, 50/60 Hz, 26 A, 4.7—5.6 kW Three-Phase Power: 380-415 V3N, 50/60 Hz, 17 A, 4.9—5.7 kW



### **SLAYER**

### LP BLACK 3G

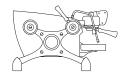
Dimension(WxDxH): 113x71x43.2 cm Weight: 139 kg Brew Tanks: 1.7 L, 600 W (x3) Steam Tanks: 12 L / 4,500 W Single-Phase Power: 220-240 V, 50/60 Hz; 35 A; 6.3—7.5 kW Three-Phase Power: 380-415 V3N, 50/60 Hz; 22 A; 5.8—6.5 kW



### **SLAYER**

### LP GLOSSY WHITE 2G

Dimension(WxDxH): 89x71x43.2 cm Weight: 100 kg Brew Tanks: 1.7 L, 600 W (x2) Steam Tanks: 7.4 L / 3,500 W Single-Phase Power: 220-240 V, 50/60 Hz, 26 A, 4.7—5.6 kW Three-Phase Power: 380-415 V3N, 50/60 Hz, 17 A, 4.9—5.7 kW



### コレヘソヒマ





### SLAYER LP GLOSSY WHITE 3G

Dimension(WxDxH): 113x71x43.2 cm Weight: 139 kg Brew Tanks: 1.7 L, 600 W (x3) Steam Tanks: 12 L / 4,500 W Single-Phase Power: 220-240 V, 50/60 Hz; 35 A; 6.3 – 7.5 kW Three-Phase Power: 380-415 V3N, 50/60 Hz; 22 A; 5.8 – 6.5 kW



### SLAYER LP TURQUOISE BLUE 2G

Dimension(WxDxH):
89x71x43.2 cm
Weight: 100 kg
Brew Tanks: 1.7 L, 600 W (x2)
Steam Tanks: 7.4 L / 3,500 W
Single-Phase Power: 220-240 V,
50/60 Hz, 26 A, 4.7—5.6 kW
Three-Phase Power: 380-415 V3N,
50/60 Hz, 17 A, 4.9—5.7 kW



### SLAYER LP TURQUOISE BLUE 3G

Dimension(WxDxH): 113x71x43.2 cm Weight: 139 kg Brew Tanks: 1.7 L, 600 W (x3) Steam Tanks: 12 L / 4,500 W Single-Phase Power: 220-240 V, 50/60 Hz; 35 A; 6.3 – 7.5 kW Three-Phase Power: 380-415 V3N, 50/60 Hz; 22 A; 5.8 – 6.5 kW



### **SLAYER**

### ESPRESSO - V3 2G

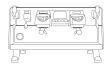
Dimension(WxDxH):
77.5x67.5x43.5 cm
Weight: 100 kg
Brew Tanks: 1.7 L, 600 W (x2)
Pre-Heat Tanks: 3.3L, 1000 W
Steam Tanks: 7.4 L, 3,500 W
Single-Phase Power: 220-240 V,
50/60 Hz; 26 A; 5.7—6.9 kW
Three-Phase Power: 380-415 V3N,
50/60 Hz; 17 A; 5.7—6.9 kW



### **SLAYER**

### ESPRESSO - V3 3G

Dimension(WxDxH): 103x67.5x43.5 cm Weight: 139 kg Brew Tanks: 1.7 L, 600 W (x3) Pre-Heat Tanks: 5.4 L, 1000 W Steam Tanks: 12 L, 4,500 W Single-Phase Power: 220-240 V,50/60 Hz; 35 A; 7.3—8.7 kW Three-Phase Power: 380-415 V3N, 50/60 Hz; 22 A; 7.3—8.7 kW



## Victoria Arduino



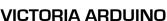


Available









### **EAGLE ONE PRIMA**

The one group espresso coffee machine ready to bring wherever and whenever the VICTORIA ARDUINO coffee experience. We called it this way because we believe it is the first step towards a new frontier and will overcome many boundaries.



Available







### VICTORIA ARDUINO

### **MAVERICK GRAVIMETRIC 2G**

The most startling innovation is that it allows the barista to switch from espresso to Pure Brew coffee at the touch of a button, that's genius, but only scratching the surface.



Colors Available BS

w O В

### **VICTORIA ARDUINO**

### **MAVERICK GRAVIMETRIC 3G**

T3 Genius technology has been developed to provide the barista with absolute control over their brew by providing them with the tools to allow for meticulous precision, resulting in outstanding and performance unrivalled efficiency.



Available

BS

W 0





Colors Available RS

VICTORIA ARDUINO

**MAVERICK** 

**VOLUMETRIC 3G** 

Width: 1056 mm

Depth: 745 mm

Height: 433 mm

Group Height: 100 mm

Power: 8700 W

Net Weight: 115 Kg

W 0





Colors Available SC

W В 0

### VICTORIA ARDUINO

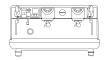
### **EAGLE ONE** 2G

Width: 758mm Depth: 576mm Height: 437mm Cup warmer : 336 x 667 mm Group Height: 105mm Coffee Boiler Capacity (L): 0.14 Steam Boiler Capacity (L): 7

### VICTORIA ARDUINO

### **MAVERICK VOLUMETRIC 2G**

Width: 806 mm Depth: 745 mm Height: 433 mm Group Height: 100 mm Power: 6900 W Net Weight: 90 Kg



## Victoria Arduino





Colors Available

 $\bigcirc$ 



Colors Available SC

w 0



Colors Available SC

W  $\bigcirc$ 

### **VICTORIA ARDUINO**

### **EAGLE ONE 3G**

Width: 988mm Depth: 576mm Height: 437mm Cup warmer : 336 x 897 mm Group Height: 105mm Coffee Boiler Capacity (L): 0.14 Steam Boiler Capacity (L): 7

### VICTORIA ARDUINO

### **EAGLE TEMPO NEO 2**G

Height (mm): 416 Width (mm): 825 Depth (mm): 650 Voltage (V): 220-380 Frequency: 50/60 Hz Watt (W): 6000 Coffee Boiler Capacity (L): 0.14 Steam Boiler Capacity (L): 8

### **VICTORIA ARDUINO**

### **EAGLE TEMPO NEO 3G**

Height (mm): 416 Width (mm): 1055 Depth (mm): 650 Voltage (V): 220-240 Frequency: 50/60 Hz Watt (W): 7400 Coffee Boiler Capacity (L): 0.14 Steam Boiler Capacity (L): 8



Colors Available SC

w 0

SC



Available

SC 

0

В

### **VICTORIA ARDUINO**

### **BLACK EAGLE VOLUMETRIC 2G**

T3 technology allows the barista to set three independent temperatures for the brewing group, the water infusion, and the steam. Giving control of the water supply's thermal accuracy that results in temperature stability and ultimately in a perfect espresso.

### **VICTORIA ARDUINO**

### **BLACK EAGLE GRAVIMETRIC 2G**

Gravitech gives users a higher level of consistency and control over coffee brewing with maximum precision. Baristas can set the weight of ground coffee and liquid in the cup for each blend. The display group shows the principal parameters: brewing time and weight in the cup.



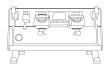
Colors Available

0

### **VICTORIA ARDUINO**

### **BLACK EAGLE GRAVIMETRIC 3G**

T3 Genius technology has been developed to provide the barista with absolute control over their brew by providing them with the tools to allow for meticulous precision, resulting in outstanding performance and unrivalled efficiency.



## Victoria Arduino





Colors Available SC

w O





Colors Available SC

w O



Colors Available SC

w O В

### **VICTORIA ARDUINO**

### BLACK EAGLE VOLUMETRIC 3G

The VA388 "talks" to the barista and shares all the information provided by the T3 systems. The TFT display gives the barista all data in real time to offer the customer the best espresso. The display for each group shows the barista the temperatures of the steam boilers, the coffee and the group, the delivery time and the amount of liquid in the cup.

### **VICTORIA ARDUINO**

### WHITE EAGLE DIGITAL 2G

White Eagle is part of Ongreening, a platform dedicated to environmental sustainability and spreads the most reliable green construction practices around the globe while encouraging to share information and knowledge.

### **VICTORIA ARDUINO**

### WHITE EAGLE DIGITAL 3G

Coffee machine that responds to the new needs of the specialty coffee shops, making it possible to have it with raised groups to use different types of cups. The White Eagle encourages the relationship between barista and customer.



### VICTORIA ARDUINO

### **MYONE**

MYONE is your Mythos One with a new design and new accessibility.
75mm burrs fixed speed

timed version.

O White Black

### VICTORIA ARDUINO

### **MYTHOS MY75**

Burr Size (mm): 75 Burr Type: Flat Hopper Capacity (kg): 1.5 Display Type: Digital



### VICTORIA ARDUINO

### **MYTHOS MYG75**

Burr Size (mm): 75 Burr Type: Flat Hopper Capacity (kg): 1.5 Display Type: Digital



### VICTORIA ARDUINO

### **MYTHOS MYG85**

Burr Size (mm): 85
Burr Type: Flat
Display Type: Digital
Hopper Capacity (kg): 1.5
Bean Hopper Capacity:
1.5kg
Grinding Speed (gram/sec):
4 - 4.5
Weight: 24.7 Kg









### **VITRIFRIGO**

### FG MILK COOLERS SERIES -FG10I DGT

### ID: FG 10i DGT

Total volume It: 7.5

Net weight kg: 14
Power supply: 220-240V/50Hz 220V/60Hz (optional 115Vac - 60Hz)

Overall width mm: 225 Overall height mm: 392 Overall depth mm: 462

Milk level sensor: yes (optional)

FG10 DGT series are equipped with a digital thermostat, which combined with the stainless steel sensor, allows to get an exact milk temperature control.

53

www.brewinggadgets.com









WARING XTREME HI-POWER BAR BLENDER

#### ID: WARIMX1500XTXSEK

Capacity 2Ltr Dimensions 539(H) x 228(W) x 241(D) mm Power Type 1.5kW, 6.5A Speed 1,500 to 20,000 rpm



WARING RAPTOR 640Z CLEAR BLENDER JAR

#### **ID: WARICAC95**

Features: BPA Free NSF Listed Stackable



WARING TORQ 2 BAR BLENDER TBB160K

#### ID: WARITBB160P6K

Capacity 1.4Ltr | 491/4oz Dimensions 397(H) x 292(W) x 229(D)mm Voltage 230V



**WARING** 

### BLENDER JAR WITH BLENDING ASSEMBLY AND LID

#### ID: WARICAC89

Features:
BPA Free
NSF Listed
Stackable
Jar Size: 64 Ounces



**WARING** 

### HEAVY DUTY SINGLE SPINDLE DRINKS MIXER

#### ID: WARIWDM120TXK

Dimensions 501.65(H) x 177.8(W) x 203.2(D) mm Material Powder Coated Steel Voltage 220-240V Weight 6.577089kg



**WARING** 

### **ICE CRUSHER IC20K**

#### ID: IC20K

Capacity 2.4Ltr
Dimensions 440(H) x 190(W) x
250(D)mm
Output 30kg/hr
Power Type 0.7kW, 230V, 3.3 Amp
single phase.



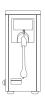
### WARING LARGE PANINI GRILL WPG250K

### ID: WARIWPG250K

Dimensions 241(H) x 406(W) x 445(D)mm Dimensions - cooking area 363 x 275mm Material Stainless Steel & Cast Iron Power Type 2.4kW, 10.5A









# WPM PROSTEAM AUTOMATIC STEAMER V2 BLACK

### ID: MS-130T

Materials: Stainless Steel
Capacity: 800ml
Voltage (V): 220 – 240 V/50 Hz
Power (W): 1450
Dimensions(LXWXH mm): 140 X 380 X 340
Weight: 6.7kg
Range: -40 – 90 (Degrees Celsius)
Fully Automatic
Target Temperature can be (+/-1°C & +/-1°F) and the steam generation will stop automatically when the target temperature is reached.
Temperature range: 40-90(°C) / 104 - 194(°F)





### **XYLEM**

### FLOJET BOTTLED WATER SYSTEM

#### ID: BW5003-000A

Max Pressure: 40 PSI (2.76 bar)
Dimensions(mm):
74.93H x 130.05W x 193.54D
Voltages: 230 VAC
Amp Draw: 230 VAC, 0.2 amp max
Cycles: 50/60 Hz for AC models
Weight: 2.04 kg
Long Life Motor Ensures years of reliable operation.
Flojet Diaphragm Pump Provides dependable run dry capabilities, extending the life of the pump.
Quick Disconnect Ports Allows for easy

wand replacement in seconds.

Quiet Operation Equipped with noise dampening rubber feet to minimize noise pollution.

Thermal Protection Prevents overheating, protecting the pump and control box from





### **XYLEM**

### **FLOJET BW5000 SERIES**

### ID: BW5003-020A

Max Flow Rate: 1.6 (gpm) 6.0 (lpm) Max. Pressure: 35 (psi) 2.4 (bar)

Dimensions:

255H x 370L x 185D (mm) 10H x 14.6L x 7.3D (inches) Voltage: 230 (VAC)

Amp Draw : 1.2A Max

Frequency: 50/60 for AC models (Hz)

Wet Weight: 3.4 (kg) 7.5 (lb)

The Flojet BW5000 Series Bottled Water Booster System is a single solution engineered to support multiple mobile coffee machines, with numerous groups, particularly when there is no direct access to water mains.









### 9BARISTA ESPRESSO MACHINE

ID: 9BARISTA-3

9Barista is beautifully simple. It has no electronics and only one moving part. The machine produces professional-quality espresso by using a new, patented technology that sets it apart from all other espresso machines.



## 9BARISTA INDUCTION ADAPTOR PLATE

ID: INDUCTION-PLATE

Diameter: 110mm
Composition: Diffusion bonded aluminium and stainless steel.
Our induction stove adaptor plate for the 9Barista. We recommend starting on a medium heat on a small induction zone and increasing until the desired brew times are achieved.



### 9BARISTA BASKET CAP

ID: BASKET-CAP

A replacement Basket Cap to fit all 9Barista espresso machines. The basket cap fits inside the 53mm filter basket, and helps to keep the ground coffee is position.



### 9BARISTA OVERHEAT REPAIR KIT

ID: OVERHEAT-KIT

If 9Barista is left on the cooker for a long time (hours), and has got very hot, a few components will need replacing.









### **ABLE BREWING**

### **DISK NORMAL**

ID: ABCFDS

Stainless Steel Fits AeroPress® 100% Made in USA by Able Brewing Packaging: 100% post-consumer recycled FSC certified



### **ABLE BREWING**

### **DISK FINE**

ID: ABCFDF

Stainless Steel Fits AeroPress® 100% Made in USA by Able Brewing Packaging: 100% post-consumer recycled FSC certified



### **ABLE BREWING**

### INSULATED HEAT LID FOR CHEMEX

ID: ABHL

Fits all Chemex® coffee makers 2.75 inch diameter Made of food safe elastomer 100% made in USA



### **ABLE BREWING**

### KONE FILTER FOR CHEMEX

ID: ABHL

Fits 6, 8 and 10 cup Chemex® coffee makers.

Fits Ratio Eight, Technivorm Moccamaster and Bonavita automatic drip brewers.

13cm diameter, 10.16cm height. Certified food-safe stainless steel and plastic.

Designed by Able in Portland, Oregon.
Assembled in China.



### **ABLE BREWING**

### KONE FILTER FOR HARIO V60

ID: ABKMCF

Fits all Hario V60 02 coffee drippers.
Certified food-safe.
4" diameter, 3" height.
Designed by Able in Portland, Oregon.
Assembled in China.

### acaia



### ACAIA ORBIT COFFEE GRINDER

#### ID: AOT004

The grinder is single-dosing friendly with features like an automatic cleaning purge that helps to reduce retention when grinding. If you prefer to pair with an Acaia Lunar, you can also activate Orbit's grind by weight function and enjoy an effortless dosing experience. It is built and designed with Acaia's proprietary technology from the motor driver to the companion app, offering advanced control of RPM and overall energy savings.



### ACAIA ION BEAM

#### ID: AIM002

Designed to work both as a portable accessory for different grinders, or to be mounted on the Orbit, our latest accessory solves the common problem of static generated during the grinding process.



### ACAIA ORION BEAN DOSER

WHITE ID: A0102 GREY ID: A0101 NANO ID: A0N301

The Orion is designed for achieving precise and customizable coffee bean dosing. An ideal tool for cupping sessions, seamless on-demand dosing in cafes, and effortless coffee blending.



### ACAIA LUNAR BLACK & WHITE

White ID: ALO10 Black ID: ALO08

Product Weight: 265 g ± 5 g Product Dimensions: W: 105 mm L: 105 mm H: 15 mm Maximum Capacity: 2000 g / 70.55 oz Minimum Weight: 0.1 g



## ACAIA LUNAR PORTAFILTER WEIGHING PLATE

ID: AA007

Material: Aluminium, EVA, Neodymium magnet Size: 160 x 80 x 3.3 mm Inside The Package: 1 x Portafilter Weighing Plate for acaia lunar



### ACAIA LUNAR BASE

ID: AA009

Replacement aluminum inner base 4 mm on all sides of the Lunar Easy to assemble, includes all necessary hardware and tools Designed for heavy or commercial use

### acaia





### ACAIA PEARL S BLACK & WHITE

White ID: PS003 Black ID: PS004

Dimensions: 160mm(W) X 160mm(L) X 32mm(H)

Weight: 606 g/1.3 lb Capacity: 6.6 lbs / 3 kg May: 3000 g/Min: 0.1 g

Max: 3000 g/Min: 0.1 g Measuring Units: oz,g

It provides all the help you will need to make that perfect cup of coffee with its essential brewing modes, real time flow-rate display and the all new built-in Acaia interactive coffee brewing guide.



## ACAIA PEARL PITCH BLACK & CALSSIC WHITE

White ID: APO07 Black ID: APO09

Product Weight: 500 g  $\pm$  5 g Product Dimensions: W: 160 mm L: 160

mm H: 32 mm

Maximum Capacity: 2000 g / 70.55 oz Minimum Weight: 0.1 g It has all the classic features that users love. This time with an even more thoughtful design to make coffee brewing an experience in precision, pleasure, and ease.



## ACAIA PEARL & LUNAR CARRYING CASE

PEARL CASE ID: AA035 LUNAR CASE ID: AA013

The Pearl and Lunar Carrying case is an Eva foam case designed to provide protection for your scale during travel. The clamshell case is custom fit for Pearl & lunar which secures with a zipper.



### ACAIA DOSING CUP

ID: AA019

Size: Medium

Designed to allow for the quick and easy transfer of coffee between grinder and portafilter, this stainless steel cup will help minimize waste and contribute to a cleaner workflow on bar.

Width: Inner Diameter: 56 mm Height: 80 mm (3.15 in)

Weight: 139 g Capacity: 85±5 g Material: Stainless Steel



### ACAIA TITAN BREW STAND

ID: AA011

Material: Aluminum Alloy Weight: 728g Dimensions: 20.2cm (W) x 20.2cm (H) x 18.7cm (D)



### ACAIA TEA SCOOP

ID: AL001

Material: Aluminum Small: 5.7g Large: 10.2g

Small(mm): 409(W) x 65(L) x 8(H) Large(mm): 45(W) x 100(L) x 9(H)



## **ACME**





## ACME EVOLUTION CUPS & SAUCERS SET OF 6

Set of 6 Cups and 6 Saucers
Elegant, high quality, durable porcelain
Easier to hold and more stackable
Thick walled base for durability and
heat retention
Smoother interior gradient that makes it
nicer to pour coffee and milk into
Dishwasher safe



### ACME BOBBY MUG 300ML

Outside diameter: 82 mm

Base diameter: 48 mm
Height: 76 mm
Volume: 300ml
Has been designed a range of mugs
that embody all the feelings of comfort
form and function for the home and
cafe user. By using magnesium porcelain, we were able to achieve a lighter,
finer cup that's still strong.



### ACME UNION MUG 230ML

Outside diameter: 86mm
Base diameter: 74mm
Height: 87mm
Volume: 230ml
The Acme 230ml Union mug is perfect
for a hearty milk-based coffee or
filter coffee. Modelled after a 1930's
Aotearoa, New Zealand rail union
cafeteria mug. Comes in a range of
three beautiful colours plus white and
eggshell.

### **AEROPRESS**



O



### **AEROPRESS**

### **GO TRAVEL PRESS**

ID: 15R11

Delicious coffee anywhere: Optimized for traveling, camping, boating or just at work

Simple: Smart design is easy to use and clean up takes seconds



### **AEROPRESS**

### **COFEE MAKER**

ID: 85R11

Rapid, total immersion brewing process makes delicious full flavored coffee without bitterness Makes 1 to 3 cups per pressing in

about one minute



BLACK BLUE GREEN PINK PURPLE RED CLEAR

### AEROPRESS COLOR COFEE MAKER

Aeropress iconic press, made with the same patented technology, now available in 7 colors, shatterproof Tritan<sup>TM</sup>. Cool enough for display, tough enough for the road.



### **AEROPRESS**

### PAPER MICRO-FILTERS

ID: 81R24

Replacement Filter Package for the Aeropress Coffee & Espresso Maker Filter

Diameter: 6.4cm Quantity: 350 Micro-Filters/pack



### **AEROPRESS**

### REPLACEMENT CAP

ID: ABTC

Replacement filter cap for Aerobie
Aeropress coffee maker
Same size, color, and material as the
original part
Guaranteed to fit Aerobie Aeropress
BPA-Free Polypropylene Plastic



### **AEROPRESS**

### **COFEE MAKER XL**

ID: XL005

Our iconic press, made with the same patented technology, now with double the capacity. Includes a 20 oz carafe made of crystal-clear shatterproof Tritan



### **AEROPRESS**

### PAPER MICRO-FILTERS XL

ID: XLFCS

Designed for use with the AeroPress XL coffee maker, our paper micro-filters are an essential part of the brewing process that keep grounds from entering your cup.





### **AEROPRESS**

### GO PLUS

ID: XLFCS

The AeroPress Go Plus is a complete travel coffee system — you can unpack it, brew our velvety smooth, signature brew and repack the press back into the custom tumbler that doubles as a storage container – all in about 2 minutes









## AGRATRONIX PORTABLE COFFEE MOISTURE TESTER WITH CASE

### ID: 8150

Easy to operate

Measures both green and parchment coffee beans
 More accurate than scoop type testers
 Easy basic mode or advanced precision
 calibration mode to match local elevator table top
 moisture testers

Averaging capabilities displays running average
 of tests
 Back light display

Higher-frequency, capacitive circuit insures
 accuracy











### ARAB DALLA ARABIC COFFEE MAKER

### ID: JLS-170E

There is no doubt that Arabian Coffee it still represents nobility and generosity of the Arab and also taste distinctive, Arabian Coffee fans does not like any other coffee taste that are not prepared using known methods and materials, and of main known problems of preparing arabian coffee is the knowledge of the correct preparion methods which is not available out side home, thats why Arab Dalla was developed to make it easy to prepare delicious coffee any where.









### **BARISTA HUSTLE**

### TAMPER WITH CASE 58.4MM

#### ID: 3001MB58

The most repetitive motion behind bar deserves better. The Tamper's 58.4mm diameter fits a VST basket exactly while the unique double flange not only eliminates the frustrating vacuum effect but also helps keep you vertical. Made with military-spec type III hard anodized aluminium with a 304 stainless steel flat base, the Barista Hustle Tamper is durable but lightweight to minimize fatigue.



### **BARISTA HUSTLE**

### **AUTOCOMB**

### ID: BHACOO1

Our long-awaited solution to the espresso grind distribution problem. A hand-powered WDT tool built for speed and durability.

The AutoComb spins 12 carefully arranged needles at high speed. This movement mechanically fluidises the grinds organising them into a fluffy and homogenous mass ready for tamping.



### **BARISTA HUSTLE**

### THE COMB

#### ID: BHCMBI

Silicone Rubber handle
501 Grade Stainless Steel Material
Rounded needles for safety
25 pockets and 30 needles
0.35mm diameter
Take on the Weiss Distribution
Technique or WDT; one of the longest
standing espresso distribution
methods. The handle is made of soft
silicone rubber with 25 thoughtfully
placed holes for a wide array of needle
comb-inations.



### BARISTA HUSTLE TITAN BREW STAND

### ID: 3003SSR58 For 58mm Basket

304 stainless steel material
Mirror Finish
Cleanliness is next to baristaliness.
If your workflow involves coffee
grinds and a portafilter, chances
are the Ring can help. Magnetised,
mirror polished interior, and fully
stainless steel; we couldn't make it
any better.



### **BARISTA HUSTLE**

### **TEA SCOOP**

### ID: CB24PC-Pack

Comes with 24 x bowls
100% food grade high density
polyethylene (HDPE)
Stackable
Heat-preserving
Ceramic cupping bowls are far
from perfect. They're expensive to
ship, break easily, and steal heat
from the coffee.









### BARISTA SPACE BLACK TAMPING STATION

ID: T1-53

For 53mm portafilter
For optimising the tamping pressure
Ensures optimum espresso extraction
The rubber ring ensures the filter holder
sits gently and doesn't slide around
during tamping
Not dishwasher-safe



### BARISTA SPACE GOLD MILK PITCHER FOR LATTE ART

350ML ID: F9 450ML ID: G2 600ML ID: F10

Stainless Steel 304 It's Food Safe Won't Rust or Stain Sharp Spout The Handle comfortable touch Cool Creative Mark



### BARISTA SPACE RAINBOW MILK PITCHER FOR LATTE ART

350ML ID: F13 450ML ID: G3 600ML ID: BS-600MLSRAINBOW

Stainless Steel 304
It's Food Safe
Won't Rust or Stain
Sharp Spout
The Handle comfortable touch
Cool Creative Mark



### BARISTA SPACE SANDY BLACK MILK PITCHER FOR LATTE ART

350ML ID: F7 450ML ID: G1 600ML ID: F8

Stainless Steel 304 It's Food Safe Won't Rust or Stain Sharp Spout The Handle comfortable touch Cool Creative Mark









### **BELLMAN**

### STEAMER

#### ID: CX-25S

Materials:18/10 Stainless Steel,
Durable Bakelite
Dimensions: 17 × 21.5 × 20.5cm
Steam milk that's creamy, silky, and
satisfying.
Compatible: Gas, Electric, Induction,
Campfire



### BELLMAN

### **CAPPUCCINO CX-25P**

#### ID: CX-25S

Materials: 18/10 Stainless Steel,
Durable Bakelite
Dimensions: 17 × 21.5 × 20.5cm
Brews: 3, 6, or 9 Cups
Compatible: Gas, Electric,
Induction, Campfire



### **BELLMAN**

### **CX-25P FILTER PAPER**

### ID: F1009

Material: Paper Quantity: Pack of 100 filters Paper Filters designed specifically to suit the Bellman CX-25P Stovetop Espresso Maker & Milk Steamer



### **BELLMAN**

### TAMPER

### ID: CX-25T

Perfect Fit – Manufactured to be used with the Bellman CX-25 Stovetop Espresso Maker.

Ergonomic Wood-Handle Finish – Just like a professional tamper, held in the palm and able to apply even and level distribution of forces.









### **BIALETTI**

### MOKA EXPRESS 3/6 CUP

3 CUP ID: 1162 6 CUP ID: 1163 Material: Food Grade Aluminum Alloy Induction Safe: No Dishwasher Safe: No

Hand Wash: Yes

### BIALETTI MOKA EXPRESS 3 CUP BLACK & RED

BLACK ID: BE-0004942-BLACK RED ID: BE-0004942-RED

Material: Food Grade Aluminum Alloy Induction Safe: No Dishwasher Safe: No Hand Wash: Yes





### **bonavita**



### **BONAVITA**

### 1L GOOSENECK KETTLE

### ID: BV382510VCEB

Adjustable to precise brewing or steeping temperature in one degree increments, from 140°-212° F Real time temperature display Heat and hold at desired temperature for up to 60 minutes Gooseneck spout for precise pour control

Brushed stainless steel and BPAfree plastic construction 1000 watts for quick heating





### **BONAVITA**

### RECHARGEABLE AUTO TARE SCALE

### ID: BV02001MU

Whether you're brewing a fresh cup of coffee or weighing ingredients for that perfect cake, the Bonavita Rechargable Auto Tare Gram Scale let's you choose how to use it. Pick from auto tare or manual modes while precisely weighing down to a tenth of a gram. Start the count-up timer to know exactly when you're done, or skip the timer and play it by ear!



### brewista





# BREWISTA ARTISAN GOOSENECK KETTLE FULL BLACK & WHITE

WHITE ID: BA10VKBS-WW BLACK ID: BA10VKBS-BB

Ergonomic, comfort-grip handle Gooseneck spout for an easier, more controlled pour Electronic temperature control LCD panel Flash boil and keep warm settings 1.0 Liter capacity



### **BREWISTA**

### **NUTRAMILK**

### WHITE ID: BRNMC2LSAA

Capacity: Produces up to 2 liters of alternative milk

Processes up to 5 cups of nuts for up to 3 cups of alternative butter Motor: 120V, 500W, 3/4hp

Low db. running motor (65 dBa.)

On/Off Switch with red light indicator

Stainless steel double cutting blade

CETL certified

NSF certified



### **BREWISTA**

### NASTY JUG WITH IRVINE QUEK 400ML & 600ML

400ML ID: BX-MP004 600ML ID: BX-MP003

Longer groove and "V" shape spout design give better flow control,

High stability pouring to help you create your own latte art.

The short handle with 2 junction points on the top lets your hand get closer to the pitcher for better pouring control.



## BREWISTA SILVER SMART SCALE II

### WHITE ID: BSSRB2

2020 edition featuring a New Bright Blue Interface for Easier Reading and Some Sleek Colour Changes to the Scale Body Design, The New 2020 Edition Brewista Smart Scale II Looks and Performs Better than Ever.



# Cafelat





# CAFELAT ESPRESSO TAMPER

Materiai :Aiuminium and Stainless Steel Height incl. base :86mm Product Weight :408g Base Dimension: 50mm, 52mm, 54mm & 58mm base Packaging :1 complete tamper with

a tamper seat black per box



# CAFELAT ESPRESSO TAMPER

Material: Bamboo and Stainless
Steel
Height incl. base :86mm
Product Weight :293g
Base Dimension: 51mm, 53mm,
54mm, 58mm & 58.5mm base
Packaging :1 complete tamper per
box



# CAFELAT KNOCKBOX LARGE TUBBI

ID: 101

Material: ABS plastic, silicone, rubber and stainless steel. Height incl. base :15cm Product Weight :408g Packaging : 1 Complete large tubbi per box



PROFITEC/ROCKET/

ID: 278

0

NUOVA SIMONELLI 8.3MM APPIA/OSCAR/ MUSICA ID: 359



NUOVA SIMONELLI / VICTORIA ARDUINO 9MM AURELIA / BLACK EAGLE / WHITE EAGLE ID: 360

#### **CAFELAT**

# SILICON GROUP GASKETS

Our own group gaskets made from food grade FDA silicone. Unlike regular gaskets that are made from rubber these do not have any smell or taste whatsoever, and are easy to change since they will not bake rock hard like rubber does.









# CAFETTO

#### **EVO 500GM JAR**

#### ID: E29160

Registered for use in organic systems, Evo® is the premium cleaner for professional espresso machines using organic coffee.



## **CAFETTO**

#### **MFC GREEN**

#### ID: E27885

An organic liquid cleaner designed to remove milk residues from milk lines, frothers and parts on automatic espresso machines 1L bottles with dispensing chamber



## **CAFETTO**

### **MFC BLUE**

#### ID: E14005

A high performance alkaline milk line cleaner designed for machines used at a high frequency. 1L bottles with dispensing chamber



#### **CAFETTO**

### LOD GREEN

#### ID: E25482

An eco-friendly liquid descaler which rapidly and easily removes lime scale and calcium build up from metal surfaces in contact with hot water such as espresso machine water tanks, coffee brewing and other hot water equipment.



#### **CAFETTO**

### **GRINDER CLEANER**

#### ID: E29760

Cafetto Grinder Clean effectively removes coffee oils, deposits and flavoured coffee odours from grinder burrs and casings. Available in 430g jars



#### **CAFETTO**

N10 ESPRESSO MACHINE CLEANING TABLETS

#### ID: E11046

120 Tablets
Safely and completely removes
coffee oils and residue from
selected super-automatic espresso
machines.









### **CAFETTO**

# J25 ESPRESSO MACHINE CLEANING TABLETS

ID: E29941

40 Tablets
Formulated to dissolve in automatic cleaning cycles to provide optimal cleaning performance.



#### **CAFETTO**

# S15 ESPRESSO MACHINE CLEANING TABLETS

ID: E29736

100 Tablets
Safely and completely removes
coffee oils and residues of
selected super-automatic espresso
machines.



#### **CAFETTO**

# INVERSO MILK JUG & CROCKERY CLEANER

#### ID: E29941

A unique blend of ingredients that targets and removes dried on milk residues from pitchers, jugs and steam wands. Available in 750g jars



## **CAFETTO**

CHILL – COLOUR INDICATING COLD BEVERAGE CLEANER

ID: E11843

Clean and remove water scale from cold beverage machines including blenders, soft serve, Nitro, slushie, gelato and granita machines.



#### **CAFETTO**

S15 ESPRESSO MACHINE CLEANING TABLETS

ID: E10149

Maintain clean coffee machine equipment and work areas with the help of Cafetto® Barista Wipes.



#### **HAYNES**

LUBRI-FILM PLUS - 40Z

ID: E28262

Food Grade Lubricant Lubricant for all types of food processing equipment. Colorless, Odorless, Tasteless, Non-Toxic NSF rated H1 Kosher and Halal Certified











### CDN

# EXTRA BIG DIGIT TIMER

#### ID: TM15

Measurement Range: 100 minutes by min/sec Counts up & down Extra big digit Loud and long alarm Stop and restart Last count recall Counts up after zero Food-safe ABS plastic 3-way mounting: magnet/stand/ loop 1.5V AAA IEC LR03 Alkaline (included)

# **CDN**

# CDN MINI Timer, black

#### ID: TM-28-BK

Measurement Range: 100 hours by min/sec
Counts up & down
Extra big digit
Last count recall
Mounting: magnet
2 1.5V Button IEC LR44 Alkaline
(included)
The new CDN Mini Timer (TM28)
is just 2.1 by 2.75 inches, offering the simplicity of intuitive ease of use, counting up or down by minutes and seconds for up to 100 minutes. Extra big digits, last count recall and magnet mounting add to its appeal.







# CHEMEX® Pure Design. Pure Flavor.®





#### **CHEMEX**

### **FUNNEX**<sup>TM</sup>

#### ID: CM-FNX

Materials:Double walled pure borosilicate glass & silicone gasket Filters: FP-2 & FP-2N Bonded filters Capacity: 5 to 15oz. cup Height: 11.5cm, Diameter: 10.79cm



# CHEMEX

# 3 CUP CLASSIC COFFEEMAKER

#### ID: CM-1C

Made of non-porous Borosilicate glass which will not absorb odors or chemical residues Capacity: 1 Pint Height: 8 1/4" Diameter: 3"



## **CHEMEX**

# 6 CUP CLASSIC COFFEEMAKER

#### ID: CM-6A

Made of non-porous Borosilicate glass which will not absorb odors or chemical residues Capacity: 30 Ounce Height: 8 1/2" Diameter: 5 1/8"



# **CHEMEX**

# 8 CUP CLASSIC COFFEEMAKER

#### ID: CM8A

Made of non-porous Borosilicate glass which will not absorb odors or chemical residues. Capacity: 40 Ounce Height: 9" Diameter: 5 1/4"



#### **CHEMEX**

# HALF MOON 3 CUP FILTERS

#### ID: FP-2

Cone-shape ensures uniform extraction for pure coffee flavor Thicker (20-30% more than the competition) specialty fiber filter design keep bitter elements, oils, and grounds in their place (and out of your cup)

100 filters per pack
ID: FP-2



### **CHEMEX**

# PRE-FOLDED CIRCLES

#### ID: FC-100

Cone-shape ensures uniform extraction for pure coffee flavor Prefolded for convenience Will fit most other cone-shaped filter coffeemakers 6/8 cup circle 100 filters per pack ID: FC-100



## **CHEMEX**

# DOUBLE WALLED COFFEE MUG

#### ID: MG-X-Store

Not only provides extra insulation but also holds the shape of the CHEMEX® coffeemaker when filled with coffee Capacity: 10 oz.

# -=COMANDANTE=





#### COMANDANTE

## C60 BARACUDA NAUTILUS BLUE

ID: 4139

Equipped with the largest and most advanced burr among the Comandante mills, which enables even and fast grinding.



### **COMANDANTE**

# C60 BARACUDA VELVET STEEL

ID: 4073

The new GX50 Gold Clix setting, ensuring exceptional precision and a variety of grind settings for filter coffee to espresso.



#### COMANDANTE

# X25 TRAILMASTER -DUNE COFFEE GRINDER

ID: 3559

The new Comandante® X25
TRAILMASTER® is a sturdy, robust
and lightweight coffee grinder.
Engineered for adventure.



## **COMANDANTE**

# MK4 COPPER MOUNTAIN

ID: 3530

Reworked internals and an unbreakable polymer-glass Bean Jar, the Comandante® C40 Mk4 offers improved workflow, weight, and durability.



#### COMANDANTE

# MK4 AMERICAN CHERRY

ID: 3305

Reworked internals and an unbreakable polymer-glass Bean Jar, the Comandante® C40 Mk4 offers improved workflow, weight, and durability.



#### COMANDANTE

### MK4 BLACK

ID: 3305

Reworked internals and an unbreakable polymer-glass Bean Jar, the Comandante® C40 Mk4 offers improved workflow, weight, and durability.



# COMANDANTE MK4 SUNSET

ID: 3529

Reworked internals and an unbreakable polymer-glass Bean Jar, the Comandante® C40 Mk4 offers improved workflow, weight, and durability.



# COMANDANTE MK4 ALPINE LAGOON

ID: 2014 - MK4

Reworked internals and an unbreakable polymer-glass Bean Jar, the Comandante® C40 Mk4 offers improved workflow, weight, and durability.



# COMANDANTE MK4 SNOW WHITE

ID: 2007 - MK4

Reworked internals and an unbreakable polymer-glass Bean Jar, the Comandante® C40 Mk4 offers improved workflow, weight, and durability.



# **=COMANDANTE**



# **COMANDANTE**

# MK4 RACING GREEN

ID: 3791

Reworked internals and an unbreakable polymer-glass Bean Jar, the Comandante® C40 Mk4 offers improved workflow, weight, and durability.



## **COMANDANTE**

### MK4 LIQUID AMBER

ID: 3307

Reworked internals and an unbreakable polymer-glass Bean Jar, the Comandante® C40 Mk4 offers improved workflow, weight, and durability.



### COMANDANTE

### **BEAN JAR BROWN**

ID: 1721

4 pack of spare bean jars for Comandante grinders. The lids are included. Colour: Clear, Brown Material: Glass Package: 4 pieces



#### COMANDANTE

# BABY & ASPHALT BLACK BEAN TRAY

BABY ID: 3506 ASPHALT ID: 3507

Baby Capacity: approx. 100g green

coffee
Asphalt Capacity: approx. 250g green

coffee

Material: PP impact copolymer, 100% recyclable

Made in Germany



### **COMANDANTE**

# BABY & ASPHALT WHITE BEAN TRAY

BABY ID: 3502 ASPHALT ID: 3503

Baby Capacity: approx. 100g green coffee

Asphalt Capacity: approx. 250g green coffee

Material: PP impact copolymer, 100% recyclable
Made in Germany



#### COMANDANTE

#### C40 MK3 KNOBS

BIG JOE NATURAL OAK ID: 1535 LACQUERED BLACK ID:1536 SMOKED NATURAL OAK ID:1534

Spare Big Jeo Natural Oak, Lacquered Black & Smoked Natural OAK knob for Comandante C40 MK3 grinder Made of natural oak wood



# COMANDANTE RED CLIX RX35

ID: 1960

Horizontal shift per click of Target Maximum in bimodal Normal Distribution of total particles. Change of particle size per click (typical): 15 Micron / 0,015 mm Narrow Blade Gap at burr exit: 5,5 Micron per click (typical)



# COMANDANTE LONG NECK BRUSH

ID: 4006

The Comandante Long Neck
Brush #6 is a well-crafted cleaning
tool produced in Germany's
Black Forest and made from
oiled oak wood and natural
horsehair, designed specifically for
maintaining Comandante coffee
grinders.



# COMANDANTE TRAVEL BAG BLACK

ID: 1883

The Comandante C40 Travel Bag is designed to help you easily and safely transport your Comandante Grinder. Use it to pack the essentials and brew wherever you go!









# **CUPTIMO**

# MANUAL VACUUM COFFEE BREWER

#### ID: CUPTIMO

Full flavor because of zero-bypass vacuum extraction: As all brewing water is pulled through the full height of the coffee bed, an even, efficient extraction is achieved and the occurrence of channeling is minimized.

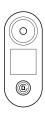
Reduced bitterness and astringency through the reduced brew time and because all water has to pass through the full height of the coffee bed, effectively filtering out the big coffee compounds causing astringency.

Grind size according to taste preference: Most brewing methods require a specific grind size to work properly. cuptimo offers the possibility to choose grind size of a very wide range (2 to 20+clicks on the Comandante Grinder). Finer grinds make it easier to extract light roasts as well as producing an even extraction as the particle size variation is reduced.

www.brewinggadgets.com



# **DiFluid**





# **DIFLUID**

# TDS R2 EXTRACT REFRACTOMETER

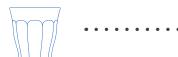
## ID: R2 EXTRACT

Range: 0.30% TDS Resolution: 0.01% Accuracy: ± 0.03% Battery: 430mAh Precision: ± 0.02%

Operating Temperature : 50 C- 400 C
Capable of displaying more data for more testing options.

675% better temperature conductivity for an incredibly stable measurement.

Advanced temperature compensation via special micro calibration layer.







#### **DURALEX**

# PICARDIE CLEAR GLASS 6 SET OF 9CL

#### ID: 1023AB-9CL-6PC

Known as the "original French tumblers", the tempered Picardie glasses are functional and stylish - they feel extremely comfortable in your hand. Named after the Picardie province in northern France, this region is the heartland of French gothic cathedrals. The Picardie tempered glasses are suitable for hot or cold drinks and conveniently stackable. Microwave and dishwasher safe, impact and chip resistant, extremely durable and the perfect weight. Made in France.

Capacity: 3.1 oz / 9 cl Diameter: 2 1/2" / 6.45 cm Height: 2 5/8" / 6.7 cm









### **DURALEX**

# PICARDIE CLEAR GLASS 6 SET OF 16CL

#### ID: 1025AB06A2111

Known as the "original French tumblers", the tempered Picardie glasses are functional and stylish - they feel extremely comfortable in your hand. Named after the Picardie province in northern France, this region is the heartland of French gothic cathedrals. The Picardie tempered glasses are suitable for hot or cold drinks and conveniently stackable. Microwave and dishwasher safe, impact and chip resistant, extremely durable and the perfect weight. Made in France.

Capacity: 5.4 oz / 16 cl Diameter: 3" / 7.5 cm Height: 3 1/8" / 7.83 cm









# ECOTACT 80 HERMETIC BAG

#### ID: ECOTACT 80

Suitable for: 50-70kgs / 110-154 lbs of Green Coffee Beans/Cacao beans Dimension: 762mm (W) x 1270mm (L) Standard Packing per Box: 200 Pcs Gross Weight per Box: 33.00 Kg



# **ECOTACT**50 HERMETIC BAG

#### ID: ECOTACT 50

Suitable for: 35-45kgs / 77-99 lbs of Green Coffee Beans/Cacao beans Dimension: 650mm (W) x 1150mm (L) Standard Packing per Box: 200 Pcs Gross Weight per Box: 27.00 Kg



# ECOTACT 40 HERMETIC BAG

#### ID: ECOTACT 40

Suitable for: 25-35kgs / 55-77 lbs of Green Coffee Beans/Cacao beans Dimension: 558mm(W) x 940mm(L) Standard Packing per Box: 300 Pcs Gross Weight per Box: 27.00 Kg



### **ECOTACT**

# **25 HERMETIC BAG**

#### ID: ECOTACT 25

Suitable for: 15-23kgs / 33-51 lbs of Green Coffee Beans/Cacao beans Dimension: 558mm (W) x 810mm (L) Standard Packing per Box: 300 Pcs Gross Weight per Box: 23.00 Kg



## **ECOTACT**

# TROISEAL RESEALABLE HERMETIC BAG

#### ID: ECOTACT TROISEAL

Suitable for: 10-12.5kgs / 22-28 lbs of Green Coffee Beans/Cacao beans Dimension: 500mm(W) x 620mm(L) Standard Packing per Box: 200 Pcs Gross Weight per Box: 21.00 Kg



#### **ECOTACT**

# 5KG SAMPLER HERMETIC BAG WITH ZIPPER

#### ID: ECOTACT 5.0

Suitable for: 5000g / 11 lbs of Green Coffee Beans/Cacao beans Dimension: 295mm(W) x 435mm(L) x Gusset [60mm+60mm] Standard Packing per Box: 200 Pcs Gross Weight per Box: 11.00 Kg









# **ECOTACT**

# 2KG SAMPLER HERMETIC BAG WITH ZIPPER

#### ID: ECOTACT 2.0

Suitable for: 2000g / 4.50 lbs of Green Coffee Beans/Cacao beans Dimension: 220mm(W) x 400mm(L) x Gusset [45mm+45mm] Standard Packing per Box: 500 Pcs Gross Weight per Box: 17.00 Kg



#### **ECOTACT**

# 1KG SAMPLER HERMETIC BAG WITH ZIPPER

#### ID: ECOTACT 1.0

Suitable for: 1000g / 2.20 lbs of Green Coffee Beans/Cacao beans Dimension: 180mm(W) x 267mm(L) x Gusset [45mm+45mm] Standard Packing per Box: 1000 Pcs Gross Weight per Box: 22.00 Kg



# **ECOTACT**

# 500G SAMPLER HERMETIC BAG WITH ZIPPER

#### ID: ECOTACT 0.5

Suitable for: 500g / 1.10 lbs of Green Coffee Beans/Cacao beans Dimension: 150mm(W) x 245mm(L) x Gusset [35mm+35mm] Standard Packing per Box: 1500 Pcs Gross Weight per Box: 22.00 Kg



### **ECOTACT**

# 500G SAMPLER HERMETIC BAG WITH ZIPPER (ECOTACT 0.5A)

#### ID: ECOTACT 0.5A

Suitable for: 500g / 1.10 lbs of Green Coffee Beans/Cacao beans Dimension: 187mm(W) x 175mm(L) x Gusset [25mm+25mm] Standard Packing per Box: 1500 Pcs Gross Weight per Box: 22.00 Kg



### **ECOTACT**

# 200G SAMPLER HERMETIC BAG WITH ZIPPER

#### ID: ECOTACT 0.2

Suitable for: 200g / 0.45 lbs of Green Coffee Beans/Cacao beans Dimension: 130mm(W) x 170mm(L) x Gusset [25mm+25mm] Standard Packing per Box: 2000 Pcs Gross Weight per Box: 22.00 Kg



### **ECOTACT**

# HERMETIC VACUUM BAG STERILE 20

#### ID:ECOTACT STERILE 20

Suitable for: 12.5-15kgs / 28-30 lbs of Green Coffee Beans/Cacao beans Dimension: 522mm(W) x 720mm(L) Standard Packing per Box: 200 Pcs Gross Weight per Box: 23.00 Kg









# ECOTACT HERMETIC VACUUM BAG STERILE 15

#### **ID: ECOTACT STERILE 15**

Suitable for: 10-12.5kgs / 22-28 lbs of Green Coffee Beans/Cacao beans Dimension: 460mm(W) x 700mm(L) Standard Packing per Box: 200 Pcs Gross Weight per Box: 20.00 Kg



### **ECOTACT**

HERMETIC VACUUM BAG STERILE 7

#### **ID: ECOTACT STERILE 7**

Suitable for: 5-6kgs / 11-13 lbs of Green Coffee Beans/Cacao beans Dimension: 300mm(W) x 500mm(L) Standard Packing per Box: 500 Pcs Gross Weight per Box: 22.00 Kg



#### **ECOTACT**

SUPERGREEN 40 KRAFT PAPER WITH HERMETIC BAG

#### **ID: ECOTACT SUPER**

Suitable for: 30kg of Green Coffee Beans/Cacao beans Dimension: 545mm (W) X 810mm (L) x 160mm (B) Standard Packing per Box: 100 Pcs Gross Weight per Box: 37.50 Kg



### **ECOTACT**

SHIPSHIELD 20FT HERMETIC CONTAINER LINER

#### ID: 20FT

Suitable for: 20ft Container Dimension: 6080mm (L) X 2400mm (W) x 2400mm (H) Standard Packing per Box: 1 set Gross Weight per Box: 23.00 Kg



#### **ECOTACT**

SHIPSHIELD 40FT HERMETIC CONTAINER LINER

#### ID: 40FT

Suitable for: 40ft Container Dimension: 12160 mm (L) X 2400mm (W) x 2400mm (H) Standard Packing per Box: 1 set



# ·····ESPAZ<del>Z</del>OLA





### **ESPAZZOLA**

# GROUPHEAD CLEANING TOOL

#### ID: ECOTACT SUPER

Fits to 58mm groups Quickly loosens and removes coffee gunk from your group heads Soft on machine parts, tough on coffee residue Locks in just like a portafilter, no detergent required Gets rid of debris and buildup and rinses clean - no unsightly blackened shop towels! Can be used with detergent pellets to loosen stubborn buildup Top rack dishwasher safe, or soak in coffee detergent to clean Made of BPA-free plastic and silicone Includes one handle & 2 membrane per pack

### **ESPAZZOLA**

# REPLACEMENT MEMBRANE

#### **ID: ESPAZZOLA MEMBRANE 2-58**

Original spare part for the Espazzola Simple exchange Food-grade material, hot water restistant, sanitary To replace the membrane, simply take the old one out of the Espazzola and place the new one into the cup.











#### **ESPRESSO PARTS**

# BARISTA BASICS KNOCKBOX OPEN BOTTOM

#### ID: EPKB6ROPEN

155mm (top inner diameter) x 158mm (deep).

Cut Measurements: (widest dimensions) 166mm.

Flange Measurements: 12mm.
We recommend having the product in hand before cutting a sinkhole.
The knockbox should fit snug within the sinkhole to ensure proper function;

And durability for the entire unit. Handwash for easy cleanup. Designed for in-counter application. Includes NBR rubber hush gasket and removable NBR rubber knock bar.

All units are made of 100% recyclable materials. BPA free.

## **ESPRESSO PARTS**

# REPLACEMENT MEMBRANE

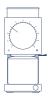
#### ID: EPV-680

Bugle head style for a wide range of applications.
Cushion grip makes it easy to hold and handle.
Made for tight-to-reach places.
Head size: 3/16
Dimensions(mm):
165.1L x 47.75W x 30.22H
Made by Channellock.
Barista Basics branded.





# FELLOW





#### **FELLOW**

# STAGG EKG BLACK & WHITE ELECTRIC KETTLE

Black ID: 1204MB90 White ID: 1204MW90

Power: 220-240VAC | 5A | 50-60Hz | 1200W - 1428W Material: 304 stainless steel kettle body and lid; plastic base Temperature range: 57-100 degrees Celsius Capacity: 900ml Weight: 1180g (including kettle base)



#### **FELLOW**

# STAGG POUR OVER KETTLE MATTE BLACK

#### ID:1043

Modern Design
Used by the pros
Quality and versatility
Range thermometer
Precision pour spout
Material: Stainless steel
Induction: Yes
Capacity: 1 L



#### **FELLOW**

# ODE BREW GRINDER GEN 2

#### Black ID: D1211MB-UK-SB White ID: D1211MW-UK-SB

Dimensions(mm): 239 x 105 x 248.3 Weight: 4.6 kg Grinds Capacity: 100g Burr Size: 64mm Gen 2 Brew Burrs Cord Length: 1 m Power: 220V~, 140W, 1.3 A, 50-60Hz

Materials: Aluminum body, plastic load bin and base, stainless steel burrs



## **FELLOW**

# VACUUM CANISTER CLEAR

0.7L ID: 1168CG07 1.2L ID: 1168CG12

Size: 0.7L & 1.2L
Material: Stainless Steel
Container Shape: Round
Special Feature: Airtight, Vacuum
seal airtight
Is Dishwasher safe: Yes

Is Microwaveable : No Battery Included : No



# **FELLOW**

# VACUUM CANISTER BLACK

0.7L ID: 1168MB07 1.2L ID: 1168MB12

Size: 0.7L & 1.2L Material : Stainless Steel Container Shape : Round Special Feature : Airtight, Vacuum seal airtight

Is Dishwasher safe : Yes Is Microwaveable : No Battery Included : No



# **FELLOW**

# VACUUM CANISTER WHITE

0.7L ID: 1168MW07 1.2L ID: 1168MW12

Size: 0.7L & 1.2L Material : Stainless Steel Container Shape : Round Special Feature : Airtight, Vacuum seal airtight

Is Dishwasher safe : Yes Is Microwaveable : No Battery Included : No









# **FILTROPA**

# FILTER PAPER

#### ID: FILTROPA NO 4

100 filters per pack
Filtropa offers a complete range of coffee filters,
compatible for all popular types of domestic coffee
drip machines.
Size four filter papers for use in a variety of coffee
machines
For cone shaped brewers
Environment friendly cleansed
Disposable











# **GENE CAFÉ**

# CBR-101 HOME ROASTER

RED ID: CBR-101 BLACK ID: CBR-101R

Mixing Type : Vortex Twisting (Off-axis rotation) Heating : Indirect hot air (0~30 minutes) Temperature Control: 60°C-250°C Heater: 1,300 Watts
Power Supply: AC 220-240V, 50/60Hz

Plug : UK/US Noise Level : 65dB

Dimensions : 490 x 243 x 229 mm (Including Chaff Collector)

Net Weight : 5.5 kg Cooling : Ambient temperature forced ventilation

(approx. 8 minutes)

Chamber Material : Heat-resistant tempered glass (Pyrex)

Capacity: 250g











### **GOAT STORY**

# GINA SMART BREWER BLACK & WHITE

**BLACK ID: GINA SMART-B** WHITE ID: GINA SMART-W

Gina consists of three main parts - conical dripper with a valve, base with a built-in scale with a Bluetooth module, and glass server. The set also includes an additional vessel for preparing colddrip coffee.

The device is modern and well-designed - the dripper is made of porcelain, there is a borosilicate glass carafe, and other elements are made o stainless steel. All of the parts are fitted perfectly, and the construction is solid.

The set includes:

- a complete Gina Brewer with scale and

Bluetooth module

- glass carafe (750ml)

- 50 drip paper filters - 50 cold brew paper filters

- USB cable

Colour: Black & White

Width: 16.3 cm Height: 34.5 cm Depth: 13.5 cm









#### **HANDY BREW**

# CLEVER COFFEE DRIPPER BLACK 300ML

#### ID: C-70666-CCD#2

Supplied with a lid to aid heat retention
Supplied with a coaster to help keep sides clean
Eastman Triton BPA construction Ergonomic handle
Not dishwasher or microwave safe 300 ml brewer: 100mm \* 112mm \* 118mm



### **HANDY BREW**

# CLEVER COFFEE DRIPPER BLACK 500ML

#### ID: C-70777-CCD#4 B

Supplied with a lid to aid heat retention
Supplied with a coaster to help keep sides clean
Eastman Triton BPA construction Ergonomic handle
Not dishwasher or microwave safe 500 ml brewer: 104mm \* 133mm \* 143mm



#### **HANDY BREW**

# CLEVER DRIPPER GLASS

#### ID: C-90200

Clever Grace adopts German SCHOTT Duran high-quality glass with a heat resistance of up to 450°C, and it has also acid and alkali resistance. The bottom is made of Eastman Tritan plastic and is bisphenol A Free (BPA Free).



### **FILTROPA**

## **FILTER PAPER**

#### ID: FILTROPA NO 4

Filtropa offers a complete range of coffee filters, compatible for all popular types of domestic coffee drip machines.

Box of 100 bleached coffee filter papers

Size four filter papers for use in a variety of coffee machines For cone shaped brewers Environment friendly cleansed Disposable







### **HANNA**

# PH TESTER HI98107 & TDS TESTER HI98301 COMBO

The Hanna Instruments HI98107

#### ID: HI98301 & HI98107

pHep® pH tester is a rugged and reliable pocket-sized tester for use in the lab or field.

The Hanna Instruments HI98301
DiST 1 is a low-range total dissolved solids tester than can measure up to 2000 ppm (mg/L).





### **HANNA**

# CALIBRATION SOLUTIONS

#### ID:HI 7031P, HI 70007P & HI 70004P

Each sealed sachet holds just the right amount of pH buffer solution making every sachet as fresh as the day it was packaged!
Highly portable, with a small footprint and a lightweight design.
Color coded label for easy identification of pH buffer values.
Perfect for use with testers and portable meters!

## **HANNA**

# LOW RANGE PH/CONDUCTIVITY/TDS

## ID: HI 98129

The HI98129 is an easy-to-use and accurate waterproof pH, conductivity, TDS (ppm) tester. It measures pH, EC in the low range (0 to 3999 µS/cm), TDS (0 to 2000 ppm), and temperature. This floating, waterproof combination pocket tester has an easy to read, LCD and an automatic shut-off.









### **HARIO**

# V60-01 CERAMIC DRIPPER

#### ID: VDC-01W

Size: W119 × D100 × H82mm Capacity: 1-2 cups Weight: 320g Material: Ceramic Dish Washer Safe



## **HARIO**

# V60-01 PLASTIC DRIPPER

WHITE ID: VD-01W RED ID: VDR-01-R

COLOR: White & Red SIZE: W115 × D100 × H82mm CAPACITY: 1-2 cups MATERIAL: Polypropylene



### **HARIO**

# V60-01 BLEACHED PAPER FILTERS

#### ID: VCF-01-100W

100 filters per pack
V60-01 paper filters. Gives you a
sediment free clean cup of coffee.
As with any paper filter, ensure
that you wash through with boiling
water first to remove any remaining
paper taste. These filters are
bleached white.
Capacity: 1-2 Cups
Made in Japan



#### **HARIO**

## V60-02 CERAMIC DRIPPER

#### ID: VDC-02W

1x V60 dripper in white (VDC-02W)
Direct Brewing in to a server
Ceramic Body
Great heat retention
Increased Expansion of the ground



#### **HARIO**

# V60-02 BLEACHED PAPER FILTERS

#### ID: VCF-02-100W

100 filters per pack
V60-02 paper filters. Gives you a
sediment free clean cup of coffee.
As with any paper filter, ensure
that you wash through with boiling
water first to remove any remaining
paper taste. These filters are
bleached white.
Capacity: 1-4 Cups



### **HARIO**

# V60-02 COPPER DRIPPER WITH NICKEL PLATING INSIDE

#### ID: VDG-02-0V

The olive wood V60 dripper has been specifically handcrafted for you to brew coffee in style. The 02 size means that you can easily brew up to 4 cups of coffee, allowing you to enjoy the most popular beverage in the world with friends and family. The bottom of the dripper is also removable which means you can wash it easily and use it with various coffee stands.







#### **HARIO**

## V60-02 GLASS AND OLIVE WOOD

#### ID: VDG-02-0V

The olive wood V60 dripper has been specifically handcrafted for you to brew coffee in style.



### **HARIO**

## V60-02 CERAMIC -LIGHT BLUE DRIPPER

#### ID: VDC-02-BU-UEX

Colour: Light Blue Material: Ceramic Size: W145 x D120 x H90mm Capacity: 1-4 Cups



### **HARIO**

## V60-02 CERAMIC -TURQUOISE GREEN

#### ID: VDC-02-TQ-UEX

Colour: Turquoise Blue Material: Ceramic Size: W145 x D120 x H90mm Capacity: 1-4 Cups



### **HARIO**

## V60-02 CERAMIC -GREY DRIPPER

#### ID: VDC-02-GR-UEX

Colour: Grey Material: Ceramic Size: W145 x D120 x H90mm Capacity: 1-4 Cups



# **HARIO**

# V60-02 CERAMIC -PINK

### ID: VDC-02-PPR-UEX

Colour: Pink Material: Ceramic Size: W145 x D120 x H90mm Capacity: 1-4 Cups



# **HARIO**

# V60-02 CERAMIC -RED

### ID: VDC-02-R-RH

Colour: Red Material: Ceramic Size: W145 x D120 x H90mm Capacity: 1-4 Cups



## **HARIO**

# V60-02 CERAMIC - INDIGO BLUE DRIPPER

#### ID: VDC-02-IBU-UEX

Colour: Indigo Blue Material: Ceramic Size: W145 x D120 x H90mm Capacity: 1-4 Cups



#### **HARIO**

# V60-02 CERAMIC -TURQUOISE BLUE

#### ID: VDC-02-TKB-RH

Colour: Pink Material: Ceramic Size: W145 x D120 x H90mm Capacity: 1-4 Cups



## **HARIO**

# V60-02 CERAMIC -YELLOW

#### ID: VDC-02-YEL-UEX

Colour: Red Material: Ceramic Size: W145 x D120 x H90mm Capacity: 1-4 Cups





### **HARIO**

# V60-02 GLASS COFFEE DRIPPER BLACK HANDLE

#### ID: VDGR-02-B

Designed for manual, pour-over style coffee brewing User controls the flow, timing and temperature of the water for better brewing Easy to use Professional Experience. Size 02: 1-4 cups, Size 03: 1-6 cups



#### **HARIO**

# V60-02 GLASS COFFEE DRIPPER RED HANDLE

#### ID: VDG-02R

Designed for manual, pour-over style coffee brewing User controls the flow, timing and temperature of the water for better brewing Easy to use Professional Experience. Size 02: 1-4 cups, Size 03: 1-6 cups



#### **HARIO**

# V60-02 METAL COFFEE DRIPPER MATT BLACK

#### ID: VDM-02-MB

Size(mm): W145 x D120 x H90 Material: Stainless Steel, Silicone The spiral ribs of the Hario V60 are designed to extract the most subtle hints of flavor. The ridges also form insulating air channels which help to maintain an even brewing temperature within the filter.



#### **HARIO**

### **W60 DRIPPER**

#### ID: PDC-02-W

SIZE: W160 × D127 × H109mm CAPACITY: 1-4 cups WEIGHT(incl.individual box): approx.600g MATERIAL Body/Ceramic Mesh Frame/Polypropylene Mesh/Polyester resin



#### **HARIO**

# V60 IMMERSION DRIPPER SWITCH, SIZE 02 & 03

SIZE 02 ID: SSD-200-B SIZE 03 ID: SSD-360-B

Glass bowl: Heatproof glass
Base: Silicone rubber
Switch: PCT resin
Stainless steel ball: Stainless steel
This dripper extracts coffee after
immersing ground coffee in hot
water. It starts dripping after the
switch is pressed, allowing anyone
to extract coffee evenly.







#### **HARIO**

# V60 ONE POUR DRIP-PER MUGEN, PLASTIC

#### ID: VDMU-02-TB

COLOR: Transparent Black SIZE: W142 × D116 × H94mm CAPACITY: 1-2 cups WEIGHT(incl.individual box): approx.200g MATERIAL Body/Acrylonitrile-styrene resin Holder/Polypropylene



#### **HARIO**

# V60 ONE POUR DRIP-PER MUGEN, CERAMIC

#### ID: VDMU-02-CW

COLOR: White
SIZE: W143 × D117 × H95mm
CAPACITY: 1-2 cups
WEIGHT(incl.individual box):
approx.300g
MATERIAL
Body/Ceramic
Holder/Polypropylene



#### **HARIO**

# V60 DRIP DECANTER POUR OVER COFFEE MAKER 700ML

#### ID: VDD-02B

1x Heatproof Decanter VDD-02B
1x Plastic Dripper
Silicone Rubber Band
500ml Capacity
Dishwasher-friendly
Borosilicate Glassware
Easy to Clean
Filter Paper: 40 filters



### **HARIO**

# DRIPPER POT "CAFEOR"

## ID: CFO-2B

COLOR: Black
SIZE: W150 × D105 × H171mm
CAPACITY: Practical capacity
300ml
MATERIAL

Glass pot : Heatproof glass Lid, Lid joint ,Dripper frame, Holder, Measuring spoon : Polypropylene Dripper mesh : Stainless steel

Holder packing: Silicone rubber



#### **HARIO**

# DOUBLE MESH METAL DRIPPER

# ID: DMD-02-HSV

SIZE: W 132× D 109× H 81mm 94Φ CAPACITY: 1-2 cups WEIGHT(incl.individual box): approx.100g MATERIAL: Stainless steel



#### **HARIO**

## CAFEOR DRIPPER 02 BLACK

# ID: CFOD-02-B

COLOR: Black
SIZE: W121 × D135 × H105mm
CAPACITY: 1-4 cups
MATERIAL
Dripper: Polypropylene

Dripper: Polypropylene Filter: Stainless steel







## **HARIO**

# V60-01 RANGE SERVER 360ML

#### ID: XGS-36TB

360ml capacity
Heat-proof Glassware
Dishwasher Safe
Microwavable
Compatible with Hario V60-01
drippers
Size: 130W × 107D × 99H mm



### **HARIO**

## V60-02 RANGE SERVER 600ML

#### ID: XGS-60TB

600ml capacity
Compatible with Hario V60-02
Microwave and Dishwasher safe
Glass Bowl: Made in Japan
Lid: Made in China



### **HARIO**

# V60 COFFEE SERVER 02 OLIVE WOOD 600ML

#### ID: VCWN-60-0V

1x Hario V60 Coffee Server Olive Wood Handle Heat-Proof Glass 600ml Capacity



### **HARIO**

# V60 RANGE SERVER 600

## ID: VDM-02-MB

SIZE: W137 × D121 × H128mm
CAPACITY: Practical capacity
600ml□Full capacity 620ml□□
WEIGHT(incl.individual box):
approx.300g
MATERIAL
Glass server: Heatproof glass

Lid, Handle: Polypropylene



#### **HARIO**

# V60 COFFEE SERVER

## ID: VCS-02B

COLOR: Black
SIZE: W180 × D125 × H133mm
CAPACITY: Practical capacity
700ml
MATERIAL
Glass bowl: Heatproof glass

Glass bowl : Heatproof glass Lid, Handle : Polypropylene Bushing : Silicone rubber



### **HARIO**

# **DRIP STATION**

## ID: SSD-200-B

Size: W132mm x D140mm x H180mm Inside Height: 148mm Stand: Acrylic Resin Drip Tray: ABS Resin Metal Plate: Stainless Steel ID: VSS-1T







### **HARIO**

# TOKKURI COFFEE DECANTER

#### ID: GT-2T

High quality Hario heat resistant glass Microwave & dishwasher safe Holds 400ml of liquid Made in Japan



# **HARIO**

# HARIO CARAFE DECANTER

#### ID: HCD-2T

High quality Hario heat resistant glass Microwave & dishwasher safe Holds 400ml of liquid



### **HARIO**

# CUPPING SPOON KASUYA MODEL

#### ID: KCS-1-MB

This sleek matt black cupping spoon is made of smooth stainless steel. By keeping the visual information on the liquid such as color and clarity as minimal as possible, and the smooth, hygienic material free from lingering odors and stains, it lets you sorely focus on the aroma and mouthfeel without getting distracted.



# **HARIO**

## BAMBOO STIRRER PADDLE

#### ID: BA-15

Soft, efficient, a good length for any brew method, and paddle shaped to give a more even agitation. It's also really easy to keep clean as all it requires is a wipe down with a damp cloth after use, then left to dry.







### **HARIO**

# V60 OLIVE WOOD DRIPPER STAND SET

#### ID: VDM-02-MB

1x Olive Stand (VSS-1206-OV)
1x Range Server 02 Size
1x Glass Dripper
1x Measuring Spoon
100 sheets Filter Papers
ID: VSS-1206-0V



#### **HARIO**

## V60 ARM STAND GLASS DRIPPER SET

#### ID: VCS-02B

1 x V60 Metal dripper 1 x V60 Server (02) 1 x Stand 1 x Measuring scoop 100 sheets Filter Papers(02) Dimensions: (W) 190 x (D) 155 x (H) 250mm



#### **HARIO**

# V60 CERAMIC DRIPPER 02 SET

#### ID: XVDD-3012W

Color: White
Size: W140 × D121 × H210mm
Capacity: 1-4 cups
MATERIAL
Glass server: Heatproof glass
Lid, Handle, Measuring spoon:
Polypropylene
Dripper: Porcelain
Include 100 filter papers
MADE IN JAPAN



#### **HARIO**

# V60 CRAFT COFFEE MAKER SET BLACK

# BLACK ID: VCND-02B-EX WHITE ID: VCND-02W-EX

COLOUR: Transparent
SIZE: W170 × D125 × H220mm
CAPACITY: 1-4 cups
WEIGHT (Incl. box): Approx. 600g
MATERIALS:
Dripper: Plastic
Measuring Spoon: Polypropylene
Filter Paper: Pulp
Server: Heatproof glass



#### **HARIO**

# V60 COFFEE SERVER 02 SET, CHOCOLATE BROWN

#### ID: VCSD-02CBR

CAPACITY: 1-4 cups Filter: 40pcs MATERIAL Glass bowl: Heatproof glass Lid, Handle: Polypropylene Bushing: Silicone rubber



### **HARIO**

# V60 GLASS BREWING KIT

#### ID: S-VGBK-02-T

SIZE: W146 × D120 × H195mm
CAPACITY: 1-4 cups
WEIGHT(incl.individual box):
approx.650g
MATERIAL
Dripper, Server: Heatproof glass
Dripper holder: PCT resin
Measuring spoon: Polypropylene
resin







#### **HARIO**

## SCALE/TIMER BLACK AND WHITE

#### BLACK ID: VSTN-2000B WHITE ID: VST-2000W

Maximum weight: 2000g (2kg)
Unit of display: 2-200g: 0.1g, 200500g: 0.5g, 500g-2kg: 1g
4 Digit Digital Display Timer
Max count up time: 99 minutes 59
seconds
Stabilization time: 3 seconds
Auto shut-off: 5 minutes (when timer not in use)



#### **HARIO**

# SKERTON PRO CERAMIC COFFEE MILL

#### ID: MMCS-2B

Large ceramic burrs
Internal bushing and burr spring
stabilization
Constructed of steel, glass, plastic
and silicone.
100 gram grounds capacity
Wider grip and flat-bottom silicone
foot

Stepped grind adjustment wheel Easily removable handle



#### **HARIO**

# CANISTER COFFEE MILL

#### ID: CMHN-4

SIZE: W208 × D105 × H215mm CAPACITY: Coffee grounds 120g WEIGHT(incl.individual box): approx.900g MATERIAL

Glass bowl: Soda-lime glass Body, Band, Latch, Handle, Shaft stopper, Stopper, Grind adjustment nut: Steel

Burr: Ceramic



# **HARIO**

# COFFEE MILL MANUAL GRINDER -COLUMN

#### ID: CM-502C

1x Manual Coffee Grinder
Durable Ceramic Burrs
Adjustable Hand Crank for a huge
range of brewing methods
40g Hopper
Wooden Body



#### **HARIO**

## SMART G COFFEE MILL

#### ID: MSG-2TB

COLOR: Transparent
SIZE: W150 × D53 × H190mm
CAPACITY: Coffee grounds 24g
Hario Smart G is a hand coffee
grinder with a ceramic burr and
plastic body. Compact, light,
durable, with a grind adjustment perfect for grinding coffee at home,
as well as on the go.



# **HARIO**

# SMART G ELECTRIC HANDY COFFEE GRINDER, BLACK

#### ID: EMSG-2B

SIZE: W36 × D36 × H180mm
CAPACITY: Coffee grounds 24g
WEIGHT(incl.individual box)
approx.1100g
MATERIAL
· Handy Coffee grinder · Holder
Grinder: ABS resin
Charging jack lid: Silicone rubber
Socket: Steel
Protective film for screen: PET
resin
Holder: PMMA resin







# **HARIO**

# BUONO V60 KETTLE 700ML, 1L & 1.2L

700ml ID: VKB-70HSV 1L ID: VKB-100HSV 1.2L ID: VKB-120HSV

Stainless steel
Easy-grip handle
Flat knob lid
Directly use for drip coffee
Used with Hario V60 Coffee
Dripper



### **HARIO**

# V60 BUONO COPPER KETTLE 0.9L

#### ID: VKBN-90CP

Kettle body: Clear coated copper with nickel plated interior External parts: Walnut lid-lift and brass handle Capacity: 900ml Suitable for electric, halogen or gas stove-top use Not suitable for induction heaters



## **HARIO**

#### **V60 DRIP KETTLE FIT**

### ID: VKF-120-MB

This practical kettle is an essential tool for every barista - you can use it to boil and pour water. Thanks to its precision, it is particularly useful for coffee brewing with alternative methods such as a Dripper, Chemex or Aeropress.

COLOR: Matte Black
SIZE: W263 × D144 × H150mm
CAPACITY: 1.2L



## **HARIO**

# MINI DRIP KETTLE KASUYA MODEL

# ID: KDK-300-MB

Colour: Matt black Material: Stainless steel Induction: no Capacity: 300 ml Size: W165 × D90 × H100 × Φ70mm



## **HARIO**

# TEA DRIPPER "LAEGO" SET

#### ID: TDR-8006T

1x "Largo" Dripper 1x "Largo" Tea Server 1x "Largo" Stand 1 Button Operation Easy to Use and Clean



# SYPHON TCA-02, TCA-03 & TCA-05

2 Cups ID: TCA-2 3 Cups ID: TCA-3 5 Cups ID: TCA-5

Made of the best heat resistant borosilicate glass from Hario Easy to use Easy to Clean



# **HARIO**

### **SYPHON NEXT NXA-5**

#### ID: NXA-5

This is an improved Hario syphon that is why it has been called Hario Next syphon. It has updated ergonomic design which includes improved lower bowl heating process, stylish and comfortable handle, and a metal filter. The upper and lower bowls are made of heat-resistant borosilicate glass which are very easy to clean.



## **HARIO**

# OLIVE WOOD FRENCH PRESS 400ML

#### ID: DGC-40-0V

Dual wall
Removable filter for easy cleaning
Dishwasher safe
Heat resistant glass
Olive Wood Lid and neck, leather
tie
Stainless Steel Shaft



### **HARIO**

# TEAOR WOOD 450ML & 700ML

450ml ID: TEO-450V 700ml ID: TEO-700V

We gave it a natural look by making the wooden parts from olive wood. Pull the strainer up once tea has reached the desired strength like a tea bag. Therefore, you can get a second cup that is as good as the first.

Unique design

Hot tea pot







#### **HARIO**

## COLD WATER DRIP TOWER-CLEAR

#### ID: WDC-6

The slow drip thoroughly extracts the flavor of the coffee. It is designed to compliment modern interior design. The coffee's strength can be changed by adjusting the faucet.

Clear plastic tower, glass chambers and server 780ml capacity

Dimensions: 15cm x 15cm x 46cm



#### **HARIO**

## COLD WATER DRIP TOWER-WOOD

#### ID: WDW-6

The slow drip thoroughly extracts the flavor of the coffee. It is designed to compliment modern interior design. The coffee's strength can be changed by adjusting the faucet.

780ml capacity
Size: W205 × D135 × H475mm

Capacity: 2-6 cups



#### **HARIO**

## WATER DRIPPER WOOD 2L

#### ID: WDW-20

The water drips for 5 hours, extracting 2000ml of coffee into two flasks. The dripping rate during extraction can be adjusted using the faucet located on both sides.

2000ml capacity

SIZE: W290  $\times$  D230  $\times$  H980mm CAPACITY: 20 cups



#### **HARIO**

## COLD BREW COFFEE JUG

#### ID: CBS-10HSV

1000mL capacity
Removable filter basket for easy
cleaning
Dishwasher safe
Heat resistant glass
No need for paper filters



#### **HARIO**

# MIZUDASHI COLD BREW COFFEE POT 1000ML

#### BROWN ID: MCP14CBR RED ID: MCPN14R

1000ml makes about 8 cups of coffee Easy to clean, reusable filter Easy to use pour spout Dishwasher safe Brown filter and handle



#### **HARIO**

# MIZUDASHI COLD BREW COFFEE POT BROWN 600ML

#### ID: MCPN-7CBR

600ml makes about 5 cups of coffee Easy to clean, reusable filter Easy to use pour spout Dishwasher safe Brown filter and handle







# **HARIO**

# KA-KU COLD BREW BOTTLE

#### ID: KAB-120-SG-22

SIZE(mm): 90W×90D×320H
CAPACITY: Practical capacity
1,200mL
WEIGHT(incl. individual box):
approx.400g
MATERIAL: Bottle packing,
Cap packing / Silicone rubber
Removable bottle top, Filter, Mesh
/ Polypropylene Bottle / PCT resin



# **HARIO**

#### FILTER-IN BOTTLE

#### RED ID: FIB-75R OLIVE GREEN ID: FIB-750G

SIZE: W 87× D 84× H 300mm
CAPACITY: Practical capacity
750mL
WEIGHT(incl.individual box):
approx.500g
MATERIAL
Glass bottle / Heatproof glass
Removable bottle spout, Stopper /
Silicone rubber
Filter / Polypropylene



### **HARIO**

### **V60 DRIP-ASSIST**

#### ID: PDA-02-T

COLOR: Transparent SIZE: W109 × D109 × H51mm CAPACITY: 1-4 cups WEIGHT(incl.individual box): approx.100g MATERIAL: Body/PCT resin



## **HARIO**

# RETRO COFFEE ROASTER (50G)

#### ID: RCR50

Practical capacity 50 grams of Green Beans Heat resistant glass body Hand cranked, elegant and functional Made in Japan Hario Retro Coffee Roaster





### **HARIO**

#### **BEAKER 300ML**

#### ID: B-300 SCI

It is a beaker using high-quality heat-resistant glass excellent in heat resistance.

The mouth is open to the flare and easy to hold, it is a spout which is difficult to drip.

Size: W78 × D78 × H105 mm



### **HARIO**

# SCI CONICAL BEAKER 300ML

#### ID: CB-300 SCI

Designed to be extra durable, heat resistant, and perfectly transparent to make hot coffee brewing, serving, and drinking with glass a possibility.



### **HARIO**

## FLAT BOTTOM FLASK 300ML

#### ID: HF-300SCI

Capacity (ml) 300 Outside diameter (mm) 26 Ball diameter (mm) 93 Full height (mm) 180



### **HARIO**

# SYPHON PAPER FILTER WITH SPRING

#### ID: F-103MN

These replacement paper filters are for Hario Syphons.
50 refill papers per pack.



### **HARIO**

# SYPHON PAPER FILTERS 100 PACK

#### ID: CF-103E

100 filters per pack.
These replacement paper filters are for Hario Syphons.



### **HARIO**

# COLD WATER TOWER FILTERS

#### ID: CF-WDC-6

50 brown unbleached filter papers suitable for use in the WDC-6 Cold Water Dripper.







## **HARIO**

# SYPHON CLOTH FILTER WITH SPRING

#### ID: F-103S

This is the entire replacement unit for Hario Syphons. Cloth filter with a metal shaper.



### **HARIO**

# SYPHON CLOTH FILTER 5 PACK

#### ID: FS-103

5 cloth filters in a pack.

These cloth replacement filters are for Hario Syphons.



## **HARIO**

# COLD DRIPPER COFFEE BOWL

#### ID: BK-WDC-6

1x Middle Hario Water Dripper Bowl Heat Resistant Glass Compatible With WDC-6 / WDW-6 Cold Water Drip



# **HARIO**

# COLD DRIPPER UPPER BOWL

# ID: BU-WDC-6

1x Hario Water Dripper Upper Bowl Replacement Heatproof Glassware Compatible with WDC-6 / WDW-6 water drip



# **HARIO**

# SYPHON LOWER BOWL TCA-02, TCA-03 & TCA-05

TCA-02 LOWER BOWL ID: BL-TCA-2 TCA-03 LOWER BOWL ID: BL-TCA-3 TCA-05 LOWER BOWL ID: BL-TCA-5

It is made from supreme quality, heat-resistant borosilicate glass. Hario Lower Bowl for Technica Syphon Borosilicate Glass Heat-Resistance



# **HARIO**

# SYPHON UPPER BOWL TCA-02, TCA-03 & TCA-05

TCA-02 UPPER BOWL ID: BU-TCA-2 TCA-03 UPPER BOWL ID: BU-TCA-3 TCA-05 UPPER BOWL ID: BU-TCA-5

It is made from supreme quality, heat-resistant borosilicate glass. Hario Upper Bowl for Technica Syphon Borosilicate Glass Heat-Resistance





#### **HARIO**

## V60 PAPER STAND WHITE

#### ID: VPS-100-W

The slope at the bottom makes it easy to take out the paper filter. Small contact surface between the paper filter and the stand keeps it sanitary. 100 sheets of paper filter can be stored in this holder. Size: W165 x D68 x H100mm



#### **HARIO**

### **V60 DRIP TRAY**

#### ID: DT-1W

The V60 Drip Tray is the perfect companion for your V60 Dripper. The ceramic tray fits neatly under a V60 Dripper, catching any spills or drips.

COLOR: White
SIZE: W115 × D115 × H45mm
CAPACITY: Practical capacity

120ml



#### **HARIO**

# V60 GLASS ICED COFFEE MAKER

#### ID: VIC-02B



#### **HARIO**

#### **WATER-PHON 1000**

#### ID: WP-1HSV

Boasts a very versatile & simple design. Just push the head portion to serve water. You don't have to pick it up or tilt it. Has been used in restaurants, etc.
Holds up to 1000ml
The top spout is silver
Contains a refillable reservoir
Body is dishwasher safe
Stainless steel nozzle







#### **HARIO**

## STAINLESS STEEL MUG MIOLOVE

BLACK ID: OSM-270-B BLUE ID: OSM-270-B YELLOW ID: OSM-270-B

COLOUR: Black, Blue and Yellow SIZE(mm): 77W × 77L × 106H CAPACITY: Practical capacity 270mL

WEIGHT (Incl. box) : Approx. 250g Body : Stainless steel Lid : Polypropylene Packing : Silicone rubber



#### **HARIO**

#### **ROUND MUG 2PC SET**

#### ID: RDM-1824

SIZE: W 116× D 85× H 90mm 65Φ CAPACITY: Full capacity 360mL WEIGHT(incl.individual box): approx.300g MATERIAL: Glass/Soda glass COUNTRY OF ORIGIN: JAPAN



#### **HARIO**

#### CUPPING BOWL TETSU KASUYA MODEL

#### ID: KCB-260-B

Material: Ceramic
Size: W 93 × D 93 × H 65mm
Holds 260ml
Not suitable for use in microwave
Can be cleaned in a dishwasher
Made in Japan



#### **HARIO**

#### V60 MEASURING SPOON

#### SILVER ID: M-12SV COPPER ID: M-12CP

SIZE: W96 × D53 × H35mm CAPACITY: Coffee grounds 12g Measuring spoon for coffee grounds to complement the V60 Series.









#### **IMS**

## E61-200-NT ROCKET / PROFITEC / ECM

#### ID: 522004/NT

NT Integrated membrane shower screen with 200 µm filtering capacity, featuring a Quartz surface applied with nanotechnology. BODY DIAMETER: 56,5 mm BORDER DIAMETER: 60 mm WALL HEIGHT: 17 mm external 1 shower screen per pack

#### **IMS**

#### MA-200-NT LM / SLAYER /SYNESSO

#### ID: 522001/NT

EXTERNAL DIAMETER: 56,4 mm
INTERNAL DIAMETER: 55,4 mm
WALL HEIGHT: 5 mm
CENTRAL HOLE: 7 mm
COMPATIBILITY:
La Marzocco
Slayer
Synesso
1 shower screen per pack





#### **IMS**

#### SI-200-NT / NS - VA

#### ID: 522002/NT

EXTERNAL DIAMETER: 56,4 mm INTERNAL DIAMETER: 55,4 mm WALL HEIGHT: 3,2 mm CENTRAL HOLE: M6 COMPATIBILITY: Nuova Simonelli Victoria Arduino 1 shower screen per pack







#### ISI

#### **CREAM PROFI WHIP**

#### ID: IS-1630

Max. filling: 0.5 L
Tulip Tip & Star Tip included
Ergonomic charger holder
Dishwasher-safe
NSF-certified
Helps meet HACCP requirements



#### ISI

#### NITRO WHIP FOR COFFEE, TEA & MOCKTAIL

#### ID: IS-1790

Nitro Brew is on one of the fastest growing trends in coffee today. Now, iSi has created a way for our customers to create Nitro Coffee, Nitro Tea, and Nitro Cocktails right at home! Adding Nitrogen (N2) to cold brew coffee and cocktails initiates a spectacular cascading effect, making the beverage unique, attractive, and personal.



#### ISI

#### ISI TWIST'N SPARKLE PLUS

#### ID: IS-100530

Twist'n Sparkle bubbles with juices, fresh fruit and teas - try it for yourself!
Robust PET bottle - ideal for on the road!

The mobile iSi system always finds its place - even in the smallest of kitchens!

Individual drinks made from fresh ingredients: Let your creativity run wild and bubble up what you want



#### CREAM CHARGERS 8.4G

#### ID: IS-0703

Each iSi Cream Charger contains 8.4g of pure N2O are individually weighed before packaging to ensure consistent results. With maximum premium volume, less remaining volume and up to 20% more portions\*, you save money and time!.

All iSi Cream Chargers are made of high-quality, recyclable steel Box contains 10 cream chargers Chargers do not have an expiration date



#### ISI

## 16 PACK OF NITRO CHARGERS™

#### ID: IS-0705-A

Each iSi Nitro Charger contains
2.4g of pure nitrogen gas
Individually weighed electronically
with filling warranty
iSi Nitro Chargers are made of
high-quality, recyclable steel
Original iSi Nitro Chargers are
bronze metallic in color
Use 1 iSi Nitro Charger to prepare
up to 1L



#### ISI

#### **SODA CHARGERS**

#### ID: IS-0017

Suitable for all iSi soda devices and the Gourmet Whip 7.5 g pure CO2 Made of high-quality, recyclable steel Individually weighed electronically - with filling guarantee









#### **KALITA**

#### WAVE 155 STAINLESS STEEL DRIPPER

#### ID: KW155SS

Brews 1-2 cups of beautifully smooth filtered coffee Material: Stainless Dishwasher safe Size: Height 5.7x Diameter 10.5cm



#### **KALITA**

#### **WAVE 155 FILTERS**

#### ID: KW155F

A 100 pack of bleached (white) paper filters for the 185 Wave Dripper Coffee Brewer from Kalita.



#### **KALITA**

#### WAVE 185 STAINLESS STEEL DRIPPER

#### ID: KW185SS

The flat-bottom coffee bed geometry, patented "Wave" filter, and three-hole design work together to provide an even extraction that makes brewing a perfect cup accessible and easy.



#### **KALITA**

## WDC-185 COPPER WAVE DRIPPER

#### ID: WDC-185

Product box size (mm): 116×118×88 Made of copper For 2 to 4 cups Use with wave filter 185



#### **KALITA**

#### **WAVE 185 CERAMIC**

#### ID: KW185CR

Kalita #185 Serves 2-4 (about 500ml) Material: Ceramic Height: 72mm



#### **KALITA**

## WAVE 185 FILTERS (100)

#### ID: KW185F

A 100 pack of bleached (white) paper filters for the 185 Wave Dripper Coffee Brewer from Kalita.



#### **KALITA**

#### DRIP SET 102-D, 2 - 4 CUPS

#### ID: 35167

Includes: 102-D plastic dripper, 500 server N, dripper tray, 102 filter, measuring spoon Includes 40 filter paper Materials: Dripper: AS resin

Server: Heat-resistant glass



#### **KALITA**

## 102-D DRIP SET FILTER PAPER

#### ID: 13165

100 sheets per pack of white paper filter for the Kalita fan shaped dripper Flat cone Shape For use with brands such as BonaVita, Hario, Tiamo, Clever and other V Shape drippers







#### **KAMEL**

#### 15PCS BEAN CELLAR & MINI HOPPER SET

#### ID: BCMH SET

Enjoy many interesting coffee flavors by dividing various various kind of beans. It is a special reusable subdividing container and Kamel Bean Cellar that applies simple, partial and portable values that prevent the dispersion and loss of the original flavor of the beans caused by opening and closing.





#### **KAMEL**

#### **15PCS BEAN CELLAR**

#### ID: BC25G\*15P

Size: 25g

Dimensions: W 37mm X H 92mm

Material: PP, Silicon, PET

Package

It's a composition of 15 Bean

Cellars.

#### **KAMEL**

#### **MINI HOPPER**

#### ID: HI 98129

111

Dimensions(WxDxH mm): 78x25x54
Material: Stainless Steel(304SUS)
It is a small but useful item of Kamel.
Especially if you have Kamel Bean
Cellars, it can help you subdivide
ground coffee into Bean Cellars.
And it is made with stainless
steel(304SUS), so it is more durable
than other plastic funnel.



www.brewinggadgets.com



## KRUVE





#### **KRUVE**

#### SIFTER WITH 15 SIEVES & SIEVE STAND

#### ID: KVS2002PLUSG-S

15 GRIND Sieves, perfect for those that Brew their own coffee. You have the ability to select the precision you need, regardless of the brew method or grinder you use.



#### **KRUVE**

#### BEAN GRADING SIEVE PACK WITH 10

#### ID: KVS2010

High grade stainless steel sieves for the KRUVE Sifter (Sifter not included). Perfect for Q Graders, baristas, professional roasters, or home roasters interested in training, testing, sorting and grading green coffee beans



#### **KRUVE**

## CREATE LATTE PITCHER- BLACK

#### ID: KVP1001-440B

Materials : 304 Stainless steel body, Silicone sleeve Capacity : 15oz (440ml) Height : 4.3in (110mm)

Width: 3.5in (90mm)

Dry Weight: 9.9oz (280g)

Cleaning: Hand wash



#### **KRUVE**

#### **BREW STICK**

BLACK ID: KVQ10BS-B SILVER ID: KVQ10BS-S GOLD ID: KVQ10BS-G

This Multi-purpose Brew Stick.



#### **KRUVE**

## BREWLER ID: KVS2013-BR

The BREWLER is a handy stainless steel measuring tool that lets you quickly reference the size of green beans and coffee grind.



## KRUVE





#### **KRUVE**

#### EQ GLASSES EXCITE & INSPIRE 50Z

#### ID: KVQ1001E1

The EXCITE glass features a bulbous shape and large liquid surface area.

The INSPIRE glass features a narrow inner glass shape and smaller liquid surface area.



#### **KRUVE**

#### PIQUE CARAFE 300ML

#### ID: KVQ1005

It is sized appropriately for one to two servings. It's not only a gorgeous serving vessel, you can also brew directly into the carafe. Double-walled glassware design To maintain your brew the right temperature for longer.



#### **KRUVE**

#### EVOKE CARAFE 600ML

#### ID: KVQ1002

Suitable for up to four servings. It's a great option for serving multiple guests or enjoying multiple cups. The rim diameter is such that you can use most popular brewing devices.



#### **KRUVE**

#### PROPEL ESPRESSO GLASSES

#### ID: KVQ1009

The PROPEL espresso glass features an elegant, yet functional design that provides you with a more consistent and aromatic experience in every sip. It's time to take Espresso glassware to new heights.



#### **KRUVE**

#### IMAGINE MILK GLASSES

150ML ID: KVQ1030-150 200ML ID: KVQ1030-200

The KRUVE IMAGINE glassware line is optimized for latte art.



# LE NEZ



JEAN LENOIR



#### **LE NEZ DU CAFE**

## 36 AROMA - REVELATION COFFEE

#### ID: NEZCAF36REN

A scent alphabet to help you memorize the aromas in coffee.

This unique and extensive collection of aromas will train your sense of smell and improve your enjoyment of coffee. The Revelation Kit provides a common vocabulary to describe coffee because its smell, taste and aroma deserve the same attention as wine.

36 Aroma Vials
1 Illustrated Instructional Manual
Presented In An Elegant Wooden Box















#### **LIBBEY**

#### GIBRALTAR CORTADO GLASS 4.5 OZ

#### ID: 15248

Made out of Libbey's exclusive DuraTuff glass, these glasses are thermally optimized for your espresso, and virtually bombproof. Capacity: 4.5 oz / 133 ml

Height: 7.93 cm Top Diameter: 7.62 cm Bottom Diameter: 5.39 cm Maximum Diameter: 7.62 cm









#### MHW-3BOMBER

#### 58.35MM FLASH CONSTANT PRESSURE TAMPER 2.0

Flash Constant Pressure Tamper 30lb 1.0 & 2.0 The 2.0 has been optimized for internal structure without changing the 30lb poundage, making it easier to remove and install. A 15lb spring is presented to meet different users' needs. The MHW-3BOMBER espresso tamper uses an original three-spring design, which not only maintains a constant pressure of 30lbs, but also provides sound feedback.

There's a solid "click" when you hit 30lbs. So you will not have the puzzle of using other calibrated coffee tamper: "Do I exert 30lbs of pressure? And when should I stop tamping powder?"



## notNeutral<sup>®</sup>









ROSE ID: 02300202



OCEAN BLUE ID: VEROBLU90



SMOKE ID: 02300201



AMBER ID: 02300203



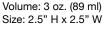
EMERAL ID: VEROGRN90

#### **NOTNEUTRAL**

#### VERO ESPRESSO GLASSES - 30Z

The VERO line to include espresso and cappuccino glasses.
The unique shapes and crisp faceted angles offer a modern look, combined with technical improvements that elevate the coffee drinking experience.

Made in the USA
Glass
Set of 2pcs
Dishwasher- and microwave-safe





CLEAR ID: 02300300



ROSE ID: 02300302



OCEAN BLUE ID: VEROBLU125



SMOKE ID: 02300301



AMBER ID: 02300303



EMERALD ID: VEROGRN125

#### **NOTNEUTRAL**

#### VERO CORTADO GLASSES - 4.250Z

Designed to be the ideal vessel for a cortado. Usually served in a traditional rocks glass, a cortado is slightly larger in volume than a macchiato, and smaller than a cappuccino.

Made in the USA Glass

Set of 2pcs
Dishwasher- and microwave-safe
Volume: 4.25 oz. (125 ml)
Size: 3" H x 3" W



## **nucle**us





#### **NUCLEUS**

#### **PARAGON**

#### **ID: NUCLEUS PARAGON**

Dimensions (mm): 165W x 120L x 260H Material: Lightweight Aluminum alloy Waterproof: Yes



#### **NUCLEUS**

#### **PARAGON CHILLING ROCK, PACK OF 5**

#### ID: NP ICE ROCKS 5PACK

Size: 40mm / 1.5 inch diameter. Material: Titanium coated, 304 grade stainless steel outer with a gel liquid filled core.

· Available in boxes of 5 Chilling Rocks.



#### **NUCLEUS**

#### **COFFEE DISTRIBUTOR**

#### **ID: NPE-CHILLING ROCKS 6-PACK**

Dimensions (mm): Espresso Mount -34W x 120L

Chilling Rock: (Diameter) 30mm



#### **NUCLEUS**

#### **PARAGON ESPRESSO**

#### **ID: PARAGON ESPRESSO**

Take your espresso quality to the next level with latest innovation Paragon Espresso comes as a set of two mounts and four rocks.



#### **NUCLEUS**

#### **COMPASS**

#### ID: NCDCT

Dimensions (mm): 100mm (W) x 120mm (L) x 180MM (H) Material: Aluminium alloy and ABS Approximate Weight: 180g Battery: USB micro-b rechargeable



#### **NUCLEUS**

#### **STEM**

#### ID: M553969

Height: Adjustable between 950mm and 135mm Weight: Approx 515g (+-10g) Cup platform size: 182x 150mm Colour: Matte black Waterproof: Yes



#### **NUCLEUS**

#### **PULSE DISTRIBUTOR**

#### ID: NCD-PULSE

Dimensions: Blades - 58.5mm diameter (fits ims/vst baskets) Powder Coated Aluminium Main unit

In-built Lithium Ion Battery **DLC-coated Aluminium blades ABS Charging Base** 



ID: NCD-DLC PINK



BLACK ID: NCD-DLC BLACK ID: NCD-DLC SILVER



SILVER



TITANIUM ID: NCD-DLC TITANIUM

#### **NUCLEUS**

#### DISTRIBUTOR DLC

Diameter: 58.5mm (Fits IMS or VST baskets)

Material: Stainless Steel (centre part); Anodized aluminium (Adjuster and

Locker)

Package Size: 90mmW x 90mmL x 58mmH



### ORIGAMI





BLACK ID: 78021217



MATTE GREEN ID: 78021255



MATTE BEIGE ID: 78021224



MATTE GRAY ID: 78021231



MATTE PINK ID: 78021248



CLEAR ID: 78021200

#### **ORIGAMI**

#### **DRIPPER AIR S**

Size: Φ120×H70 mm/Bottom hole Φ25 mm Material ΔS resin / Maximum temperature differential 100°C / dishwasher safe Made in Japan

The shape is the same as porcelain Origami dripper and it is light, hard to break and easy to carry. Additionally, the plastic dripper makes it easy to maintain the temperature while brewing. It is a good entry model.



NAVY BLUE ID: 99300667-WH



PINK ID: 99300167-WH



PURPLE ID: 99300967-WH



RED ID: 99300267-WH



YELLOW ID: 99300467-WH



TURQUOISE ID: 99300567-WH



ORANGE ID: 99300367-WH



GREEN ID: 99301067-WH



BEIGE ID: 99311167-WH



BLACK ID: 99300867-WH



WHITE ID: 99300067-WH



MATTE PINK ID: 99311367-WH

#### **ORIGAMI**

## DRIPPER M WITH PLASTIC HOLDER

Dripper Specifications:
 Material: Ceramic (Mino-yaki)
 Size: Φ138×H87 (drip hole: Φ25)
Suitable for use in microwave/oven/dishwasher
Use Kalita Wave filter (185)/ Hario V60 filter (02) or
 other cone-shaped filter

Plastic Holder Specifications:
 Material: Plastic
Prevent heat loss by ensuring that heat is not transferred from the dripper to the holder during the brewing process.



### ORIGAMI





#### ORIGAMI AROMA FLAVOR CUP BLACK & WHITE

BLACK ID: 78761946 WHITE ID: 78761939

Volume: 210 ml Made in Japan Material: Porcelain



# ORIGAMI BARREL FLAVOR CUP BLACK & WHITE

BLACK ID: 78761908 WHITE ID: 78761915

Volume: 200 ml Made in Japan Material: Porcelain



# ORIGAMI PINOT FLAVOR CUP BLACK AND WHITE

BLACK ID: 78761922 WHITE ID: 78761953

Volume: 200 ml Made in Japan Material: Porcelain



## ORIGAMI PINOT FLAVOR CUPS

BLACK & WHITE ID: 78004371 BROWN & WHITE ID: 78004364 GREEN & WHITE ID: 78004388

> Volume: 200 ml Made in Japan Material: Porcelain



#### **ORIGAMI**

#### SENSORY FLAVOR CUPS

BLACK ID: 78761908 WHITE ID: 78761915

Volume: 360 ml Made in Japan Material: Porcelain Microwave and dishwasher safe.



#### **ORIGAMI**

#### CUPPING BOWL, SET OF 6

ID: 78021880

Volume: 220ml
Made in Japan
Material: Porcelain
Made with advanced production
techniques for maximum
consistency, providing even and
accurate testing.
Stackable with space to store
beans or grounds.



#### ORIGAMI BARREL AROMA MUG

ID: 99300051

Volume: 320 mL Made in Japan Material: Porcelain Microwave and dishwasher safe.









#### **PALLO**

#### COFFEETOOL GROUPHEAD BRUSH BLACK

#### ID: CTBLK

Product Dimensions: 1 x 9 x 2 inches
Water deflector fins
Long lasting bristles and Steam
Wand vent hole cleaner
Detergent dosing spoon
3-pack replacement bristles (sold separately)



#### **PALLO**

#### COFFEETOOL REPLACEMENT BRISTLE HEADS

#### ID: CT3RB

Replacement bristle heads for the Pallo Coffeetool group head brush. 3 pack Long lasting bristles for cleaning group head Steel poker for unclogging steam wand vent holes



#### **PALLO**

#### GRIND MINDER CLEANER BRUSH

#### ID: GM

The Pallo Grindminder lets you brush the grinds from the grinder, flip it around, and sweep off the counter. Generous reach to get into stuff, and a low-profile design to get under stuff.



#### **PALLO**

#### **CAFFEINE WRENCH**

#### ID: CW

Basket Popper
Steam Wand Tip Wrenches
Bottle Opener
Light Duty Screwdriver
Milk Residue Scraper
Soft Gasket Probe
Group Bolt Wrench
Thermometer Calibrator



#### **PALLO**

#### STEAM WANDA

## ID: SWSGN 6mm Diameter Steam Wand Brush

Head
The Pallo Steamy Wanda has special heat resistant bristles, which last longer. An ergonomic T-shaped handle makes push and pull easy work. An unique rounded tip prevents gouging and scratching.



#### **PALLO**

#### ROLLSTER

#### ID: ROLL

For roaster cooling trays.
Keep vent holes unclogged.
Multi-directional bristles, and
rubber poker for heavy blockages.
Steel frame, rubber handle.

## peak water ......



#### **PEAK WATER**

#### STARTER PACK

Fully-adjustable Filter Settings
Premium Dual-Ion Resin
Carbon Matt Filtration (to remove
unwanted organic compounds and
chlorine)
Recyclable And Regenerable
Filters
Bpa-Free Plastic
Fridge Friendly Design
Designed and made in the UK
Filters 1.2 litres (2.4 litre capacity)
L 300mm x W 110 x D 225 (140 at
base)



ORIGIANAL GREY ID: PWJ001

TRANSPARENT CHARCOAL ID: PWJ003



ENDURANCE REPLACEMENT FILTERS ID: PWF002



PRECISION
REPLACEMENT FILTERS
ID: PWF001

#### **PEAK WATER**

#### FILTER PACK

Peak Water Filters are fullyrecyclable and feature a premium dual-ion resin, coupled with carbon filtration, designed to tackle a variety of tap waters around the world.









350ML 600ML 1000ML 1500ML

## PROFESSIONAL MILK PITCHERS

350ML ID: PR1803088 600ML ID: PR1803089 1000ML ID: PR1803090 1500ML ID: PR1803091

Both ounce and millimeters are etched into the interior of both sides to reduce guess work while pouring milk.



400ML 600ML

#### **PRECISE**

## SHARP SPOUT MILK PITCHER

400ML ID: PR1705001 600ML ID: PR1705002

Professional latte art spout Convenient handle Stainless Steel(0.7mm)



#### **PRECISE**

#### 58MM DISTRIBUTOR 304 STAINLESS STEEL

#### ID: PRDB002-58MM

Material: Aluminum Handle & 304 Stainless Steel Base Size: 58MM Weight: 0.55kg



#### **PRECISE**

## BEECH WOODEN HANDLE TAMPER

#### ID: PR000131

Material :Beech Wood and Stainless Steel Height incl. base: 89mm Product Weight: 400g with 58mm base



#### **PRECISE**

#### BLACK METAL HANDLE TAMPER

#### ID: PR02000460

Base: 304 Stainless Steel Height incl. base: 89mm Product Weight: 400g with 58.4mm base



#### **PRECISE**

## PRESS TAMPER - 58MM

#### ID: BG1903026

Materials: Stainless steel 304 Size: For 58mm Basket Dimension(DxWxH mm): 68 x 68 x 54 mm



#### **PRECISE**

#### **TAMPER SEAT BLACK**

#### ID: BG08000811-A

Silicone tamper seat Protects counters and tampers Keeps tamper clean and dry Fits upto 58.5mm base tamper



#### **PRECISE**

#### **MILK COOLER 4 LTR**

#### ID: PR000131

Designed to operate seamlessly on 220-240V/50-60Hz power supply. Powered by R600a refrigerant, this sleek black box is the epitome of precision cooling, maintaining a temperature range of 0~4°C for your milk.



#### **PRECISE**

### CUP WARMER

#### ID: PRECISE-CW

Net Weight: 10.3kg Body Size: 310\*370\*370mm Related Voltage: 220V/50HZ Gross weight: 13.3kg Output power: 100W









## KNOCK BOX CHUTE WITH BOTTOM OPEN

#### ID: BGKC01909006

Material: 304 grade stainless steel
Dimensions:
Body Frame size(WxHxD cm):
13.7×15.7×15.1
Rubber Frame(WxHxD cm):
16.6×1.4×1.5



#### **PRECISE**

#### KNOCK BOX CHUTE -CLOSED BOTTOM

#### ID: BG1909006

Commercial knock chute with neat and stylish & perfect for cafés, restaurants and office applications. Material: 304 grade stainless steel



#### **PRECISE**

#### BREWING KIT TRAVEL BAG

#### ID: BGKC1909006

Made from heavy duty 304 grade stainless steel, this knock chute has a small foot print, making it an easy fit into just about any position in a counter top.



#### **PRECISE**

#### FLOOR STANDING KNOCK TUBE

#### ID: PRECISE KB

Width of Collar: 225mm Width of Base: 220mm Width of Tube: 160mm Height: 90mm



#### **PRECISE**

## DRAWER KNOCK BOX - LARGE

#### ID: GB1 B

Length: 36 cm Width: 20.7 cm Height: 8.5 cm



#### **PRECISE**

## BOTTOMLESS PORTAFILTER

#### ID: DELONGHI-SMEG

Great for observing the details of making a shot of espresso. It will provide you with immediate feedback and can see if channeling occurs right away.



#### **PRECISE**

## CORNER TAMPING MAT SINGLE

ID: PR08000662

Material: Silicon Rubber



#### **PRECISE**

#### CORNER TAMPING MAT DUAL

ID: PR1707003

Material: Silicon Rubber




#### **PRECISE**

#### **BLIND FILTER**

#### ID: 521902

Use a blind filter in your portafilter when cleaning your espresso machine. Use in conjunction with a cleaning product.









#### **CUP HOLDER**

#### ID: BG BH

Power: AC 220V, 400W Dimensions: 22(I) X 20(w) X 15.7(h) (cm) Weight: 2.02 Kg



#### **PRECISE**

#### **BAR ORGANISER**

#### ID: 851017

This bar organiser is designed with a variety of compartments that keep tables clean and efficient throughout service.



#### **PRECISE**

#### BREWING KIT TRAVEL BAG

#### ID: BG-TVB

The Brewing Kit Travel Bag has been specifically designed for those of you that like to take your coffee kit to go.



#### **PRECISE**

#### BAR MAT LARGE – 45X30CM

#### ID: BG-BM-L

This large, heavy-duty rubber bar mat is the perfect work surface for any bar.



#### **PRECISE**

#### RUBBER BAR MAT ME-DIUM – 30X15CM

#### ID: BG-BM-M

Eco-friendly soft PVC material Anti-slip back 100% food grade, SGS testing



#### **PRECISE**

#### RUBBER BAR MAT SMALL – 60X8CM

#### ID: BGKC1909006

Flexible rubber bar mat for cleaner bar surfaces Excellent drainage – spillage is contained within the mat Raised fingertip surface helps to stop glassware slipping



#### **PRECISE**

#### GOOSENECK KETTLE WITH LID, 600ML

#### ID: BG08001052

Material: Black Teflon Coated Size: 600ml Base Dimension: 90mm Non-Induction



#### **PRECISE**

#### STAINLESS STEEL COFFEE KETTLE WITH

#### ID: BG02000928

Material: stainless Size: bottom diameter 85mm Weight: 460g



#### **PRECISE**

#### MAX SCALE 3 KG -0.1 ACCURACY

#### ID: D15001123

Material: ABS + Stainless steel weighing pan Capacity: 0.5g - 3000g Readability: 0.1g Units: g/oz/lb/ml, or g/ml











2 INCH 3 INCH

#### **FLAT BRUSH WITH NATURAL BRISTLES & WOODEN HANDLE**

#### 2 INCH ID: BG2009013-2" 3INCH ID: BG2009013-3"

It is important for an efficient cafe of coffee houses to have a quick and easy clean up solution like these brushes for rapid coffee ground clean up in the work area during a rush.



**PRECISE** 

#### DISTRIBUTOR NEEDLE. **BROWN**

#### ID: BG DISTRIBUTOR NEEDLE, BROWN

Coffee distribution needle



530ML 750ML

#### **PRECISE COCKTAIL SHAKER**

#### 530ML ID: BG13000934

Great for observing the details of making a shot of espresso. It will provide you with immediate feedback and can see if channeling occurs right away.



#### **PRECISE**

#### **GRINDMINDER BRUSH**

#### ID: BG2006015-GM

One part Grinder Brush and one part Counter Brush all in one convenient tool. Sweep down the grinder, flip it around and sweep off the counter.



#### **PRECISE**

#### **GROUPHEAD CLEANING BRUSH**

#### ID: BG2104001

Zig Zag handle designed for safer use

Fingers remain out of harms way Made with white bristles to gauge regular cleaning



#### **PRECISE**

#### **DOSE SHAKER FOR 58MM PORTAFILTER**

#### ID: BG002029

Material: Aluminum Color: Black Height: 76mm/2.99inch



#### **PRECISE**

#### COFFEE SCOOP STAINLESS STEEL

#### ID: BG1809005

Stainless steel Mirror finish Long handles For coffee or loose tea 30ml



#### **PRECISE**

#### **BOSTON SHAKER**

#### ID: BG2109007

With the Boston shaker, you can make excellent cocktails in your own home bar! The cocktail shaker is made up of two parts: one made of steel and the other of glass.



#### **PRECISE**

#### **CUPPING BOWL 6 SET**

#### ID: BG1806003-CUB

Brown on the inside and white on the outside. 150ml & 200ml visual measuring lines on inside of cups. Brown on the inside for 'blind' cupping of coffee.









**PRECISE** 

#### **BEAM HEATER**

#### ID: BGBHCN

Power: AC 220V, 400W Dimensions: 22(I) X 20(w) X 15.7(h) (cm) Weight: 2.02 Kg



#### **PRECISE**

## WOODEN FILTER PAPER STAND WITH

ID: BG2003010

Material: Wood and Plastic Dimension(LxHxDcm): 8.5X16.8X15.7 Weight: 570g



#### **PRECISE**

## WOODEN STAND FOR FILTER PAPER, OPEN

ID: BG2003011

Material: Wood Dimension(LxHxDcm): 17.5X10.8X8 Weight: 185g



#### PRECISE

#### **BAR SPOON**

ID: 192035

A true cocktail requires more skill than just pouring a spirit in a glass and topping with coke, which is where the Twisted Mixing Spoon comes in.



#### **PRECISE**

#### **FIFO BOTTLE**

ID: 1070639

By taking advantage of gravity, these first in, first out (FIFO) bottles help minimize sauce waste.



#### **PRECISE**

#### GAS RING REDUCER, 13CM

ID: BG2004856

Material: Iron Color: Black Diameter: 13cm



#### **PRECISE**

#### **MATCHA WHISK SET**

#### ID: PR2403004

Matcha whisk Set includes ceramic bowl Ceramic whisk holder Bamboo whisk and bamboo tea scoop.



#### **PRECISE**

## MICROFIBER CLOTH SET

ID: PRCS-4PK

These microfiber cloths are machine washable with warm water and detergent and can be air or tumble dried on low. No bleach.



#### **PRECISE**

#### **MUDDLER**

ID: LS-P035

Made of Polycarbonate
Netted head
Used for cocktails like mojitos, mint
juleps and many more
Essential home bar supplies for
any cocktail enthusiast













BLACK HANDLE

CHECKERBOARD HANDLE

#### **PULLMAN**

#### HANDLE WITH BIG STEP BASE, MK II 440C

Mark II is a fancy way of saying "version 2" and we like to be different... Also, the boss man kind of liked it. 440C however, is more deliberate. This is a 440 grade stainless steel, and has the highest carbon content for a 400 stainless steel series.

It is then heat-treated to reach 43-45 HRC. (let's just say it's freaking hard!)







CHECKERBOARD HANDLE

#### **PULLMAN**

#### HANDLE WITH 58MM **BASE**

Stainless steel bases are precisionmachined with True Tamp rings for a consistent and level tamp An ergonomic synthetic rubber compression zone for maximum comfort; also minimises high-volume fatigue



**PULLMAN** 

#### **PORTAFILTER HANDLE** WITH ROCKET **BOTTOMLESS GROUP HEAD / E61**

Add to your Premium Pullman collection with a stunning Portafilter handle. Match your decor or your Pullman Tamper and be the envy of the Barista community with a stunning set.



#### **PULLMAN**

#### PORTAFILTER HANDLE WITH LA MARZOCCO **BOTTOMLESS GROUP HEAD**

As perfectly designed and balanced as your tamper, your espresso machine will thank you for the extra glam. The Pullman Portafilter handle will fit all unscrewable portafilters. Available with 10mm or 12mm adapter so it can be screwed into your own portafilter group head.



#### **PULLMAN**

#### 53MM BOTTOMLESS **BLACK HANDLE PORTAFILTER**

Suited for Breville / SAGE BES810/840/860/870/878/880 Express/ BES500/Bambino/Barista Pro/Infuser









#### **REKROW**

#### **MICRO BURNER**

#### ID: SWSGN

Refillable "Metal" fuel tank. Adjustable flame. Heavy base design. Easy refilling in any time. Good for continuous working. Electronic instant ignition system. Refillable 20 grams butane fuel tank. With built-in safety pressure release valve. Approx. 30~60 minutes use on

each filling depending on the flame setting. With CE mark, certified by EU lab.

Application: Cooking Making coffee Camping Boiling water Keeping warm

#### **REKROW**

#### **SMART STOVE**

ID: SWSGN Refillable "Metal" fuel tank.

Adjustable flame. Heavy base design. Easy refilling in any time. Good for continuous working. Electronic instant ignition system. Refillable 100 grams butane fuel tank With built-in safety pressure release valve Approx.90~230 minutes use on each filling depending on the flame

With CE mark, certified by EU lab.

Application: Cooking Camping Boiling Warming

setting.











#### RHINO COFFEE GEAR PROFESSIONAL MILK PITCHER 120Z, 200Z & 320Z

120Z ID: RHMJ120Z 200Z ID: RHMJ200Z 320Z ID: RHMJ320Z

The Rhino Coffee Gear
Professional Milk Pitcher speaks to
professionals in the coffee industry:
 people who have a need for a
 quality product with less waste.
 Measurements etched right into
 the interior of both sides of the
pitcher. The scale is etched in both
ounces and millilitres to reduce the
 guess work when pouring milk.



#### RHINO COFFEE GEAR

CLASSIC MILK PITCHER 120Z, 200Z & 320Z

> 120Z ID: RHCL120Z 200Z ID: RHCL200Z 320Z ID: RHCL320Z

Professionally designed pouring spout for great latte art and smooth pouring
Lighter weight design for ease of handling
Eergonomically designed handle for the baristas comfort



#### RHINO COFFEE GEAR STEALTH MILK PITCHER BLACK 120Z, 200Z & 320Z

12oz ID: RHTEF12OZ 20oz ID: RHTEF2OOZ 32oz ID: RHTEF32OZ

Rhino Coffee Gear Stealth Milk Pitchers stand apart from other models. Developed by people who understand the needs of the specialty coffee industry, Rhino pitchers have been designed with great features



LAVENDER ID: RHCL450ML-LAV



PINK ID: RHCL450ML-PM



TEAL BLUE ID: RHCL450ML-T



VIVID PLUM ID: RHCL450ML-V

#### RHINO COFFEE GEAR

CLASSIC COLORED MILK PITCHER 450ML/150Z

Material: Stainless Steel Thickness: 0.7mm Capacity: 450ml / 15oz









RHINO COFFEE GEAR PITCHER RINSER 300MM - SPINJET

ID: RHPR300-S

Dimensions (approx): 231mm width x 354mm length (9.09 x 13.94 in) Drain Hose: 25mm/1mm size

RHINO

**COFFEE GEAR** 

**PITCHER RINSER** 

**SUITS** 

Material:

Powder-coated stainless steel

Colour: Black

Dimensions(mm):

600L x 240W x 45H



RHINO COFFEE GEAR COFFEE GEAR PITCHER RINSER 600MM -SPINJET

ID: RHPR600-S

Dimensions (approx): 238mm (W) x 600mm (L) 85mm (D) Materials: Stainless Steel Drain Hose: 25mm/1mm size



RHINO
COFFEE GEAR
600MM RINSER WITH
BLENDER ATTACHMENT
& SPINJET ASSEMBLY

ID: RHPR600-2BL

This rinser kit features the standard Rhino 600mm Vessel Rinser (which includes the 3-piece drain tray and 2 spray mechanism positions) with an additional Blender







300ML ID: RHRISER300-BK



RHINO COFFEE GEAR

#### DUAL SPOUT SHOT GLASS WITH HANDLE

ID: RHSGDS

Material: Borosil Glass Width (mm): 72 Height (mm): 60 Capacity (L): 0.08



#### RHINO COFFEE GEAR

#### ANALOG THERMOMETER

ID: RWTHERMS

Rhino Coffee Gear Analog Thermometer - 5" (13cm) Effective temperature range is 0 to 220F or -18 to 104C Height of thermometer is 5" (13cm)



#### RHINO COFFEE GEAR

## DIGITAL THERMOMETER

ID: RWTHERDS

Temperature range of -58 to 482 F (-50 to 250C) Audible alarm sounds when set temp is reached Stainless steel tip; adjustable height



#### RHINO COFFEE GEAR

**DOSING CUP - SHORT** 

ID: RHDOSECUP-S

Material: Stainless Steel
Max. Capacity: 50g/1.78oz approx.



#### RHINO COFFEE GEAR

**BEAN SCOOP** 

ID: RHBNSCP

Color: Black Material: Plastic Capacity: 1kg/2.2lb Funnel Width: 5.8 cm/2.3" Handle/Funnel Length: 10cm/3.9"











**RHINO COFFEE GEAR** 

#### THUMPA STANDING **KNOCK TUBE**

ID: THUMPA860

Width of Collar: 230mm Width of Base: 220mm Height: 850mm



**RHINO COFFEE GEAR** 

#### **SQUARE KNOCK CHUTE**

ID: RWKC

Dimensions: Approx 140mm x 150mm x 110mm



**RHINO COFFEE GEAR** 

#### **WASTE TUBE BLACK**

ID: RHWTBK

Height: 150mm Diameter: 135mm Easy to remove and hard-wearing rubber bar



#### **RHINO COFFEE GEAR**

#### **3KG BREWING SCALE**

ID: RCGBREW3KG

Capacity: 3000g / 105oz Accuracy: 0.1g Modes: G/OZ/LB-OZ/ML Platform Dimensions: 126mm (4.96') x 126mm (4.96")



#### **RHINO COFFEE GEAR**

#### **CORNER TAMPING RUBBER MAT**

ID: RWCTM

Mat Dimensions: 145mm x 208mm Drop: 47mm Material: Rubber, Silicone



#### **RHINO COFFEE GEAR**

#### **CUPPING SPOONS**

ID: RWSPN-01

High quality 304 food grade stainless steel cupping spoon



#### **RHINO COFFEE GEAR**

#### ACCUTEMP STICK-**ON THERMOMETER**

ID: RWSOTHERM

1 x Coffee Cloth (BROWN) 2 x Steam Wand Cloths (BLUE) 1 x Multipurpose Cleaning Cloth (BLACK)



#### **RHINO COFFEE GEAR**

#### **SCREEN DRIVER**

ID: RHSD-1

Quick and consistent engagement system that guarantees fast and easy removal of your shower screens



#### **RHINO COFFEE GEAR**

#### **CUPPING** SPITTOON 700ML

ID: RHSPTN-RH

Capacity: 700ml Material: Plastic Dimensions(cm): 12.2 x 16









### SCA

GREEN ARABICA
COFFEE CLASSIFICATION
SYSTEM POSTER

ID: POSTER-R702204

Poster Size: 458 x 610 mm



#### **SCA**

THE CUPPING ATTRIBUTES POSTER

ID: POSTER-R702512

Poster Size: 458 x 610 mm



#### SCA

THE COFFEE TASTER'S FLAVOR WHEEL ENGLISH

ID: PSCAACTFWN

Poster Size: 458 x 610 mm



#### **SCA**

FLAVOR PERCEPTION IN COFFEE - GREEN VEG POSTER

ID: R701401

Poster Size: 458 x 610 mm



#### **SCA**

FLAVOR PERCEPTION IN COFFEE – SWEET FLORAL POSTER

ID: R701402

Poster Size: 458 x 610 mm



#### **SCA**

FLAVOR PERCEPTION IN COFFEE – NUTTY COCOA SPICES POSTER

ID: R701403

Poster Size: 458 x 610 mm



#### **SCA**

FLAVOR PERCEPTION IN COFFEE – ROASTED

ID: R701404

Poster Size: 458 x 610 mm



#### **SCA**

FLAVOR PERCEPTION IN COFFEE – SOUR FERMENTED

ID: R701405

Poster Size: 458 x 610 mm



#### **SCA**

FLAVOR PERCEPTION IN COFFEE – FRUITY POSTER

ID: R701406

Poster Size: 458 x 610 mm









# SCA FLAVOR PERCEPTION IN COFFEE – OTHER FRUIT POSTER

ID: R701407 Poster Size: 458 x 610 mm



# SCA FLAVOR PERCEPTION IN COFFEE – OTHER POSTER

**ID: R701408** Poster Size: 458 x 610 mm



# SCA COFFEE BIOLOGY FIELD GUIDE HANDBOOK, EDITION 2

Essential tool to better understanding the language of biology as it pertains to the science behind great coffee.



#### **SCA**

#### COFFEE FRESHNESS HANDBOOK

The aim of this handbook is to provide a practical resource for the specialty coffee community while contributing to the body of scientific evidence on coffee freshness of roasted coffee.



#### **SCA**

#### WASHED ARABICA GREEN COFFEE DEFECT GUIDE HANDBOOK

Defect descriptions written and revised by: Standards Committee, Specialty Coffee Association Research Center



#### **SCA**

#### WATER QUALITY HANDBOOK, 2018

Featuring the water chart and practical guide sets out to establish a solid scientific framework for a unified and transparent consensus on how we measure, aim and treat water for coffee.



#### SCA

#### **BEAN TRAY**

The Oval Coffee Bean Tray Blue is used for holding roasted coffee bean samples in cupping sessions.



## SCA CUPPING SPOON

Food grade stainless steel cupping spoon.



#### ......SIBARISI



#### **SIBARIST**

#### FAST SPECIALTY COFFEE FILTER, CONE MEDIUM

25 PCS ID: PACK25U 100 PCS ID: PACK100U

SUITABLE FOR The filter adapts to conical commercial V60's with open bottom.

SIZE: Medium filter holders (02).

MATERIALS FAST ter technology.

Specialty Coffee Filter technology. 100% organic. Manufactured in Barcelona.

#### **PACKAGING**

The sealed packaging guarantees optimal conservation of the filters and prevents contamination from external dust and odours. Protect your cup!









#### **SIBARIST**

#### FAST SPECIALTY COFFEE FILTER, CONE XL


ID: CONE XL - PACK 25U

SUITABLE FOR: The filter adapts to large conical drippers and coffee makers (like Classic Chemex and V60 03).

MATERIALS FAST: Specialty Coffee Filter paper technology. 100% organic. Manufactured in Barcelona.

PACKAGING: 25 units Packs
The sealed packaging is made with
organic materials and guarantees
optimal conservation of the filters
and prevents contamination from
external dust and odours.
Protect your cup and the planet!

FILTER SIZE: XL(03)







#### SOY

#### COPPER TURKISH COFFEE POT, SILVER LINING INSIDE

Handle: Right
Material: 1.5mm thick copper allows
ideal heat conductivity.
Shape: The smaller rim diameter
with a wider bottom allows for firm
foam development without the need
to overheat the slurry.
Spout Shape: Prevents loss of foam
during pouring.

Handle: The bronze handle is the proper length and angle for ergonomic pouring as well as the attachment to the pot helps to prevent the handle from overheating.





#### SOY

#### COPPER TURKISH COFFEE POT, TIN LINING INSIDE

Handle: Right

For anyone really wanting to enjoy Turkish Coffee, a Soy Cezve is the must. This Cezve, like all our copper range, is entirely handmade from 1.5mm copper and plated professionally with thick coating of tin that is good for a lifetime, even on professional use.

This Professional Cezve is used on a daily basis at work by many professional Baristas, including Vadim Granovskiy (Ukraine), Zoltán Kis (Hungary, Cezve / İbrik World Champion 2012) and of course Turgay Yıldızlı (Turkey, Cezve / İbrik World Champion 2013). As there references will gladly tell you, they are truly the best in the World and remain unmatched to this day for the purest Coffee experience.









PRO 2

STC

PRO 1

## COPPER POT, CEZVE WITH TIN PLATED

The new STC | Pro ® pots are designed with an original shape and specific sizing. This unique patent pending construction creates ideal natural turbulence without increasing brew agitation leading to a more even extraction. Manufactured from hand hammered 1.5mm thick copper ensure a durable product with ideal heat control during brewing. The ergonomic handle allows for ease of pouring and balance.



#### STC

#### **STAND MINI**

STC I Stand MINI is a portable stainless steel stand specially designed for use with Rekrow Micro Burner RK4203. This stand and burner combo is a great solution for heating kettles, pots and making Turkish coffee, cezve/ibrik. Use it indoors or out, while relaxing at home, traveling or camping.



#### STC

#### STAND SINGLE

#### **ID: STC SINGLE**

Brushed stainless steel Specially designed top for efficient heat distribution

Ideal distance between flame and Turkish coffee pot for precise heat control

For use with micro butane burners\* Micro Butane burner is not included Weight: 350g

Dimension (cm): 11Wx15Dx9.7H



STC

#### STAND X-SINGLE

ID: STC X-SINGLE

Brushed stainless steel
Specially designed top for efficient
heat distribution
Ideal distance between flame

&Turkish coffee pot and kettle for precise heat control

For use with micro butane burners Micro butane burner is not included Compatible with STC I Pro, SOY C1G, SOY C2G, SOY C3G copper pots

Dimension(cm): 15.24 X 15.24 X 12.7



#### STC

#### **STAND X-DUAL**

ID: STC X-DOUBLE

STC I Stand X – double has two removable baskets. The baskets function as a resting place for a Turkish coffee pot, cezve/ibrik or it can be turned upside down and used as a micro burner stand when heating water in a kettle. This stand functions as a pour over stand, the top opening measures 3 1/4 inches accommodating most coffee drip brewers.



#### STC

#### STAND X-TRIPLE

ID: STC X-TRIPLE

It can function as a kettle heating stand, pour over stand and a Turkish coffee brewing stand. It is compatible with most kettles, most popular drip brewers as well as STC I Pro, SOY and most Turkish coffee pots. Made from high quality stainless steel, it is extremely durable and can be used indoors or outdoors. It's compatibility with popular brewing equipment and ability to function as a pour over stand or a Turkish coffee brewing stand make this a truly unique product.









#### **SUBMINIMAL**

#### NANOFOAMER PRO GEN 2

#### ID: NFPRO-01-BL-UK

Dimensions: 12 x 12 x 20cm Voltage: 220V Weight: 800g Power: 400W Capacity: 100-220ml Hz: 50-60Hz Water Resistance: IPX-5 Cord Length: 70cm



#### **SUBMINIMAL**

#### UPSHOT-ESPRESSO SHOT MIRROR

#### ID: UP-01-BL

Use the Upshot espresso shot mirror with a bottomless portafilter to gain insights into your extraction, check for channeling, and whether your grind size is right.



## SUBMINIMAL FLICK WDT TOOL

#### ID: FK-01-BL

The Flick espresso distribution tool (WDT) is intuitive, fun to use, and safe, thanks to its retractable needles. One-click pops the needles out when you need them, and a flick of the wrist sends them right back in. Puck prep has never been so much fun.



#### SUBMINIMAL CONTACTLESS THERMOMETER

#### ID: CT-01-BL

This tiny contactless digital thermometer is the perfect companion to the Flow Tip Jug. Quickly monitor the temperature of your milk without having to place a probe in the milk means one less thing to clean.









#### THE FORCE TAMPER

#### 58.5MM BROWN

#### ID: FORCETAMP-BROWN

The tamper base and the handle can be adjusted by the user for supreme comfort. If you are looking for consistent results this is the tamper for you!

Made from real wood and food safe stainless steel

Adjustable to your desired pressure

THE FORCE TAMPER
BASE RIPPLE - 58.5MM

Ripple Tamper Base of 58.5mm made of food grade stainless steel.



139

www.brewinggadgets.com









#### **TIMEMORE**

## CRYSTAL EYE DRIPPER

#### 01 SIZE ID: 70TDP001AA108 02 SIZE ID: 70TDP001AA208

Material: PCTG Plastic
Filter Paper: Included, compatible
with V60 Filters
It is made of PCTG resin, BPA-free,
durable and easy to clean. The new
design makes the filter paper closer
fits with the dripper.



#### **TIMEMORE**

#### CRYSTAL EYE TRANSPARENT DRIPPER SET

#### BLACK ID: 70TGB018AA008 CLEAR ID: 70TGB018AA006

Dripper Size: 02 (2-4 Cups)
Server Size: 600ml
Dripper Material: PCTG Plastic
Server Material: Glass
Filter Paper: Included, compatible
with V60-02 Filters



#### **TIMEMORE**

#### **COFFEE SERVER**

#### 360ML ID: 70TSR001AA008 600ML ID: 70TSR001AA108

Glass handle Comes with glass lid Silicon seal to help retain heat Dishwasher safe



#### **TIMEMORE**

#### SCULPTOR 078S ELECTRIC GRINDER

#### ID: 70TGD050AA101

Burrs: Flat burrs 78 mm
Voltage: 220-240V AC 50Hz
Rated power: 400 W
RPM: 800-1400
Color: Black
Net Weight: 6.5kg
Dimension(cm):
26.1L x 11.8 W x 29.4 H



#### **TIMEMORE**

#### NANO GRINDER BLACK

#### ID: TIME-TGD89WD

HRC58 Sharp Stainless Steel burr set Capacity: ~15g Diameter: 45mm 100mm height Includes a grinder brush



#### **TIMEMORE**

#### CHESTNUT C3 MANUAL COFFEE GRINDER

#### ID:70TGD015AA001

C3 manual coffee grinder performs better in quality and mainly upgrades its burr. Made of durable aluminum body with new S2C stainless steel conical burr, its max capacity is around 20g which can satisfy your daily needs, a costeffective choice for coffee lovers.









#### **TIMEMORE**

#### **FISH SMART PRO** RIGHT HANDLE 900ML

#### ID: 70THP070AA001

Diameter of Spout: 7mm Voltage : 220V Power: 1350W, UK Plug Color: Black Height: 171mm, Bottom Width: 128mm, Total width: 266mm



#### **TIMEMORE**

#### **BASIC 2.0 ELECTRONIC ESPRESSO SCALE**

#### BLACK ID: 70TES009AA201 WHITE ID: 70TES009AA202

Multifunction coffee equipped with high precision sensors and liquid Measurement technology, provide you accurate measurements from 0.1g up to 2kg(The initial minimum weight is 0.5G).



#### **TIMEMORE**

#### **SMALL U FRENCH PRESS**

BLACK ID: 70TFP045AA001 WHITE ID: 70TFP045AA002

Capacity: 450ml (15oz) Heat resistant borosilicate glass 0.35mm high density stainless steel filter mesh Polypropylene Insulating Sleeve Food Grade Silicone Easy to clean





#### **TIMEMORE** TITANIUM BURR SET

#### ID: TIME-TIBURR

Compatible with Timemore C1/C2, Slim, and Nano Grinders









#### **TODDY**

#### COLD BREW HOME SYSTEM

#### ID: THM

Supplied with Brewing Container with Handle, Glass Decanter with Lid, Reusable Filters (2), Rubber Stopper (1), Instructions & Recipe Guide

Makes 1.6L/54oz of coffee concentrate Plastic brewer and glass carafe Made in USA



#### TODDY

#### **ESSENTIAL BREWER**

#### ID: C-90200

Clever Grace adopts German SCHOTT Duran high-quality glass with a heat resistance of up to 450°C, and it has also acid and alkali resistance. The bottom is made of Eastman Tritan plastic and is bisphenol A Free (BPA Free).



#### **TODDY**

#### PAPER FILTER BAGS

#### ID: THMPF20

Toddy Cold Brew System Home Model Paper Filters function as an optional secondary filter that helps prevent Toddy Cold Brew Felt Filters from clogging during the cold brew filtration process

Makes cleanups easier after each 'cold press' brewing cycle 100% paper 20 filters per pack



#### **TODDY**

## REPLACEMENT FILTERS

#### ID:THMFF12H

A pack of 2 replacement filters for your Toddy Home Cold Brew System. Made in the USA, and designed to work perfectly with the home Toddy. Each filter is good for up to twelve uses.



#### TODDY

#### SILICONE RUBBER STOPPERS

#### ID: THM12RS

A pack of 2 replacement silicone rubber stoppers for your Toddy Home Cold Brew System. Made in the USA, and designed to work perfectly with the home Toddy.



#### **TODDY**

#### CUPPING KIT TREE FREE FILTER

#### ID: TCKTF50

Plant-based Toddy® tree free filters strain out the bitter acids and fatty oils. Left behind is the smooth, rich flavor that millions have enjoyed since 1964. Each compostable filter is fabricated to precise requirements specific to the Toddy® Cold Brew Cupping Kit.









#### **TODDY**

## COLD BREW COMMERCIAL/HIGH VOLUME SYSTEM

#### ID: CMLTCM

Supplied with 21L Brewing Container with lid, a no-drip tap, one re-usable strainer and 10 one-time use Commercial filters.

Makes 9.5L/320oz of coffee concentrate BPA Free includes 2 pieces of paper filter

des 2 pieces of paper filter and lift stand. Made in USA



#### **TODDY**

## COMMERCIAL MODEL PAPER FILTERS

#### ID: TCMPF50

Compatible with the Toddy® Cold Brew System – Commercial Model | Strain out undesirable bitter acids and fatty oils with Toddy® Commercial Model Paper Filters to produce the smooth, rich flavor millions have enjoyed since 1964.



#### **TODDY**

## COMMERCIAL STRAINER

#### ID: TCMST

A replacement strainer for your Toddy Commercial Cold Brew System. This is good for up to 50 uses, so if you've already used up the strainer that came with your original system, then you must already know just how delicious cold brew coffee from a Toddy is!



#### **TODDY**

#### PRO SERIES 10 AND 20

ID(PRO SERIES 10): TPS-10 ID(PRO SERIES 20): TPS-20

Brewing container
Lid
Filter platform
Valve assembly
Dispensing hose
Toddy® Cleaner
Mixing paddle
10 filters



#### TODDY

## PRO SERIES 10 & 20 FILTERS

PRO 10 FILTER ID: TPS10TF50 PRO 10 FILTER ID: TPS20TF50

Specially designed for the Toddy® Cold Brew System - Pro Series 10. These fabric-like, compostable filters are made from our Tree Free material. (Platform not included.)



#### TODDY

## BREWING CONTAINER LID

#### ID: THML

New silicone lid fits atop the Toddy® Cold Brew System brewing container to keep all that delicious cold brew in pristine condition --away from cat toys, flying darts, and other potential contaminants. Our new lid is made of dishwashersafe, durable gray silicone.









#### **TODDY**

## CAFE SERIES 10 LITER BREWER

#### ID: TCS10L

Unit Weight: 3.92 kilograms What's Included: Stainless steel brewer Lid Filter platform Stainless steel spigot Stirring utensil Filters (5)

#### **TODDY**

#### MB PAPER FILTERS 20 PACK

#### ID: MBPF20

Compatible with the Toddy® Cafe Series 10 liter brewer | Ideal for cold brewing up to 2 pounds of coffee, Toddy® MB Paper Filters have been engineered to trap sediment and fines to give you a fresh, flavorful glass of cold brew. Our compostable filters are strong enough to withstand 8 to 24 hour brew times, allowing complete saturation of your grounds without imparting unwanted filter taste to your cold brew concentrate.





#### **TODDY**

#### **GO BREWER**

#### ID: FILTROPA NO 4

Filtropa offers a complete range of coffee filters, compatible for all popular types of domestic coffee drip machines.

Box of 100 bleached coffee filter papers

Size four filter papers for use in a variety of coffee machines For cone shaped brewers Environment friendly cleansed Disposable









CLEAR ID: TRICOLATE - BLACK PEARL



BLUE ID: TRICOLATE-AO-BLUE



AMBER ID: TRICOLATE-AMBER



CLEAR ID: TRICOLATE-CLR



CLEAR ID: TRICOLATE - UNICORN PINK

## TRICOLATE COFFEE BREWER

Tritan Plastic material
8cm wide
Dishwasher Safe
100 filter papers include
Carry case include
The Tricolate device has a number
of innovative features that separates
it as the most advanced filter coffee
brewer yet.

An engineered shower head has been designed to disperse water evenly across the coffee at not only a consistent height but also at a specific flow rate.



#### TRICOLATE FILTER PAPERS, 100PCS

ID: TRICOLATE-100PAPERS

Filter papers for Tricolate Coffee Brewers.









# LAB COFFEE III REFRACTOMETER

VST LAB Coffee III Refractometer with integrated auto-ranging Coffee & Espresso TDS Scales - Coffee-Espresso: 0.00-20.00% Rubberized silicone armor jacket (Gray)



#### **VST**

## SYRINGE FILTERS FOR ESPRESSO / COFFEE

Used to quickly remove suspended solids from Espresso for accurate, repeatable refractometer measurements.

Pack of 50 Filters and 1 Syringe



25G RIDGELESS



RIDGELESS

22G



20G RIDGELESS



RIDGELESS

18G



15G RIDGELESS



7G RIDGED

**VST** 

## PRECISION FILTER BASKETS RIDGED & RIDGELESS

VST's precision filters deliver consistent extraction performance over a wide range of concentration with reduced sediment









#### **YAMA**

#### 6-8 CUP COLD DRIP MAKER CURVED BROWN WOOD FRAME (320Z)

#### ID: YAMCDM8CBR

Yama Cold Brew Towers look great and are simple to use. Quick drink prep and turnaround.

Quick drink prep and turnaround.

Add atmosphere to your environment.

Cold brewing retains more valuable antioxidants inherent in coffee.

The cold drip method reduces acid to as much as 69% less than brewed coffee.

This tower measures about 30" tall, 10" wide and 9" deep.



#### **YAMA**

#### 25 CUP COLD DRIP MAKER CURVED BROWN WOOD FRAME

#### ID: YAMCDM25CBR

Yama Cold Brew Towers look great and are simple to use.

Quick drink prep and turnaround.

Add atmosphere to your environment.

Cold brewing retains more valuable antioxidants inherent in coffee.

The cold drip method reduces acid to as much as 69% less than brewed coffee.

This tower measures 44.25" tall, and has an 11.75" square base.



#### **YAMA**

#### CDM8 AND CDM25 CERAMIC FILTER FOR COLD BREW TOWERS

#### ID: YAMCDM8CF

Re-useable high quality filter Ceramic filter recommended for use with Yama CDM8,CDM25, and Silverton

Make smooth and delicious coffee with Yama Cold Brewers



#### **YAMA**

#### **CDM8 PAPER FILTERS**

#### ID: YAMCDM8PF

CDM8: 20 filters per package and work for all YAMA 8 Cup Cold Brew Towers



#### **YAMA**

#### CDM25 PAPER FILTERS

#### ID: YAMCDM25PF

CDM25: 20 filters per package and work for all YAMA 25 Cup Cold Brew Towers



Brewing Gadgets General Trading LLC
LIU4 B01, Dubai Silicon Oasis | P.O.Box 125813, Dubai, U.A.E.
Phone: +971 4 232 5554 | Email: info@brewinggadgets.com | www.brewinggadgets.com